









### **TABLE OF CONTENTS**

- 1. Overview
  - List of City of Wilkes-Barre Officials
  - Organizational Chart
- 2. Mayor Brown's Budget Message
- 3. 2022 General Fund Budget
- 4. 2022 Debt Statement
- 5. 2022 Salary Schedules
- 6. 2022 Liquid Fuels Budget
- 7. 2022 Kirby Park Budget



### City of Wilkes-Barre, Pennsylvania

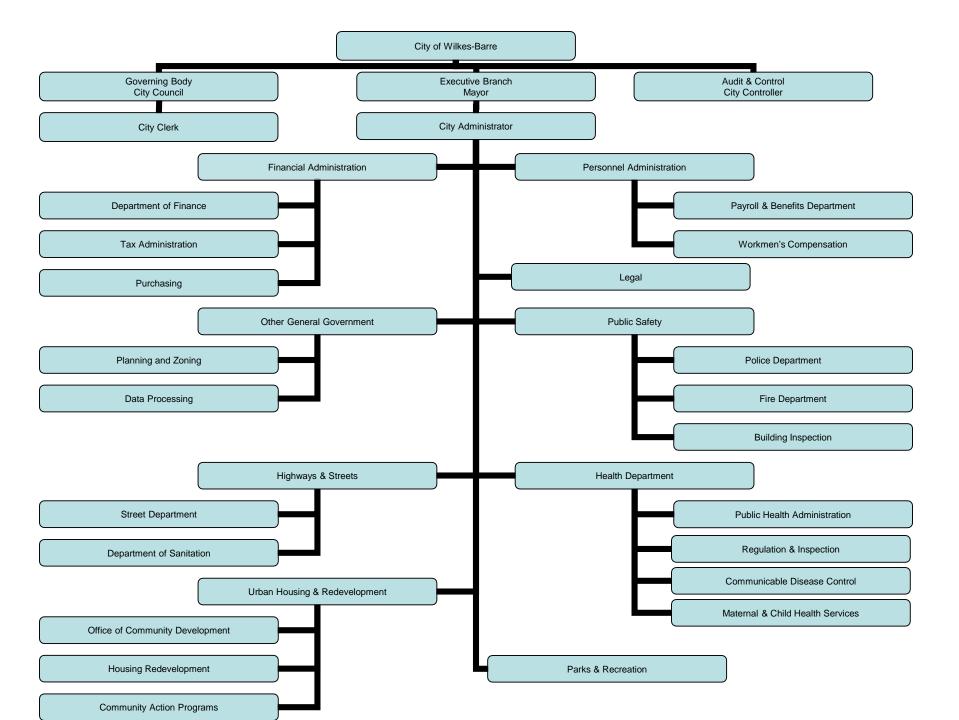
George C. Brown, Mayor

### **Wilkes-Barre City Council**

William Barrett Mike Belusko Tony Brooks John Marconi Beth Gilbert McBride

### **Darren Snyder, City Controller**

Charles McCormick, City Administrator
Butch Frati, Director of Operations
Brett Kittrick, Finance Officer
Nicole Ference, Human Resources Director





After a very difficult and unprecedented 2020, the Brown Administration was very hopeful for a return to normalcy in 2021. Though some aspects of our lives have begun to normalize, the city, its residents, and businesses continue to deal with the extended pressures created by the COVID-19 pandemic. Supply shortages and labor restrictions have further exacerbated the problems with which we continue to deal. However, thanks to much-needed assistance from Senator Bob Casey and Representative Matt Cartwright, and their extensive efforts in passing the American Rescue Plan Act, the city has been able to weather the storm thus far. It's important that this administration continues to strengthen these relationships which have proved truly vital to the resurgence of our great city.

2022 will be another challenging year for the city. As costs continue to rise, it is imperative that we continue to look for ways to both control and curtail our expenses wherever possible while still providing the high-quality services that our residents and businesses deserve. My administration has worked hard to do just that over our last two years in office. We have made it a point to focus on areas such as pensions, healthcare, and various operational costs to help limit the burden that our taxpayers are saddled with. By the end of 2021 we expect to complete a pension debt transaction that will reduce the city's annual MMO, having a direct impact on 2022 as well as future budgets and resulting in millions of dollars in savings. Taking a hard look at our health benefits has allowed us to reduce our 2022 healthcare costs by approximately \$500,000. A change in our life insurance carrier has resulted in \$50,000 in annual savings. Modifying our recycling program from single-stream to a dual-stream collection process will add yet another savings to the tune of approximately \$200,000. These are a few examples of how we have fought to protect our taxpayers, and that sentiment will always be one of high importance to my administration.

Though we have implemented cost saving measures and worked to increase revenues, it's important to note that the federal economic recovery efforts are critical to our journey out of this pandemic. The American Rescue Plan will play a major role for Wilkes-Barre in 2022 and future years. The financial assistance provided under this initiative will give us the short-term flexibility we need to continue moving the city forward while not adding to the financial pressures that our taxpayers already face.

I am proud to announce that this budget will not include a tax increase for 2022. In fact, after much consideration, and taking into account our recently achieved savings, I will be asking City Council to rescind the \$25 increases to both the residential sewer and residential recycling fees from 2021. With their cooperation, each fee would then return to \$50 per unit from the current rate of \$75 per unit.

As always, I greatly appreciate the consideration and strong support of the residents of the City of Wilkes-Barre for my administration and its efforts to move the city through these troubling times and into a brighter future.

## 2022 GENERAL FUND BUDGET

		2021	2022
GL	Budget	Budget	Budget
Number	Item	Amount	Amount

#### GENERAL FUND BUDGET

REVENUES		
TAXES	\$30,439,100.00	\$33,376,050.00
LICENSES & PERMITS	3,891,880.00	3,287,780.00
INTERGOVERNMENTAL	3,437,047.00	2,746,391.00
CHARGES FOR SERVICES	8,943,500.00	6,955,000.00
FINES	601,000.00	601,000.00
INVESTMENT EARNINGS	8,500.00	2,500.00
OTHER SOURCES	1,530,422.00	1,373,464.00
TAN BORROWING & FINANCINGS	3,000,000.00	3,000,000.00
INTERFUND TRANSFERS	1,390,918.00	3,054,369.00
TOTAL REVENUES	53,242,367.00	54,396,554.00
EXPENSES		
LEGISLATIVE BRANCH	437,990.00	407,290.00
OFFICE OF AUDIT & CONTROLLER	280,430.00	287,533.00
EXECUTIVE BRANCH	52,226,121.00	53,395,673.00
BUREAU OF LAW	297,826.00	306,058.00
TOTAL EXPENSES	53,242,367.00	54,396,554.00

	CITY OF WILKES-BARRE		
GL	Budget	2021 Budget	2022 Budget
Number		Amount	Amount
	GASB 34 BREAKDOWN		
	DEVENIEG		
	REVENUES	20 420 100 00	22 25 6 050 00
	TAXES	30,439,100.00	33,376,050.00
	LICENSES & PERMITS	3,891,880.00	3,287,780.00
	INTERGOVERNMENTAL	3,437,047.00	2,746,391.00
	CHARGES FOR SERVICES	8,943,500.00	6,955,000.00
	FINES	601,000.00	601,000.00
	INVESTMENT EARNINGS	8,500.00	2,500.00
	OTHER SOURCES	1,530,422.00	1,373,464.00
	TAN BORROWING & FINANCINGS	3,000,000.00	3,000,000.00
	INTERFUND TRANSFERS	1,390,918.00	3,054,369.00
	TOTAL REVENUES	53,242,367.00	54,396,554.00
	EXPENSES		
	GENERAL GOVERNMENT	9,512,406.00	9,441,782.00
	PUBLIC SAFETY	26,378,803.00	26,921,372.00
	HIGHWAYS & STREETS	6,362,423.00	6,467,164.00
	HEALTH & WELFARE	1,234,951.00	1,406,803.00
	PARKS & RECREATION	1,062,747.00	808,976.00
	URBAN REDEVELOPMENT & HOUSING	653,267.00	600,852.00
	DEBT SERVICE (EXCLUDING DEPT. SPECIFIC LEASES)	4,941,270.00	5,683,105.00
	OPERATING TRANSFERS	30,000.00	0.00
	TAN BORROWING	3,066,500.00	3,066,500.00
	TOTAL EXPENSES	53,242,367.00	54,396,554.00
	TOTAL EAT ENGER	33,242,307.00	27,270,334.00

### 2022 GENERAL FUND BUDGET

## SUPPORTING DOCUMENTATION

	CITY OF WILKES-BARRE	2021	2022
GL	Budget	2021 Budget	2022 Budget
Number	GENERAL GOVERNMENT	Amount	Amount
	GOVERNING BODY		
	CITY COUNCIL	143,869.00	134,478.00
	CLERK OF COUNCIL	229,121.00	207,812.00
	TOTAL	372,990.00	342,290.00
	101112	3.2,550.00	312,270.00
	EXECUTIVE		
	MAYOR	74,090.00	75,090.00
	CITY ADMINISTRATOR	251,326.00	266,652.00
	TOTAL	325,416.00	341,742.00
	FINANCE ADMINISTRATION		
	FINANCE ADMINISTRATION FINANCE	292,662.00	317,253.00
	INDEPENDENT AUDIT	65,000.00	65,000.00
	TAX ADMINISTRATION	524,755.00	577,593.00
	PURCHASING	82,374.00	85,073.00
	CITY CONTROLLER	280,430.00	287,533.00
	TOTAL	$\frac{266,18686}{1,245,221.00}$	1,332,452.00
	LAW	207.926.00	207.050.00
	LEGAL	297,826.00	306,058.00
	TOTAL	297,826.00	306,058.00
	PERSONNEL ADMINISTRATION		
	PERSONNEL ADMINISTRATION	297,469.00	388,618.00
	TOTAL	297,469.00	388,618.00
	OTHER GENERAL GOVERNMENT		
	PLANNING & ZONING	152,055.00	155,719.00
	DATA PROCESSING	305,850.00	310,251.00
	WORKMEN'S/UNEMPLOYMENT COMP	1,570,400.00	1,598,300.00
	MISC GENERAL GOVERNMENT TOTAL	4,945,179.00	4,666,352.00
	IOIAL	6,973,484.00	6,730,622.00
	TOTAL GENERAL GOVERNMENT	9,512,406.00	9,441,782.00
	PUBLIC SAFETY		
	POLICE		
	POLICE ADMINISTRATION	3,726,108.00	3,751,907.00
	CRIMINAL INVESTIGATION	1,521,716.00	1,522,205.00
	COMMUNITY SERVICES	137,686.00	141,797.00
	PATROL DIVISION	7,926,905.00	8,457,809.00
	POLICE OPERATIONS	462,631.00	473,121.00
	PARKING ENFORCEMENT	519,490.00	509,975.00
	POLICE TRAINING	40,800.00	45,000.00
	TOTAL	14,335,336.00	14,901,814.00
	FIRE		
	FIRE ADMINISTRATION	3,156,041.00	2,817,416.00
	FIRE FIGHTING	6,166,033.00	6,532,799.00
	MEDICAL SERVICES	2,006,484.00	1,929,019.00
	TOTAL	11,328,558.00	11,279,234.00
	PROTECTIVE INSPECTION	714.000.00	740 224 02
	BUILDING INSPECTION	714,909.00	740,324.00
	TOTAL	714,909.00	740,324.00
	TOTAL PUBLIC SAFETY	26,378,803.00	26,921,372.00
	HIGHWAYS & STREETS		
	STREETS		
	STREETS	638,210.00	913,000.00
	SNOW & ICE	90,973.00	121,973.00
	STORM DRAINAGE	53,000.00	50,000.00
	TOTAL	729,183.00	1,034,973.00
	CANITATION		
	<i>SANITATION</i> STREET CLEAINING	8,691.00	8,691.00
	3 STREET CEETHING	0,071.00	0,091.00

3

CI	Product	2021 Budget	2022 Budget
GL Number	Budget Item	Amount	Amount
	WASTE COLLECTION	4,332,770.00	4,697,221.00
	SEWERS	1,238,779.00	676,279.00
	TOTAL	5,580,240.00	5,382,191.00
	TOTAL HIGHWAYS & STREETS	6,362,423.00	6,467,164.00
	HEALTH & WELFARE		
	HEALTH		
	PUBLIC HEALTH ADMINISTRATION	414,158.00	430,669.00
	REGULATION & INSPECTION	431,627.00	562,027.00
	COMMUNICABLE DISEASE CONTROL	289,814.00	305,974.00
	MATERNAL & CHILD HEALTH SERVICES	99,352.00	108,133.00
	TOTAL HEALTH & WELFARE	1,234,951.00	1,406,803.00
	PARKS & RECREATION		
	PARKS & RECREATION		
	PARKS & RECREATION	1,062,747.00	808,976.00
	TOTAL PARKS & RECREATION	1,062,747.00	808,976.00
	URBAN REDEVELOPMENT & HOUSING		
	URBAN REDEVELOPMENT & HOUSING		
	HOUSING ADMINISTRATION	18,500.00	18,500.00
	REDEVELOPMENT	358,911.00	298,020.00
	ECONOMIC DEVELOPMENT & ASST	108,161.00	113,053.00
	COMMUNITY ACTION PROGRAMS	167,695.00	171,279.00
	TOTAL URBAN REDEVELOPMENT & HOUSING	653,267.00	600,852.00
	DEBT SERVICE	4,941,270.00	5,683,105.00
	TAX ANTICIPATION BORROWING	3,066,500.00	3,066,500.00
	OPERATING TRANSFERS	30,000.00	0.00
	TOTAL EXPENSES	53,242,367.00	54,396,554.00

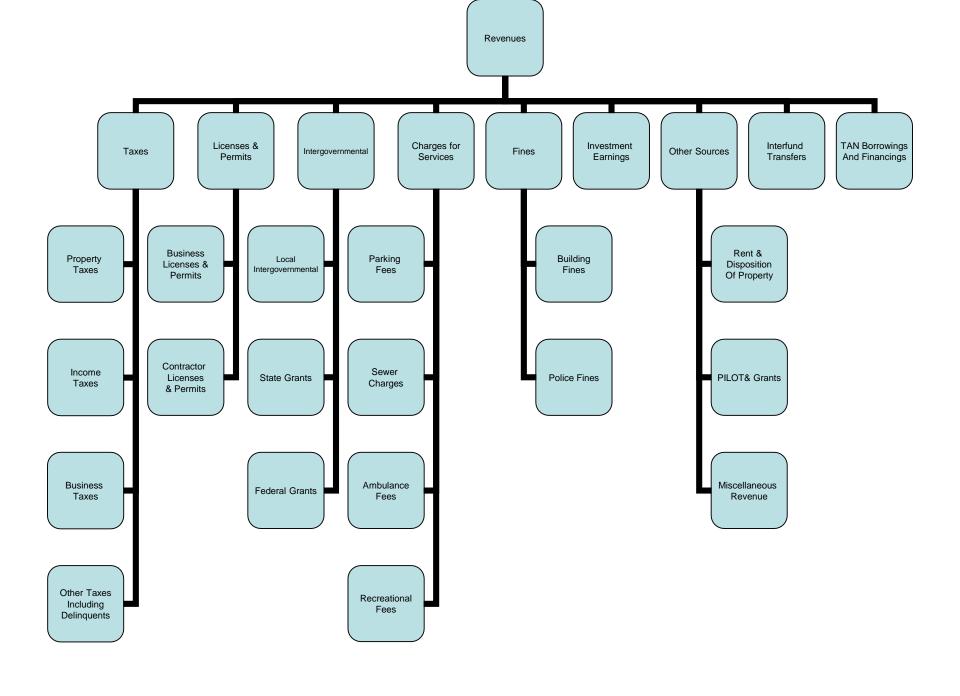
	CITY OF WILKES-BARKE	2021	2022
GL Number	Budget Item	Budget Amount	Budget Amount
	GENERAL GOVERNMENT		
110-1000:1999-410000:419999-0:0	SALARIES	1,683,364.00	1,761,740.00
110-1000:1999-420000:429999-0:0	BENEFITS (INCLUDING PENSION)	5,929,572.00	5,079,817.00
110-1000:1999-430000:439999-0:0	PURCHASED PROFESSIONAL SERVICES	922,313.00	958,025.00
110-1000:1999-440000:449999-0:0	PURCHASED PROPERTY SERVICES	3,500.00	3,500.00
110-1000:1999-450000:459999-0:0	OTHER PURCHASED PROPERTY	738,400.00	946,450.00
110-1000:1999-460000:469999-0:0	SUPPLIES & UTILITIES	134,050.00	156,800.00
110-1000:1999-470000:479999-0:0	PROPERTY & EQUIPMENT	35,750.00	467,000.00
110-1000:1999-480000:489999-0:0	OTHER EXPENSES	43,350.00	47,750.00
110-1000:1999-490000:499999-0:0	DEBT SERVICE	22,107.00	20,700.00
	TOTAL GENERAL GOVERNMENT	9,512,406.00	9,441,782.00
	PUBLIC SAFETY		
110-2000:2999-410000:419999-0:0	SALARIES	14,312,760.00	15,061,471.00
110-2000:2999-420000:429999-0:0	BENEFITS (INCLUDING PENSION)	10,521,576.00	10,278,957.00
110-2000:2999-430000:439999-0:0	PURCHASED PROFESSIONAL SERVICES	406,500.00	449,500.00
110-2000:2999-440000:449999-0:0	PURCHASED PROPERTY SERVICES	110,000.00	114,000.00
110-2000:2999-450000:459999-0:0	OTHER PURCHASED PROPERTY	29,375.00	29,875.00
110-2000:2999-460000:469999-0:0	SUPPLIES & UTILITIES	636,575.00	655,850.00
110-2000:2999-470000:479999-0:0	PROPERTY & EQUIPMENT	213,000.00	226,000.00
110-2000:2999-480000:489999-0:0	OTHER EXPENSES	4,150.00	4,400.00
110-2000:2999-490000:499999-0:0	DEBT SERVICE	144,867.00	101,319.00
	TOTAL PUBLIC SAFETY	26,378,803.00	26,921,372.00
	HIGHWAYS STREETS & SANITATION		
110-3000:3999-410000:419999-0:0	SALARIES	2,089,386.00	2,288,846.00
110-3000:3999-420000:429999-0:0	BENEFITS (INCLUDING PENSION)	835,482.00	923,539.00
110-3000:3999-430000:439999-0:0	PURCHASED PROFESSIONAL SERVICES	437,000.00	442,000.00
110-3000:3999-440000:449999-0:0	PURCHASED PROPERTY SERVICES	922,000.00	991,000.00
110-3000:3999-450000:459999-0:0	OTHER PURCHASED PROPERTY	36,370.00	34,500.00
110-3000:3999-460000:469999-0:0	SUPPLIES & UTILITIES	478,630.00	497,000.00
110-3000:3999-470000:479999-0:0	PROPERTY & EQUIPMENT	1,277,000.00	1,022,000.00
110-3000:3999-490000:499999-0:0	DEBT SERVICE	286,555.00	268,279.00
	TOTAL HIGHWAYS STREETS & SANITATION	6,362,423.00	6,467,164.00
	THE ALTER O WIELEADE		
110-4000:4999-410000:419999-0:0	HEALTH & WELFARE SALARIES	767,984.00	861,751.00
110-4000:4999-410000:419999-0:0	BENEFITS (INCLUDING PENSION)	326,617.00	407,378.00
110-4000:4999-420000:429999-0:0	PURCHASED PROFESSIONAL SERVICES	59,000.00	38,500.00
110-4000:4999-450000:459999-0:0	OTHER PURCHASED PROPERTY	2,500.00	1,000.00
110-4000:4999-460000:469999-0:0	SUPPLIES & UTILITIES	55,350.00	53,850.00
110-4000:4999-470000:479999-0:0		1,000.00	3,000.00
110-4000:4999-480000:489999-0:0		500.00	23,324.00
110-4000:4999-490000:499999-0:0		22,000.00	18,000.00
110-4000.4777-470000.477777-0.0	TOTAL HEALTH & WELFARE	1,234,951.00	1,406,803.00
	TOTAL HEALTH & WELFARE	1,234,731.00	1,400,003.00
	RECREATION		
110-5000:5999-410000:419999-0:0	SALARIES	497,830.00	336,776.00
110-5000:5999-420000:429999-0:0	BENEFITS (INCLUDING PENSION)	160,032.00	110,850.00
110-5000:5999-430000:439999-0:0	PURCHASED PROFESSIONAL SERVICES	181,500.00	207,500.00
110-5000:5999-440000:449999-0:0	PURCHASED PROPERTY SERVICES	2,500.00	2,500.00
110-5000:5999-450000:459999-0:0	OTHER PURCHASED PROPERTY	2,100.00	1,650.00
110-5000:5999-460000:469999-0:0	SUPPLIES & UTILITIES	104,500.00	60,700.00
110-5000:5999-470000:479999-0:0	PROPERTY & EQUIPMENT	31,000.00	25,000.00
110-5000:5999-480000:489999-0:0	OTHER EXPENSES	61,500.00	64,000.00
110-5000:5999-490000:499999-0:0			
	DEBT SERVICE	21,785.00	0.00
			808,976.00
	DEBT SERVICE	21,785.00	
110-6000:6999-410000:419999-0:0	DEBT SERVICE TOTAL RECREATION	21,785.00	
	DEBT SERVICE TOTAL RECREATION  URBAN & ECONOMIC DEVELOPMENT	21,785.00 1,062,747.00	808,976.00
110-6000:6999-410000:419999-0:0	DEBT SERVICE TOTAL RECREATION  URBAN & ECONOMIC DEVELOPMENT SALARIES	21,785.00 1,062,747.00 336,849.00	808,976.00 347,239.00
110-6000:6999-410000:419999-0:0 110-6000:6999-420000:429999-0:0	DEBT SERVICE  TOTAL RECREATION  URBAN & ECONOMIC DEVELOPMENT SALARIES BENEFITS (INCLUDING PENSION)	21,785.00 1,062,747.00 336,849.00 195,943.00	347,239.00 200,638.00
110-6000:6999-410000:419999-0:0 110-6000:6999-420000:429999-0:0 110-6000:6999-430000:439999-0:0	DEBT SERVICE TOTAL RECREATION  URBAN & ECONOMIC DEVELOPMENT SALARIES BENEFITS (INCLUDING PENSION) PURCHASED PROFESSIONAL SERVICES	21,785.00 1,062,747.00 336,849.00 195,943.00 12,200.00	347,239.00 200,638.00 12,200.00
110-6000:6999-410000:419999-0:0 110-6000:6999-420000:429999-0:0 110-6000:6999-430000:439999-0:0 110-6000:6999-440000:449999-0:0	DEBT SERVICE TOTAL RECREATION  URBAN & ECONOMIC DEVELOPMENT SALARIES BENEFITS (INCLUDING PENSION) PURCHASED PROFESSIONAL SERVICES PURCHASED PROPERTY SERVICES	21,785.00 1,062,747.00 336,849.00 195,943.00 12,200.00 15,000.00	347,239.00 200,638.00 12,200.00 15,000.00
110-6000:6999-410000:419999-0:0 110-6000:6999-420000:429999-0:0 110-6000:6999-430000:439999-0:0 110-6000:6999-440000:449999-0:0 110-6000:6999-450000:459999-0:0	DEBT SERVICE TOTAL RECREATION  URBAN & ECONOMIC DEVELOPMENT SALARIES BENEFITS (INCLUDING PENSION) PURCHASED PROFESSIONAL SERVICES PURCHASED PROPERTY SERVICES OTHER PURCHASED PROPERTY	21,785.00 1,062,747.00 336,849.00 195,943.00 12,200.00 15,000.00 79,075.00	347,239.00 200,638.00 12,200.00 15,000.00 11,575.00
110-6000:6999-410000:419999-0:0 110-6000:6999-420000:429999-0:0 110-6000:6999-430000:439999-0:0 110-6000:6999-440000:449999-0:0 110-6000:6999-450000:459999-0:0 110-6000:6999-460000:469999-0:0	DEBT SERVICE TOTAL RECREATION  URBAN & ECONOMIC DEVELOPMENT SALARIES BENEFITS (INCLUDING PENSION) PURCHASED PROFESSIONAL SERVICES PURCHASED PROPERTY SERVICES OTHER PURCHASED PROPERTY SUPPLIES & UTILITIES	21,785.00 1,062,747.00 336,849.00 195,943.00 12,200.00 15,000.00 79,075.00 3,200.00	347,239.00 200,638.00 12,200.00 15,000.00 11,575.00 3,200.00
110-6000:6999-410000:419999-0:0 110-6000:6999-420000:429999-0:0 110-6000:6999-430000:439999-0:0 110-6000:6999-440000:449999-0:0 110-6000:6999-450000:459999-0:0 110-6000:6999-460000:469999-0:0 110-6000:6999-470000:479999-0:0	DEBT SERVICE TOTAL RECREATION  URBAN & ECONOMIC DEVELOPMENT SALARIES BENEFITS (INCLUDING PENSION) PURCHASED PROFESSIONAL SERVICES PURCHASED PROPERTY SERVICES OTHER PURCHASED PROPERTY SUPPLIES & UTILITIES PROPERTY & EQUIPMENT	21,785.00 1,062,747.00 336,849.00 195,943.00 12,200.00 15,000.00 79,075.00 3,200.00 1,000.00	347,239.00 200,638.00 12,200.00 15,000.00 11,575.00 3,200.00 1,000.00

	CITY OF WILKES-BARRE	2021	2022
GL	Budget	Budget	Budget
Number	Item	Amount	Amount
	DEBT SERVICE	4,941,270.00	5,683,105.00
	OPERATING TRANSFERS	30,000.00	0.00
	TAN BORROWING	3,066,500.00	3,066,500.00
	TOTAL EXPENSES	53,242,367.00	54,396,554.00

	CITY OF WILKES-BARRE		
GL	Budget	2021 Budget	2022 Budget
Number	ltem	Amount	Amount
	SUMMARY BY CATEGORY		
	SALARIES	19,688,173.00	20,657,823.00
	BENEFITS (INCLUDING PENSION)	17,969,222.00	17,001,179.00
	PURCHASED PROFESSIONAL SERVICES	2,018,513.00	2,107,725.00
	PURCHASED PROPERTY SERVICES	1,053,000.00	1,126,000.00
	OTHER PURCHASED PROPERTY	887,820.00	1,025,050.00
	SUPPLIES & UTILITIES	1,412,305.00	1,427,400.00
	PROPERTY & EQUIPMENT	1,558,750.00	1,744,000.00
	OTHER EXPENSES	119,500.00	149,474.00
	DEBT SERVICE	5,438,584.00	6,091,403.00
	OPERATING TRANSFERS	30,000.00	0.00
	TAN BORROWING	3,066,500.00_	3,066,500.00
	TOTAL EXPENSES	53,242,367.00	54,396,554.00

7





	CITY OF WILKES-BARRE		
GL	Budget	2021 Budget	2022 Budget
Number	TAXES	Amount	Amount
	REAL PROPERTY TAXES		
110-1510-311010-0	FINANCIAL ADMINISTRATION PROPERTY TAXES	11,450,000.00	11,450,000.00
	TOTAL:	11,450,000.00	11,450,000.00
			, ,
110 1510 215010 0	INCOME TAXES	1400000000	15,000,000,00
110-1510-315010-0 110-1510-315014-0	FINANCIAL ADMINISTRATION EARNED INCOME TAXES FINANCIAL ADMINISTRATION EMERGENCY SERVICES TAX	14,000,000.00	15,000,000.00
110-1310-313014-0	TOTAL:	1,000,000.00 15,000,000.00	1,000,000.00 16,000,000.00
	IOIAL;	15,000,000.00	10,000,000.00
	BUSINESS TAXES		
110-1510-316010-0	FINANCIAL ADMINISTRATION PROFESSIONAL BUSINESS TAX	300,000.00	600,000.00
110-1510-316020-0	FINANCIAL ADMINISTRATION MERCANTILE BUSINESS TAX	675,000.00	1,350,000.00
110-1510-316030-0	FINANCIAL ADMINISTRATION UTILITY REALTY TAX	28,000.00	30,000.00
	TOTAL:	1,003,000.00	1,980,000.00
	OTHER TAXES		
110-1510-318010-0	FINANCIAL ADMINISTRATION REAL ESTATE TRANSFER TAX	1,500,000.00	2,450,000.00
110-1510-318020-0	FINANCIAL ADMINISTRATION CABLE TV FRANCHISE	175,000.00	175,000.00
110-1510-318021-0	FINANCIAL ADMINISTRATION UTILITIES, PIPES & MAINS	10,050.00	10,050.00
110-1510-318022-0	FINANCIAL ADMINISTRATION UTILITY PAVE CUTS	250,000.00	250,000.00
110-1510-318023-0	FINANCIAL ADMINISTRATION TOWING FEE  TOTAL:	50,050.00	60,000.00
	IUIAL:	1,985,100.00	2,945,050.00
	PENALTIES & INTEREST ON DELINQUENT TAXES		
110-1510-319010-0	FINANCIAL ADMINISTRATION RETURNED & LIENED TAX	1,000,000.00	1,000,000.00
110-1510-319050-0	FINANCIAL ADMINISTRATION DELQ PER CAPITA TAX, HAB	1,000.00	1,000.00
	TOTAL:	1,001,000.00	1,001,000.00
	TOTAL TAXES:	30,439,100.00	33,376,050.00
	TOTAL TAXES:	30,439,100.00	33,370,030.00
	LICENSES & PERMITS		
	BUSINESS LICENSES & PERMITS		
110-4110-321001-0	PUB-HEALTH ADMIN- GASOLINE PUMPS	4,500.00	4,500.00
110-4110-321002-0	PUB-HEALTH ADMIN- JUNK DEALERS	2,000.00	2,000.00
110-4110-321003-0 110-4110-321004-0	PUB-HEALTH ADMIN- LIQUOR LICENSES PUB-HEALTH ADMIN- BROKER, PAWN & SECURITY	30,000.00 2,000.00	30,000.00 2,000.00
110-4110-321004-0	PUB-HEALTH ADMIN- PIGEONS	30.00	30.00
110-4110-321006-0	PUB-HEALTH ADMIN- ROOMING & LODGING HOUSES	600.00	600.00
110-4110-321007-0	PUB-HEALTH ADMIN- USED CAR LOTS	2,000.00	2,000.00
110-4110-321008-0	PUB-HEALTH ADMIN- OTHER LIC BY ORDINANCE	12,500.00	12,500.00
110-4110-321009-0	PUB-HEALTH ADMIN- TAXI DRIVER LICENSES	150.00	150.00
110-4110-321010-0 110-4110-321071-0	PUB-HEALTH ADMIN- RESTAURANTS PUB-HEALTH ADMIN- BILLARDS & BOWLING	60,000.00 2,500.00	60,000.00 2,500.00
110-4110-321071-0	PUB-HEALTH ADMIN- GAME MACHINES	30,000.00	30,000.00
110-4110-321073-0	PUB-HEALTH ADMIN- THEATERS & DANCE HALLS	500.00	500.00
110-4110-321099-0	PUB-HEALTH ADMIN- LICENSE LATE FEES & OTHER MISC	100.00	1,000.00
	TOTAL:	146,880.00	147,780.00
	NON DUCINECC LICENCEC & DEDMITO		
110-2420-322002-0	NON BUSINESS LICENSES & PERMITS BUILDING INSPECTION CONTRACTOR LICENSE	155,000.00	155,000.00
110-2420-322002-0	BUILDING INSPECTION RENTAL LICENSE	30,000.00	25,000.00
110-2420-322006-0	BUILDING INSPECTION PARKING TRANSACTION FEE	130,000.00	130,000.00
110-2420-322007-0	BUILDING INSPECTION VACANT PROPERTY REGISTRATION	60,000.00	60,000.00
110-2420-322009-0	BUILDING INSPECTION HANDICAP PKG APPL FEES	4,000.00	4,000.00
110-2420-322010-0	BUILDING INSPECTION ANNUAL DUMPSTER FEE	1,000.00	1,000.00
110-2420-322020-0 110-2420-322021-0	BUILDING INSPECTION RENTAL INSPECTIONS BUILDING INSPECTION BLDG/PLUMBING/ELECTR PERMIT	200,000.00 3,100,000.00	250,000.00 2,450,000.00
110-2420-322021-0	BUILDING INSPECTION 3RD PARTY BUYER NOTIFICATION	65,000.00	65,000.00
110 2 .20 022020 0	TOTAL:	3,745,000.00	3,140,000.00
	TOTAL LICENSES & PERMITS:	3,891,880.00	3,287,780.00
	INTERGOVERNMENTAL		
110-1510-330004-0	INTERGOVERNMENTAL REVENUES FINANCIAL ADMINISTRATION WYO VALLEY SANITARY AUTH	252,000,00	235,000.00
110-1510-330004-0	POLICE DEPARTMENT POLICE/LUZERNE CO DUI	252,000.00 30,000.00	30,000.00
110 2100 330007-0	TOTAL:	282,000.00	265,000.00
	8 8	_0_,000.00	_00,000.00

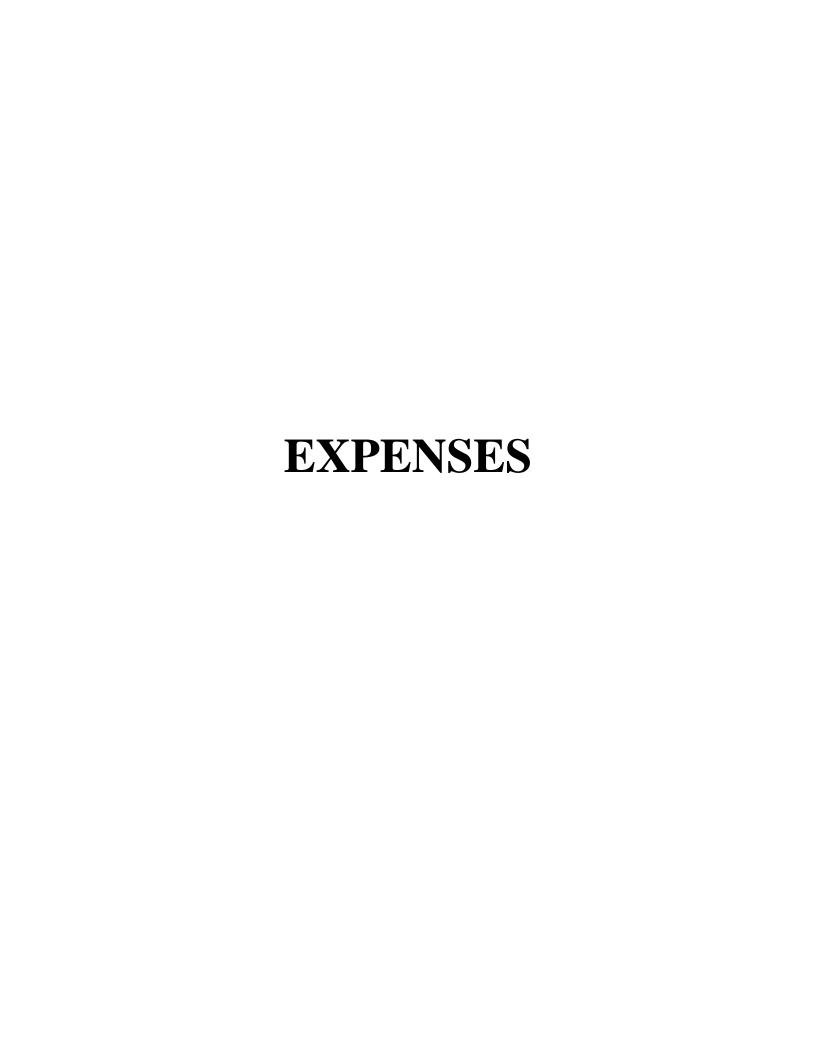
8

	CITY OF WILKES-BARKE	2021	2022
<u>Number</u>	Budget Item	Budget Amount	Budget Amount
	EEDER AL CRANTC		
110-1510-331020-0	FEDERAL GRANTS FINANCIAL ADMINISTRATION MEDICARE PART D REIMB	40,000.00	40,000.00
110-2121-331021-0	POLICE DEA GRANT	15,000.00	15,000.00
110-2121-331021-0	POLICE FBI GRANT	15,000.00	15,000.00
110-2121-331022-0	POLICE U.S. MARSHALS SERVICE GRANT	3,000.00	3,000.00
110-2121-331023-0	POLICE OPERATIONS JAG GRANT	10,000.00	10,000.00
110 2121 331023 0	TOTAL:	83,000.00	83,000.00
			,
	STATE GRANTS		
110-3210-330005-0	SANITATION ADMINISTRATION REIMB RECYCL EDUCATION	10,000.00	10,000.00
110-1510-334001-0	FINANCIAL ADMINISTRATION ACT 147 PENSION REIMB	16,000.00	12,000.00
110-1510-334002-0	FINANCIAL ADMINISTRATION STATE AID FOR PENSIONS	2,042,880.00	1,062,089.00
110-2100-334008-0	POLICE DEPARTMENT POLICE STATE GRANTS	10,000.00	10,000.00
110-1510-334021-0	FINANCIAL ADMINISTRATION RECYLCING PERFORMNCE GRAN	75,000.00	75,000.00
	TOTAL:	2,153,880.00	1,169,089.00
	STATE GRANTS - CATEGORICAL		
110-4110-334010-0	PUB-HEALTH ADMIN- RMB ACT 315-ST HEALTH DE	106,870.00	230,000.00
110-4110-334011-0	PUB-HEALTH ADMIN- RMB ACT 12-ST HEALTH DEPT	18,000.00	18,000.00
110-4110-334014-0	PUB-HEALTH ADMIN- RMB AIDS PREV-HEALTH PREV	195,730.00	164,694.00
110-4110-334015-0	PUB-HEALTH ADMIN- RMB MATERNAL HEALTH/CHILD	74,315.00	3,398.00
110-4110-334016-0	PUB-HEALTH ADMIN- RMB IMMUNIZATN-HEALTH PRE	140,314.00	132,426.00
110-4110-334019-0	PUB-HEALTH ADMIN- PUBLIC HEALTH EMERGENCY PREPAREDNESS	159,833.00	512,807.00
110-4110-334020-0	PUB-HEALTH ADMIN - TUBERCULOSIS	2,983.00	3,058.00
110-4110-334022-0	PUB-HEALTH ADMIN - SAFE & HEALTHY COMMUNITIES	84,660.00	107,103.00
110-4110-334024-0	PUB-HEALTH ADMIN - CHILDHOOD LEAD GRANT	11,904.00	14,046.00
110-4110-334025-0	PUB-HEALTH ADMIN - PRESCRIPTION DRUG MONITORING	55,224.00	39,770.00
110-4110-334026-0	PUB-HEALTH ADMIN - ELC ED	68,334.00	0.00
	TOTAL:	918,167.00	1,225,302.00
	LOCAL GOVERNMENT GRANTS		
110-2100-337001-0	POLICE DEPARTMENT LUZERNE COUNTY GRANTS	0.00	4,000.00
110 2100 337001 0	TOTAL:	0.00	4,000.00
	TOTAL INTERGOVERNMENTAL:	3,437,047.00	2,746,391.00
	CHARGES FOR SERVICES		
	CHARGES FOR SERVICES  CHARGES FOR SERVICES		
110-2100-340001-0	POLICE DEPARTMENT PARKING METERS	725,000.00	500,000.00
110-2100-340003-0	POLICE DEPARTMENT PERMIT PARKING	6,000.00	7,000.00
110-2100-340004-0	POLICE DEPARTMENT POLICE ALARM RESPONSE	1,000.00	1,000.00
110-2200-340004-0	FIRE DEPARTMENT FIRE ALARM RESPONSE	4,000.00	3,000.00
110-2100-340005-0	POLICE DEPARTMENT BLOOD ALCOHOL TESTS	5,000.00	5,000.00
	TOTAL:	741,000.00	516,000.00
110-1910-341030-0	ZONING FEES PLANNING & ZONING FILING & ZONING FEES	45,000.00	45,000.00
110-1910-341030-0	TOTAL:	45,000.00	45,000.00
	TOTAL:	45,000.00	45,000.00
	SEWER CHARGES		
110-3250-344010-0	SEWAGE COLLECT AND DISPOS SEWER EXTENSIONS	200.00	200.00
110-3250-344412-0	SEWAGE COLLECT AND DISPOS SEWER FEE-WITHIN CITY-CU	2,600,000.00	1,900,000.00
110-3250-344014-0	SEWAGE COLLECT AND DISPOS DELQ SEWER GARBAGE FEES	200.00	200.00
	TOTAL:	2,600,400.00	1,900,400.00
110 2200 244020 0	REFUSE COLLECTION CHARGES	2 000 000 00	1 050 000 00
110-3200-344030-0	SANITATION REFUSE BAG PROGRAM	2,000,000.00	1,850,000.00
110-3200-344035-0	SANITATION RECYCLING FEE	1,450,000.00	750,000.00
110-3200-344037-0	SANITATION METAL RECYCLING	100.00	100.00
	TOTAL:	3,450,100.00	2,600,100.00
	HEALTH/EMS CHARGES		
110-2270-345001-0	AMBULANCE SERVICES REIMBURSEMENT- AMBULANCE	1,850,000.00	1,750,000.00
110-2270-345002-0	AMBULANCE SERVICES DELQ AMBULANCE FEES	10,000.00	10,000.00
	TOTAL:	1,860,000.00	1,760,000.00
		,,	,,

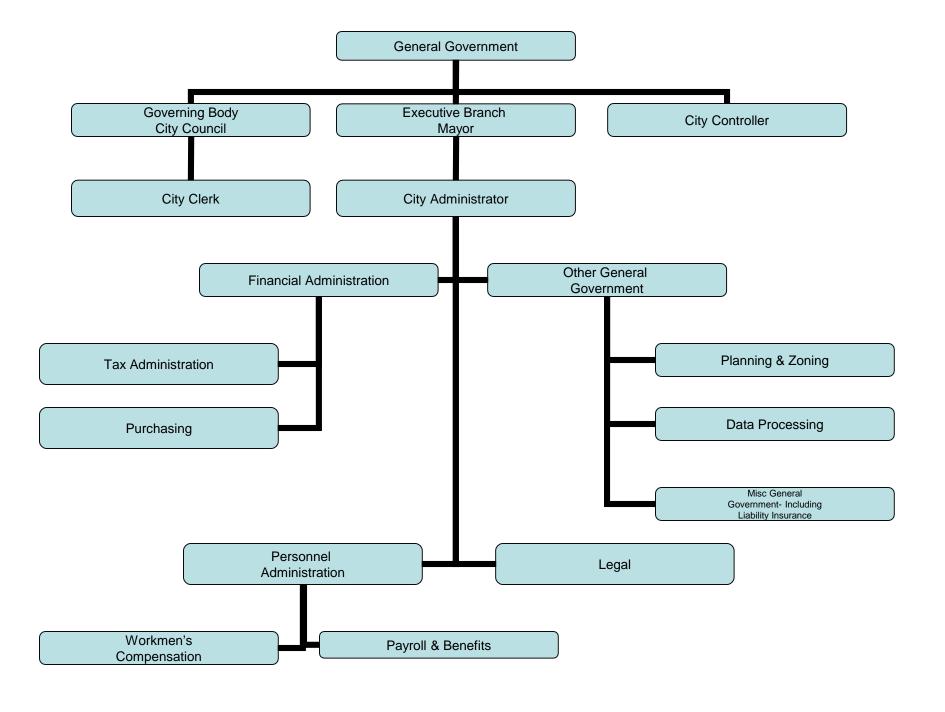
**CULTURE & RECREATION** 

	CITY OF WILKES-BARKE	2021	2022
GL	Budget	Budget	Budget
Number	CHATTIPE RECREATION HAVATH	Amount	Amount
110-5000-347002-0	CULTURE-RECREATION JULY 4TH	25,000.00	30,000.00
110-5000-347004-0	CULTURE-RECREATION CHERRY BLOSSOM	12,000.00	12,000.00
110-5000-347005-0	CULTURE-RECREATION FARMERS MARKET	35,000.00	35,000.00
110-5000-347006-0	CULTURE-RECREATION BANDSHELL RENTAL	1,000.00	1,000.00
110-5000-347008-0	CULTURE-RECREATION ST- PATRICK'S DAY PARADE	15,000.00	15,000.00
110-5000-347009-0	CULTURE-RECREATION CHRISTMAS PARADE	8,000.00	8,000.00
110-5000-347010-0	CULTURE-RECREATION HALLOWEEN	1,000.00	1,000.00
110-5000-347011-0	CULTURE-RECREATION OLD FASHIONED HOLIDAY MKT	1,500.00	1,500.00
110-5000-347012-0	CULTURE-RECREATION MULTICULTURAL PARADE/FESTIVAL	3,000.00	3,000.00
110-5000-347014-0	CULTURE-RECREATION OKTOBERFEST	0.00	10,000.00
110 2000 217011 0	TOTAL:	101,500.00	116,500.00
	TOTAL.	101,300.00	110,300.00
110-5125-347011-0	GOLF FEES GOLF COURSES HOLLENBACK MEMBERSHIPS	17,000.00	0.00
110-5125-347012-0	GOLF COURSES HOLLENBACK DAILY FEES	75,000.00	0.00
110-5125-347013-0	GOLF COURSES HOLLENBACK TOURNEMENTS	5,000.00	0.00
110-5125-347015-0	GOLF COURSES HOLLENBACK CART FEES	30,000.00	0.00
110-5125-347048-0	GOLF COURSES HOLLENBACK SPONSORSHIPS & DONATIONS	1,500.00	0.00
	TOTAL:	128,500.00	0.00
	SWIMMING POOL FEES		
	DADIZ AND DECDE ATION CONCESSIONS		
110 5120 347047 0	PARK AND RECREATION CONCESSIONS	10.000.00	10.000.00
110-5120-347047-0	PARTICIPANT RECREATION SOFTBALL	10,000.00	10,000.00
110-5120-347048-0	PARTICIPANT RECREATION TENNIS	4,000.00	4,000.00
110-5120-347049-0	PARTICIPANT RECREATION SEASONAL	3,000.00	3,000.00
	TOTAL:	17,000.00	17,000.00
	TOTAL CHARGES FOR SERVICES	8,943,500.00	6,955,000.00
	FINES		
	FINES		
110-2420-351002-0	BUILDING INSPECTION CODE ENFORCEMENT VIOLATIO	15,000.00	15,000.00
110-2100-351003-0	POLICE DEPARTMENT PARKING VIOLATIONS	350,000.00	350,000.00
110-2100-351004-0	POLICE DEPARTMENT POLICE SUMMARIES/ORDINANC	150,000.00	150,000.00
110-2100-351005-0	POLICE DEPARTMENT TRAFFIC COURT FINES	50,000.00	50,000.00
110-2100-351005-0	POLICE DEPARTMENT STATE POLICE FINES	18.000.00	18,000.00
110-2100-351000-0	POLICE DEPARTMENT PARKING BOOT FINES	3,000.00	3,000.00
110-2100-351008-0		,	
110-4110-331010-0	PUBLIC HEALTH ADMIN. QUALITY OF LIFE VIOLATIONS	15,000.00	15,000.00
	TOTAL FINES:	601,000.00	601,000.00
	INVESTMENT EARNINGS		
	INVESTMENT EARNINGS		
110-1510-361010-0	FINANCIAL ADMINISTRATION INTEREST ON TIME DEPOSITS	8,500.00	2,500.00
	TOTAL INVESTMENT EARNINGS:	8,500.00	2,500.00
	OTHER FINANCING SOURCES		
110 1510 25222 -	RENTS & DISPOSITIONS		
110-1510-362001-0	FINANCIAL ADMINISTRATION RENT BUILDING & GROUNDS	75,000.00	75,000.00
110-1510-362002-0	FINANCIAL ADMINISTRATION BISHOP HOBAN RENTALS	2,500.00	2,500.00
110-1510-362004-0	FINANCIAL ADMINISTRATION SALE OF CITY OWNED PROPER	426,000.00	119,200.00
110-1510-362005-0	FINANCIAL ADMINISTRATION ROYALTY PAYMENT	5,000.00	5,000.00
110-1510-362006-0	FINANCIAL ADMINISTRATION ADVERTISEMENTS	2,800.00	2,800.00
110-1510-362510-0	FINANCIAL ADMINISTRATION INTEREST ON LOANS	2,500.00	0.00
110-1510-364000-0	FINANCIAL ADMINISTRATION DONATIONS	22,000.00	0.00
110 1310 30 1000 0	TOTAL:	535,800.00	204,500.00
	TOTAL:	333,800.00	204,300.00
110 1510 250001 0	PILOTS/GRANTS	107.000.00	105.000.00
110-1510-370001-0	FINANCIAL ADMINISTRATION EDUCATION-KING'S COLLEGE	125,000.00	125,000.00
110-1510-370002-0	FINANCIAL ADMINISTRATION EDUCATION - WILKES UNIV	100,000.00	100,000.00
110-1510-370004-0	FINANCIAL ADMINISTRATION CHURCHES	2,500.00	2,500.00
110-1510-370005-0	FINANCIAL ADMINISTRATION BLUE CROSS & BLUE SHIELD	100,000.00	88,315.00
110-1510-370006-0	FINANCIAL ADMINISTRATION W-B CITY HOUSING AUTHORIT	200,000.00	200,000.00
110-1510-370008-0	FINANCIAL ADMINISTRATION B'NAI B'RITH	7,020.00	7,020.00
110-1510-370009-0	FINANCIAL ADMINISTRATION KIRBY HEALTH CENTER	8,500.00	8,500.00
110-1510-370009-0	FINANCIAL ADMINISTRATION WASHINGTON SQUARE APTS	13,250.00	20,000.00
110-1510-370010-0	FINANCIAL ADMINISTRATION V.O.A PALMER HOUSE	1,500.00	1,500.00
110-1510-370011-0	FINANCIAL ADMINISTRATION V.O.A PALMER HOUSE FINANCIAL ADMINISTRATION NEW PAYMENTS		
110-1310-3/0012-0	FINANCIAL ADMINISTRATION NEW PAYMENTS	1,000.00	1,000.00

	CITY OF WILKES-BARRE		
GL	Budget	2021 Budget	2022 Budget
Number	Item	Amount	Amount
110-1510-370014-0	FINANCIAL ADMINISTRATION DOMESTIC VIOLENCE	2,400.00	2,400.00
110-1510-370016-0	FINANCIAL ADMINISTRATION MERCY/GEISINGER	56,250.00	56,250.00
110-1510-370018-0	FINANCIAL ADMINISTRATION ST JOHNS APARTMENTS	1,560.00	1,560.00
110-1510-370019-0	FINANCIAL ADMINISTRATION CHILDRENS SERVICE CENTER	0.00	22,000.00
110-1510-370020-0	FINANCIAL ADMINISTRATION 300 PARKVIEW CIRCLE	0.00	83,867.00
	TOTAL:	618,980.00	719,912.00
	OTHER SOURCES		
110-1320-390001-0	CITY ADMINISTRATOR MISC ADMIN INCOME	30,000.00	30,000.00
110-1550-390005-0	HUMAN RESOURCES WRKMN COMP POL EXTRA DET	30,000.00	30,000.00
110-1550-390006-0	HUMAN RESOURCES CIVIL SERVICE EXAMS	0.00	10,000.00
110-1550-390007-0	HUMAN RESOURCES EMPLOYEE CONT HEALTH CARE	248,892.00	317,052.00
110-2100-390012-0	POLICE DEPARTMENT POLICE RECORDS	40,000.00	40,000.00
110-2100-390013-0	POLICE DEPARTMENT MISC POLICE	500.00	500.00
110-2200-390014-0	FIRE DEPARTMENT MISC - FIRE	500.00	500.00
110-2200-390015-0	FIRE DEPARTMENT FIRE REPORTS	500.00	500.00
110-2200-390016-0	FIRE DEPARTMENT PA FIRE RECOVERY SERVICE	25,000.00	20,000.00
110-4150-390017-0	MATERNAL & CHILD HEALTH SNAP CARD PAYMENTS	250.00	500.00
	TOTAL:	375,642.00	449,052.00
	TOTAL OTHER FINANCING SOURCES	1,530,422.00	1,373,464.00
	TAN BORROWINGS & OTHER FINANCINGS TAN BORROWINGS		
110-1510-390020-0	FINANCIAL ADMINISTRATION TAN PROCEEDS	3,000,000.00	3,000,000.00
110 1010 0,0020 0	TOTAL:	3,000,000.00	3,000,000.00
	PREMIUMS ON BONDS SOLD		
	TOTAL TAN BORROWING & OTHER	3,000,000.00	3,000,000.00
	TOTAL TAN BORROWING & OTHER	3,000,000.00	3,000,000.00
	INTERFUND TRANSFERS INTERFUND TRANSFERS		
110-3100-391203-0	TRANSFER IN - HIGHWAYS & STS - LIQUID FUELS	475,000.00	400,000.00
110-2110-391350-0	TRANSFER IN - OCD - POLICE ADMIN.	116,000.00	127,000.00
110-6320-391350-0	TRANSFER IN - OCD ADMIN.	300,000.00	304,000.00
110-6310-391407-0	TRANSFER IN - URBAN REDEV HOME PROGRAM	35,000.00	35,000.00
110-9100-391452-0	TRANSFER IN - AMERICAN RESCUE PLAN	0.00	1,842,282.00
110-3130-391527-0	TRANSFER IN - INTERMODAL	263,143.00	238,456.00
110-5000-391528-0	TRANSFER IN - COAL ST PARK FUND	201,775.00	107,631.00
110 3000 371320 0	TOTAL:	1,390,918.00	3,054,369.00
	TOTAL INTERFUND TRANSFERS	1,390,918.00	3,054,369.00
	TOTAL REVENUES	53,242,367.00	54,396,554.00



## GENERAL GOVERNMENT



	CITY OF WILKES-BARRE		
GL	Budget	2021 Budget	2022 Budget
Number	GENERAL GOVERNMENT	Amount	Amount
	LEGISLATIVE		
	CITY COUNCIL		
	SALARIES		
110-1110-410101-0	CITY COUNCIL SALARIES	66,175.00	66,175.00
	TOTAL:	66,175.00	66,175.00
	BENEFITS		
110-1110-421001-0	CITY COUNCIL MEDICAL INSURANCE	42,497.00	33,415.00
110-1110-421020-0	CITY COUNCIL MEDICAL BUYOUT	7,200.00	3,600.00
110-1110-421050-0	CITY COUNCIL LIFE INSURANCE	584.00	450.00
110-1110-422001-0	CITY COUNCIL FICA EXPENSES	5,613.00	5,338.00
	TOTAL:	55,894.00	42,803.00
	PURCHASED PROFESSIONAL & TECHNICAL SERVICES		
	OTHER PURCHASED SERVICES		
110-1110-454000-0	CITY COUNCIL ADVERTISING	2,000.00	3,000.00
110-1110-458010-0	CITY COUNCIL TRAVEL EXPENSES	0.00	2,000.00
	TOTAL:	2,000.00	5,000.00
	SUPPLIES & UTILITIES		
110-1110-461010-0	CITY COUNCIL OPERATING SUPPLIES	500.00	1,000.00
	TOTAL:	500.00	1,000.00
	DD CDUDGU C HOVIDANIA		
110-1110-474000-0	PROPERTY & EQUIPMENT	250.00	0.00
110-1110-4/4000-0	CITY COUNCIL MACHINERY & EQUIPMENT TOTAL:	250.00 250.00	0.00 <b>0.00</b>
	1011111	200.00	0.00
	OTHER EXPENSES		
110-1110-480051-0	CITY COUNCIL NAT. LEAGUE OF CITY DUES	4,050.00	4,500.00
110-1110-480052-0	CITY COUNCIL PENN LEAGUE OF CITIES	15,000.00	15,000.00
	TOTAL:	19,050.00	19,500.00
	TOTAL CITY COUNCIL:	143,869.00	134,478.00
	CITY CLERK		
	SALARIES		
110-1140-410101-0	CITY CLERK SALARIES	144,953.00	125,660.00
110-1140-410190-0	CITY CLERK ANNUAL SICK LEAVE	6,000.00	3,000.00
110-1140-413020-0 110-1140-413026-0	CITY CLERK OVERTIME CITY CLERK OT SPECIAL EVENTS	11,500.00 250.00	11,500.00 250.00
110-1140-413026-0	CITY CLERK OT SPECIAL EVENTS	250.00	250.00
110 1110 112020 0	TOTAL:	162,953.00	140,660.00
110 1140 421001 0	BENEFITS CITY OF EDV MEDICAL INCHEANCE	29 492 00	41.269.00
110-1140-421001-0 110-1140-421050-0	CITY CLERK MEDICAL INSURANCE CITY CLERK LIFE INSURANCE	38,482.00 420.00	41,268.00 324.00
110-1140-421030-0	CITY CLERK FICA EXPENSES	12,466.00	10,760.00
	TOTAL:	51,368.00	52,352.00
110 1140 421010 0	PURCHASED PROFESSIONAL & TECHNICAL SERVICES	2 000 00	2 000 00
110-1140-431010-0 110-1140-431020-0	CITY CLERK CONTRACT SERVICES CITY CLERK CODIFICATION	3,000.00 3,000.00	3,000.00 3,000.00
110-1140-431020-0	CITY CLERK TRAINING	750.00	750.00
110-1140-434048-0	CITY CLERK SERVICE OFFICE EQUIP	3,500.00	3,500.00
	TOTAL:	10,250.00	10,250.00
	OTHER CERUICEC		
110-1140-450015-0	OTHER SERVICES CITY CLERK PUBLICATIONS	500.00	500.00
110-1140-458010-0	CITY CLERK TRAVEL EXPENSES	1,000.00	1,000.00
	TOTAL:	1,500.00	1,500.00
	CUIDDLEEC & LITTLE PRINCE		
110-1140-461010-0	SUPPLIES & UTILITIES CITY CLERK OPERATING SUPPLIES	1,000.00	1,000.00
110-1140-464001-0	CITY CLERK EDUCATIONAL BOOKS	300.00	300.00
•	TOTAL:	1,300.00	1,300.00
	DRODEDWY A FOLLOWING		
	PROPERTY & EQUIPMENT  12		

GL	CITY OF WILKES-BARRE  Budget	2021 Budget	2022 Budget
Number 110-1140-474000-0	CITY CLERK MACHINERY & EQUIPMENT TOTAL:	1,000.00 1,000.00	1,000.00 1,000.00
110-1140-480050-0	PROPERTY & EQUIPMENT CITY CLERK ASSOCIATION DUES TOTAL:	750.00 <b>750.00</b>	750.00 <b>750.00</b>
	TOTAL CITY CLERK:	229,121.00	207,812.00
	TOTAL LEGISLATIVE BODY:	372,990.00	342,290.00
110-1310-410101-0	EXECUTIVE MAYOR SALARIES OFFICE OF THE MAYOR SALARIES NON UNIFORMED TOTAL:	60,000.00 <b>60,000.00</b>	60,000.00 <b>60,000.00</b>
110-1310-422001-0	BENEFITS OFFICE OF THE MAYOR FICA EXPENSES TOTAL:	4,590.00 <b>4,590.00</b>	4,590.00 <b>4,590.00</b>
110-1310-434048-0	PURCHASED PROFESSIONAL & TECHNICAL SERVICES OFFICE OF THE MAYOR SERVICE OFFICE EQUIPMENT TOTAL:	3,500.00 <b>3,500.00</b>	3,500.00 <b>3,500.00</b>
110-1310-458010-0	OTHER SERVICES OFFICE OF THE MAYOR TRAVEL EXPENSES TOTAL:	0.00 <b>0.00</b>	1,000.00 <b>1,000.00</b>
110-1310-460010-0 110-1310-461010-0	SUPPLIES & UTILITIES OFFICE OF THE MAYOR OPERATING ENPENSES OFFICE OF THE MAYOR OPERATING SUPPLIES TOTAL:	4,000.00 1,500.00 <b>5,500.00</b>	4,000.00 1,500.00 <b>5,500.00</b>
110-1310-480050-0	OTHER EXPENSES OFFICE OF THE MAYOR ASSOCIATION DUES TOTAL:	500.00 <b>500.00</b>	500.00 <b>500.00</b>
	TOTAL MAYOR	74,090.00	75,090.00
	CITY ADMINISTRATOR		
110-1320-410101-0 110-1320-410190-0 110-1320-413020-0 110-1320-413026-0 110-1320-413036-0	SALARIES CITY ADMINISTRATOR SALARIES NON UNIFORMED CITY ADMINISTRATOR ANNUAL SICK LEAVE CITY ADMINISTRATOR OVERTIME CITY ADMINISTRATOR OVERTIME SPECIAL EVENTS CITY ADMINISTRATOR DT SPECIAL EVENTS TOTAL:	173,219.00 2,000.00 500.00 200.00 200.00 176,119.00	176,317.00 3,000.00 500.00 200.00 200.00 <b>180,217.00</b>
110-1320-421001-0 110-1320-421050-0 110-1320-422001-0	BENEFITS CITY ADMINISTRATOR MEDICAL INSURANCE CITY ADMINISTRATOR LIFE INSURANCE CITY ADMINISTRATOR FICA EXPENSES TOTAL:	32,514.00 420.00 13,473.00 <b>46,407.00</b>	32,824.00 324.00 13,787.00 <b>46,935.00</b>
110-1320-431010-0	PURCHASED PROFESSIONAL & TECHNICAL SERVICES CITY ADMINISTRATOR CONTRACT SERVICES TOTAL:	5,000.00 <b>5,000.00</b>	5,000.00 <b>5,000.00</b>
110-1320-450015-0 110-1320-452035-0 110-1320-454000-0	OTHER SERVICES CITY ADMINISTRATOR PUBLICATIONS CITY ADMINISTRATOR SURETY BONDS CITY ADMINISTRATOR ADVERTISING TOTAL:	300.00 2,000.00 15,000.00 <b>17,300.00</b>	500.00 2,500.00 25,000.00 <b>28,000.00</b>
110-1320-460010-0	SUPPLIES & UTILITIES CITY ADMINISTRATOR OPERATING EXPENSES TOTAL:	6,000.00 <b>6,000.00</b>	6,000.00 <b>6,000.00</b>

	CITY OF WILKES-BARRE	2004	0000
GL	Budget	2021 Budget	2022 Budget
Number	ltem	Amount	Amount
	DDODEDTY & EQUIDMENT		
110-1320-474330-0	PROPERTY & EQUIPMENT CITY ADMINISTRATOR OFFICE EQUIPMENT	500.00	500.00
110-1320-474330-0	TOTAL:	<b>500.00</b>	<b>500.00</b>
	IOIAL.	300.00	300.00
	OTHER EXPENSES		
	TOTAL CITY ADMINISTRATOR	251,326.00	266,652.00
	TOTAL EXECUTIVE BODY:	325,416.00	341,742.00
	FINANCIAL ADMINISTRATION		
	FINANCE		
	SALARIES		
110-1510-410101-0	FINANCE SALARIES NON UNIFORMED	194,412.00	204,711.00
110-1510-410190-0	FINANCE ANNUAL SICK LEAVE	3,250.00	4,500.00
110-1510-413020-0	FINANCE OVERTIME	250.00	250.00
	TOTAL:	197,912.00	209,461.00
	BENEFITS		
110-1510-421001-0	FINANCE MEDICAL INSURANCE	52,529.00	52,832.00
110-1510-421050-0	FINANCE LIFE INSURANCE	631.00	486.00
110-1510-422001-0	FINANCE FICA EXPENSES	15,140.00	16,024.00
	TOTAL:	68,300.00	69,342.00
	PURCHASED PROFESSIONAL & TECHNICAL SERVICES		
110-1510-431010-0	FINANCE CONTRACT SERVICES	6,500.00	8,500.00
110-1510-432010-0	FINANCE TRAINING	250.00	250.00
110-1510-433035-0	FINANCE FINANCIAL CONSULTANT	1,000.00	1,000.00
110-1510-433062-0	FINANCE LEGAL FEES	1,000.00	1,000.00
110-1510-434010-0	FINANCE TECHNICAL SERVICES	2,500.00	2,500.00
110-1510-434048-0	FINANCE SERVICE OFFICE EQUP	3,500.00	3,500.00
	TOTAL:	14,750.00	16,750.00
	OTHER SERVICES		
110-1510-452035-0	FINANCE SURETY BONDS	4,500.00	4,500.00
	TOTAL:	4,500.00	4,500.00
	SUPPLIES & UTILITIES		
110-1510-461010-0	FINANCE OPERATING SUPPLIES	2,000.00	2,000.00
110-1510-461016-0	FINANCE FEDERAL EXPRESS	500.00	500.00
	TOTAL:	2,500.00	2,500.00
	PROPERTY & EQUIPMENT		
110-1510-474010-0	FINANCE COMPUTER UPGRADES	1,000.00	1,000.00
110-1510-474330-0	FINANCE OFFICE EQUIPMENT	1,000.00	1,000.00
	TOTAL:	2,000.00	2,000.00
	EXPENSES		
110-1510-480010-0	FINANCE MISC EXPENSES	500.00	500.00
110-1510-480050-0	FINANCE ASSOCIATION DUES	200.00	200.00
110 1310 100030 0	TOTAL:	700.00	700.00
	DEDT SEDVICES		
110-1510-490101-0	<i>DEBT SERVICES</i> FINANCE BANK CHARGES FOR SERVICES	2,000.00	12,000.00
110-1310-490101-0	TOTAL:	2,000.00 2,000.00	12,000.00 12,000.00
	TOTAL.	2,000.00	12,000.00
	TOTAL FINANCE	292,662.00	317,253.00
	INDEPENDENT AUDIT		
	SALARIES		
110-1513-433036-0	INDEPENDENT AUDIT INDEPENDENT AUDIT EXP	65,000.00	65,000.00
	TOTAL:	65,000.00	65,000.00
	TOTAL INDEPENDENT AUDIT	65,000.00	65,000.00

TAX ADMINISTRATION SALARIES

	CITY OF WILKES-BARRE		
GL	Budget	<u>2021</u> Budget	2022 Budget
Number	Item	Amount	Amount
110-1515-410101-0 110-1515-410190-0	TAX ADMINISTRATION SALARIES NON UNIFORMED TAX ADMINISTRATION ANNUAL SICK LEAVE	157,708.00 3,500.00	162,442.00 4,500.00
110-1515-410190-0	TAX ADMINISTRATION ANNUAL SICK LEAVE TAX ADMINISTRATION OVERTIME	500.00	500.00
110-1515-413026-0	TAX ADMINISTRATION OVERTIME TAX ADMINISTRATION OVERTIME SPECIAL EVENTS	500.00	500.00
110-1313-413020-0	TOTAL:	162,208.00	167,942.00
	TOTAL	102,200.00	107,542.00
	BENEFITS		
110-1515-421001-0	TAX ADMINISTRATION MEDICAL INSURANCE	34,494.00	34,692.00
110-1515-421050-0	TAX ADMINISTRATION LIFE INSURANCE	631.00	486.00
110-1515-422001-0	TAX ADMINISTRATION FICA EXPENSES	12,409.00	12,848.00
	TOTAL:	47,534.00	48,026.00
	DVD CVI A CED DD CEECCA CVI A SECURIVICA A CEDIVICES		
110 1515 421010 0	PURCHASED PROFESSIONAL & TECHNICAL SERVICES TAX ADMINISTRATION CONTRACT SERVICES	37,000,00	45 000 00
110-1515-431010-0 110-1515-431021-0	TAX ADMINISTRATION CONTRACT SERVICES TAX ADMINISTRATION MERCANTILE TAX ADMIN	27,000.00 5,063.00	45,000.00 11,125.00
110-1515-431021-0	TAX ADMINISTRATION MERCANTILE TAX ADMIN TAX ADMINISTRATION BUSINESS PRIV TAX AD	2,250.00	5,000.00
110-1515-431025-0	TAX ADMINISTRATION BUSINESS FRIVE TAX AD  TAX ADMINISTRATION EMERGENCY SERVICES TAX AD	20,500.00	22,000.00
110-1515-431026-0	TAX ADMINISTRATION EARNED INCOME TAX	207,200.00	224,500.00
110-1515-432010-0	TAX ADMINISTRATION TRAINING	1,000.00	1,000.00
110-1515-434010-0	TAX ADMINISTRATION TECHNICAL SERVICES	2,000.00	2,500.00
110-1515-434048-0	TAX ADMINISTRATION SERVICE OFFICE EQUIPMENT	3,500.00	3,500.00
	TOTAL:	268,513.00	314,625.00
	RENTALS		
110-1515-444202-0	TAX ADMINISTRATION OFFICE EQUIPMENT RENTAL	3,500.00	3,500.00
	TOTAL:	3,500.00	3,500.00
	OTHER CERVICES		
110-1515-452035-0	OTHER SERVICES TAX ADMINISTRATION SURETY BONDS	3,500.00	3,500.00
110-1515-452055-0	TAX ADMINISTRATION SURETT BONDS TAX ADMINISTRATION PRINTING	500.00	500.00
110-1313-433013-0	TOTAL:	4,000.00	4,000.00
	TOTAL	1,000.00	1,000.00
	SUPPLIES & UTILITIES		
110-1515-461010-0	TAX ADMINISTRATION OPERATING SUPPLIES	6,000.00	6,500.00
110-1515-461015-0	TAX ADMINISTRATION POSTAGE	30,000.00	30,000.00
	TOTAL:	36,000.00	36,500.00
	DD O DUDGEV A TOVERNATIVE		
	PROPERTY & EQUIPMENT		
	OTHER EXPENSES		
110-1515-480011-0	TAX ADMINISTRATION BAD DEBT EXPENSES	3,000.00	3,000.00
110 1313 100011 0	TOTAL:	3,000.00	3,000.00
		-,	.,
	TOTAL TAX ADMINISTRATION	524,755.00	577,593.00
	PURCHASING		
110 1510 410101 0	SALARIES  NUMBER AND COLUMN ADVICE NON LINUE OF MEDICAL COLUMN ADVICE NON LINUE COLUMN ADVICE NON LINUE OF MEDICAL COLUMN ADVICE NON LINUE COLUMN ADVICE NON LINU	62.054.00	65.770.00
110-1518-410101-0	PURCHASING SALARIES NON UNIFORMED	63,854.00	65,770.00
	TOTAL:	63,854.00	65,770.00
	BENEFITS		
110-1518-421001-0	PURCHASING MEDICAL INSURANCE	1,050.00	1,084.00
110-1518-421020-0	PURCHASING MEDICAL BUYOUT	3,600.00	3,600.00
110-1518-421050-0	PURCHASING LIFE INSURANCE	210.00	162.00
110-1518-422001-0	PURCHASING FICA EXPENSES	5,160.00	5,307.00
	TOTAL:	10,020.00	10,153.00
	PURCHASED PROFESSIONAL & TECHNICAL SERVICES		
110-1518-431010-0	PURCHASING CONTRACT SERVICES	500.00	500.00
	TOTAL:	500.00	500.00
	OTHER SERVICES		
110 1518 455015 0	OTHER SERVICES PURCHASING PRINTING	500.00	500.00
110-1518-455015-0	TOTAL:	500.00 500.00	500.00 500.00
	TOTAL.	300.00	300.00
	SUPPLIES & UTILITIES		
110-1518-461010-0	PURCHASING OPERATING SUPPLIES	500.00	750.00
	TOTAL:	500.00	750.00

GL Number	Budget   tem	2021 Budget Amount	2022 Budget Amount
110-1518-474080-0 110-1518-474330-0	PROPERTY & EQUIPMENT PURCHASING VEHICLE MAINTENANCE PURCHASING OFFICE EQUIPMENT TOTAL:	0.00 1,000.00 <b>1,000.00</b>	1,000.00 1,000.00 <b>2,000.00</b>
110-1518-490050-0	DEBT SERVICES PURCHASING LEASE PAYMENTS TOTAL:	6,000.00 <b>6,000.00</b>	5,400.00 <b>5,400.00</b>
	TOTAL PURCHASING	82,374.00	85,073.00
110-1521-410101-0 110-1521-410190-0	CITY CONTROLLER SALARIES OFFICE OF THE CONTROLLER SALARIES NON UNIFORMED OFFICE OF THE CONTROLLER ANNUAL SICK LEAVE TOTAL:	190,013.00 2,500.00 <b>192,513.00</b>	195,715.00 3,000.00 <b>198,715.00</b>
110-1521-421001-0 110-1521-421050-0 110-1521-422001-0	BENEFITS OFFICE OF THE CONTROLLER MEDICAL INSURANCE OFFICE OF THE CONTROLLER LIFE INSURANCE OFFICE OF THE CONTROLLER FICA EXPENSES TOTAL:	69,209.00 631.00 14,727.00 <b>84,567.00</b>	69,780.00 486.00 15,202.00 <b>85,468.00</b>
110-1521-432010-0	PURCHASED PROFESSIONAL & TECHNICAL SERVICES OFFICE OF THE CONTROLLER TRAINING TOTAL:	300.00 <b>300.00</b>	300.00 <b>300.00</b>
110-1521-450015-0 110-1521-452035-0 110-1521-458010-0	OTHER SERVICES OFFICE OF THE CONTROLLER PUBLICATIONS OFFICE OF THE CONTROLLER SURETY BONDS OFFICE OF THE CONTROLLER TRAVEL EXPENSES TOTAL:	200.00 100.00 1,500.00 <b>1,800.00</b>	200.00 100.00 1,500.00 <b>1,800.00</b>
110-1521-461010-0	SUPPLIES & UTILITIES OFFICE OF THE CONTROLLER OPERATING SUPPLIES TOTAL:	750.00 <b>750.00</b>	750.00 <b>750.00</b>
110-1521-480050-0	OTHER EXPENSES OFFICE OF THE CONTROLLER ASSOCIATION DUES TOTAL:	500.00 <b>500.00</b>	500.00 <b>500.00</b>
	TOTAL CITY CONTROLLER	280,430.00	287,533.00
	TOTAL FINANCIAL ADMINISTRATION	1,245,221.00	1,332,452.00
110-1530-410101-0 110-1530-410190-0 110-1530-413026-0 110-1530-413036-0	LAW SALARIES BUREAU OF LAW SALARIES NON UNIFORMED BUREAU OF LAW ANNUAL SICK LEAVE BUREAU OF LAW OVERTIME SPECIAL EVENTS BUREAU OF LAW DOUBLETIME SPECIAL EVENTS TOTAL:	186,127.00 1,000.00 150.00 300.00 <b>187,577.00</b>	191,712.00 2,500.00 150.00 300.00 <b>194,662.00</b>
110-1530-421001-0 110-1530-421050-0 110-1530-422001-0	BENEFITS BUREAU OF LAW MEDICAL INSURANCE BUREAU OF LAW LIFE INSURANCE BUREAU OF LAW FICA EXPENSES TOTAL:	51,068.00 631.00 14,350.00 <b>66,049.00</b>	51,518.00 486.00 14,892.00 <b>66,896.00</b>
110-1530-432010-0 110-1530-433061-0 110-1530-433062-0 110-1530-434048-0	PURCHASED PROFESSIONAL & TECHNICAL SERVICES BUREAU OF LAW TRAINING BUREAU OF LAW LAWLSUIT SETTLEMENTS BUREAU OF LAW LEGAL FEES LEGAL SERVICE OFFICE EQUP TOTAL:	500.00 25,000.00 1,000.00 3,500.00 <b>30,000.00</b>	500.00 25,000.00 1,000.00 3,500.00 <b>30,000.00</b>
110-1530-450015-0	OTHER SERVICES BUREAU OF LAW PUBLICATIONS	200.00	200.00

### LAW WEST LAW  ### LAW WEST LAW  ### LAW OPERATING SUPPLIES  ### PENSES  ### F LAW ASSOCIATION DUES  ### F LAW LEGAL FILING FEES  ### ### LAW LEGAL FILING FEES  ### LAW ASSOCIATION DUES  ### LA		306,058.00 190,801.00 190,801.00 190,801.00 14,596.00 65,000.00
& UTILITIES F LAW OPERATING SUPPLIES  PENSES F LAW ASSOCIATION DUES F LAW LEGAL FILING FEES  W  EL ADMINISTRATION  ESOURCES SALARIES NON UNIFORMED  ESOURCES LIFE INSURANCE ESOURCES FICA EXPENSES ESOURCES UNEMPLOYMENT COMPENSATION  ED PROFESSIONAL & TECHNICAL SERVICES ESOURCES HUMAN RES-FLEX SPEN ACCT ESOURCES TRAINING	10,700.00  1,000.00  1,000.00  500.00  2,000.00  2,500.00  297,826.00  135,242.00  135,242.00  23,461.00  420.00  10,346.00  65,000.00	11,000.00 1,000.00 1,000.00 500.00 2,000.00 2,500.00 306,058.00  190,801.00 190,801.00 486.00 14,596.00 65,000.00
PENSES F LAW ASSOCIATION DUES F LAW LEGAL FILING FEES  W EL ADMINISTRATION ESOURCES SALARIES NON UNIFORMED ESOURCES LIFE INSURANCE ESOURCES FICA EXPENSES ESOURCES UNEMPLOYMENT COMPENSATION ED PROFESSIONAL & TECHNICAL SERVICES ESOURCES HUMAN RES-FLEX SPEN ACCT ESOURCES TRAINING	1,000.00 1,000.00 500.00 2,000.00 2,500.00 297,826.00  135,242.00 135,242.00 420.00 10,346.00 65,000.00	1,000.00 1,000.00 500.00 2,000.00 2,500.00 306,058.00 190,801.00 190,801.00 486.00 14,596.00 65,000.00
PENSES F LAW ASSOCIATION DUES F LAW LEGAL FILING FEES  W EL ADMINISTRATION ESOURCES SALARIES NON UNIFORMED ESOURCES LIFE INSURANCE ESOURCES FICA EXPENSES ESOURCES UNEMPLOYMENT COMPENSATION ED PROFESSIONAL & TECHNICAL SERVICES ESOURCES HUMAN RES-FLEX SPEN ACCT ESOURCES TRAINING	1,000.00  500.00 2,000.00 2,500.00  297,826.00  135,242.00  135,242.00  23,461.00 420.00 10,346.00 65,000.00	1,000.00  500.00 2,000.00 2,500.00  306,058.00  190,801.00 190,801.00  54,735.00 486.00 14,596.00 65,000.00
F LAW ASSOCIATION DUES F LAW LEGAL FILING FEES  W  EL ADMINISTRATION  ESOURCES SALARIES NON UNIFORMED  ESOURCES LIFE INSURANCE ESOURCES FICA EXPENSES ESOURCES UNEMPLOYMENT COMPENSATION  ED PROFESSIONAL & TECHNICAL SERVICES ESOURCES CONTRACT SERVICES ESOURCES HUMAN RES-FLEX SPEN ACCT ESOURCES TRAINING	1,000.00  500.00 2,000.00 2,500.00  297,826.00  135,242.00  135,242.00  23,461.00 420.00 10,346.00 65,000.00	1,000.00  500.00 2,000.00 2,500.00  306,058.00  190,801.00 190,801.00  54,735.00 486.00 14,596.00 65,000.00
F LAW ASSOCIATION DUES F LAW LEGAL FILING FEES  W  EL ADMINISTRATION  ESOURCES SALARIES NON UNIFORMED  ESOURCES MEDICAL INSURANCE ESOURCES LIFE INSURANCE ESOURCES FICA EXPENSES ESOURCES UNEMPLOYMENT COMPENSATION  ED PROFESSIONAL & TECHNICAL SERVICES ESOURCES CONTRACT SERVICES ESOURCES HUMAN RES-FLEX SPEN ACCT ESOURCES TRAINING	500.00 2,000.00 2,500.00 297,826.00 135,242.00 135,242.00 23,461.00 420.00 10,346.00 65,000.00	500.00 2,000.00 <b>2,500.00</b> <b>306,058.00</b> 190,801.00 <b>190,801.00</b> 54,735.00 486.00 14,596.00 65,000.00
F LAW ASSOCIATION DUES F LAW LEGAL FILING FEES  W  EL ADMINISTRATION  ESOURCES SALARIES NON UNIFORMED  ESOURCES MEDICAL INSURANCE ESOURCES LIFE INSURANCE ESOURCES FICA EXPENSES ESOURCES UNEMPLOYMENT COMPENSATION  ED PROFESSIONAL & TECHNICAL SERVICES ESOURCES CONTRACT SERVICES ESOURCES HUMAN RES-FLEX SPEN ACCT ESOURCES TRAINING	2,000.00 2,500.00 297,826.00 135,242.00 135,242.00 23,461.00 420.00 10,346.00 65,000.00	2,000.00 2,500.00 306,058.00 190,801.00 190,801.00 54,735.00 486.00 14,596.00 65,000.00
EL ADMINISTRATION  ESOURCES SALARIES NON UNIFORMED  ESOURCES MEDICAL INSURANCE ESOURCES LIFE INSURANCE ESOURCES FICA EXPENSES ESOURCES UNEMPLOYMENT COMPENSATION  ED PROFESSIONAL & TECHNICAL SERVICES ESOURCES CONTRACT SERVICES ESOURCES HUMAN RES-FLEX SPEN ACCT ESOURCES TRAINING	2,000.00 2,500.00 297,826.00 135,242.00 135,242.00 23,461.00 420.00 10,346.00 65,000.00	2,000.00 2,500.00 306,058.00 190,801.00 190,801.00 54,735.00 486.00 14,596.00 65,000.00
EL ADMINISTRATION  ESOURCES SALARIES NON UNIFORMED  ESOURCES MEDICAL INSURANCE ESOURCES LIFE INSURANCE ESOURCES FICA EXPENSES ESOURCES UNEMPLOYMENT COMPENSATION  ED PROFESSIONAL & TECHNICAL SERVICES ESOURCES CONTRACT SERVICES ESOURCES HUMAN RES-FLEX SPEN ACCT ESOURCES TRAINING	2,500.00 297,826.00 135,242.00 135,242.00 23,461.00 420.00 10,346.00 65,000.00	2,500.00 306,058.00 190,801.00 190,801.00 54,735.00 486.00 14,596.00 65,000.00
EL ADMINISTRATION  ESOURCES SALARIES NON UNIFORMED  ESOURCES MEDICAL INSURANCE ESOURCES LIFE INSURANCE ESOURCES FICA EXPENSES ESOURCES UNEMPLOYMENT COMPENSATION  ED PROFESSIONAL & TECHNICAL SERVICES ESOURCES CONTRACT SERVICES ESOURCES HUMAN RES-FLEX SPEN ACCT ESOURCES TRAINING	297,826.00 135,242.00 135,242.00 23,461.00 420.00 10,346.00 65,000.00	306,058.00 190,801.00 190,801.00 54,735.00 486.00 14,596.00 65,000.00
EL ADMINISTRATION  ESOURCES SALARIES NON UNIFORMED  ESOURCES MEDICAL INSURANCE ESOURCES LIFE INSURANCE ESOURCES FICA EXPENSES ESOURCES UNEMPLOYMENT COMPENSATION  ED PROFESSIONAL & TECHNICAL SERVICES ESOURCES CONTRACT SERVICES ESOURCES HUMAN RES-FLEX SPEN ACCT ESOURCES TRAINING	135,242.00 135,242.00 23,461.00 420.00 10,346.00 65,000.00	190,801.00 190,801.00 54,735.00 486.00 14,596.00 65,000.00
ESOURCES SALARIES NON UNIFORMED  ESOURCES MEDICAL INSURANCE ESOURCES LIFE INSURANCE ESOURCES FICA EXPENSES ESOURCES UNEMPLOYMENT COMPENSATION  ED PROFESSIONAL & TECHNICAL SERVICES ESOURCES CONTRACT SERVICES ESOURCES HUMAN RES-FLEX SPEN ACCT ESOURCES TRAINING	23,461.00 420.00 10,346.00 65,000.00	54,735.00 486.00 14,596.00 65,000.00
ESOURCES SALARIES NON UNIFORMED  ESOURCES MEDICAL INSURANCE ESOURCES LIFE INSURANCE ESOURCES FICA EXPENSES ESOURCES UNEMPLOYMENT COMPENSATION  ED PROFESSIONAL & TECHNICAL SERVICES ESOURCES CONTRACT SERVICES ESOURCES HUMAN RES-FLEX SPEN ACCT ESOURCES TRAINING	23,461.00 420.00 10,346.00 65,000.00	54,735.00 486.00 14,596.00 65,000.00
ESOURCES MEDICAL INSURANCE ESOURCES LIFE INSURANCE ESOURCES FICA EXPENSES ESOURCES UNEMPLOYMENT COMPENSATION  ED PROFESSIONAL & TECHNICAL SERVICES ESOURCES CONTRACT SERVICES ESOURCES HUMAN RES-FLEX SPEN ACCT ESOURCES TRAINING	23,461.00 420.00 10,346.00 65,000.00	54,735.00 486.00 14,596.00 65,000.00
ESOURCES LIFE INSURANCE ESOURCES FICA EXPENSES ESOURCES UNEMPLOYMENT COMPENSATION  ED PROFESSIONAL & TECHNICAL SERVICES ESOURCES CONTRACT SERVICES ESOURCES HUMAN RES-FLEX SPEN ACCT ESOURCES TRAINING	23,461.00 420.00 10,346.00 65,000.00	54,735.00 486.00 14,596.00 65,000.00
ESOURCES LIFE INSURANCE ESOURCES FICA EXPENSES ESOURCES UNEMPLOYMENT COMPENSATION  ED PROFESSIONAL & TECHNICAL SERVICES ESOURCES CONTRACT SERVICES ESOURCES HUMAN RES-FLEX SPEN ACCT ESOURCES TRAINING	420.00 10,346.00 65,000.00	486.00 14,596.00 65,000.00
ESOURCES LIFE INSURANCE ESOURCES FICA EXPENSES ESOURCES UNEMPLOYMENT COMPENSATION  ED PROFESSIONAL & TECHNICAL SERVICES ESOURCES CONTRACT SERVICES ESOURCES HUMAN RES-FLEX SPEN ACCT ESOURCES TRAINING	420.00 10,346.00 65,000.00	486.00 14,596.00 65,000.00
ESOURCES LIFE INSURANCE ESOURCES FICA EXPENSES ESOURCES UNEMPLOYMENT COMPENSATION  ED PROFESSIONAL & TECHNICAL SERVICES ESOURCES CONTRACT SERVICES ESOURCES HUMAN RES-FLEX SPEN ACCT ESOURCES TRAINING	420.00 10,346.00 65,000.00	486.00 14,596.00 65,000.00
ESOURCES FICA EXPENSES ESOURCES UNEMPLOYMENT COMPENSATION  ED PROFESSIONAL & TECHNICAL SERVICES ESOURCES CONTRACT SERVICES ESOURCES HUMAN RES-FLEX SPEN ACCT ESOURCES TRAINING	10,346.00 65,000.00	14,596.00 65,000.00
ED PROFESSIONAL & TECHNICAL SERVICES ESOURCES CONTRACT SERVICES ESOURCES HUMAN RES-FLEX SPEN ACCT ESOURCES TRAINING		
ESOURCES CONTRACT SERVICES ESOURCES HUMAN RES-FLEX SPEN ACCT ESOURCES TRAINING	99,227.00	40.0
ESOURCES CONTRACT SERVICES ESOURCES HUMAN RES-FLEX SPEN ACCT ESOURCES TRAINING		134,817.00
ESOURCES CONTRACT SERVICES ESOURCES HUMAN RES-FLEX SPEN ACCT ESOURCES TRAINING		
ESOURCES TRAINING	30,000.00	30,000.00
	4,000.00	4,000.00
COTTO OTO I OTTI TITLE TO	1,000.00	1,000.00
ESOURCES ACTUARY SERVICES	13,000.00	13,000.00
ESOURCES DRUG TESTING	1,500.00	2,000.00
ESOURCES MEDICAL CONSULTANT	2,500.00	2,500.00
ESOURCES BACKGROUND CHECKS	1,000.00	500.00
ES SERVICE OFFICE EQUIP	· · · · · · · · · · · · · · · · · · ·	3,500.00
	30,300.00	56,500.00
		1,500.00
		200.00
ESOURCES TRAVEL EXPENSES		500.00
	2,200.00	2,200.00
ESOURCES OPERATING EXPENSES	· · · · · · · · · · · · · · · · · · ·	3,000.00
	3,000.00	3,000.00
ESOURCES OFFICE EQUIPMENT	1,000.00	1,000.00
	1,000.00	1,000.00
PENSES		
	300.00	300.00
	300.00	300.00
	ESOURCES BACKGROUND CHECKS ES SERVICE OFFICE EQUIP  ERVICES ESOURCES SURETY BONDS ESOURCES ADVERTISING ESOURCES TRAVEL EXPENSES  & UTILITIES ESOURCES OPERATING EXPENSES  Y & EQUIPMENT ESOURCES OFFICE EQUIPMENT  EXPENSES ESOURCES ASSOCIATION DUES	ES SERVICE OFFICE EQUIP  3,500.00  56,500.00  ERVICES  ESOURCES SURETY BONDS ESOURCES ADVERTISING 200.00 ESOURCES TRAVEL EXPENSES 500.00 2,200.00  & UTILITIES ESOURCES OPERATING EXPENSES 3,000.00  Y & EQUIPMENT ESOURCES OFFICE EQUIPMENT 1,000.00 1,000.00  EXPENSES ESOURCES ASSOCIATION DUES 3,000.00

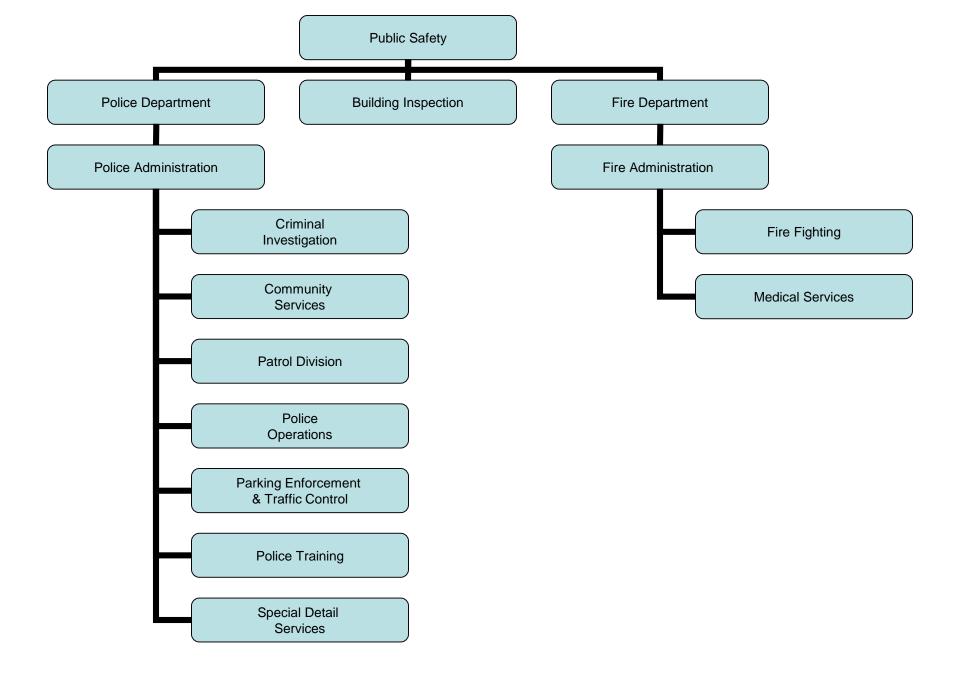
GL	CITY OF WILKES-BARRE Budget	2021 Budget	2022 Budget
Number 110-1910-422001-0	PLANNING & ZONING FICA EXPENSES TOTAL:	Amount 6,946.00 18,654.00	Amount 7,223.00 18,949.00
110-1910-431011-0 110-1910-432010-0 110-1910-433062-0 110-1910-434048-0 110-1910-434055-0	PURCHASED PROFESSIONAL & TECHNICAL SERVICES PLANNING & ZONING ADMINISTRATION FEE PLANNING & ZONING TRAINING PLANNING & ZONING LEGAL FEES PLANNING & ZONING SERV OFFICE EQUIP PLANNING & ZONING STENOGRAPHER TOTAL:	1,500.00 100.00 18,000.00 7,000.00 2,500.00 <b>29,100.00</b>	1,200.00 100.00 18,000.00 7,000.00 2,500.00 <b>28,800.00</b>
110-1910-454000-0 110-1910-455015-0	OTHER SERVICES PLANNING & ZONING ADVERTISING PLANNING & ZONING PRINTING TOTAL:	8,000.00 700.00 <b>8,700.00</b>	8,000.00 750.00 <b>8,750.00</b>
110-1910-461010-0	SUPPLIES & UTILITIES PLANNING & ZONING OPERATING SUPPLIES TOTAL:	1,000.00 <b>1,000.00</b>	1,000.00 <b>1,000.00</b>
110-1910-474080-0	PROPERTY & EQUIPMENT PLANNING & ZONING VEHICLE MAINTENANCE TOTAL:	0.00 <b>0.00</b>	500.00 <b>500.00</b>
110-1910-490050-0	OTHER EXPENSES  DEBT SERVICES PLANNING & ZONING LEASE PAYMENTS TOTAL:	3,800.00 <b>3,800.00</b>	3,300.00 <b>3,300.00</b>
	TOTAL PLANNING & ZONING	152,055.00	155,719.00
110-1920-410101-0 110-1920-413020-0	DATA PROCESSING SALARIES DATA PROCESSING SALARIES NON UNIFORMED DATA PROCESSING OVERTIME TOTAL: BENEFITS	129,858.00 500.00 <b>130,358.00</b>	133,754.00 500.00 <b>134,254.00</b>
110-1920-421001-0 110-1920-421050-0 110-1920-422001-0	DATA PROCESSING MEDICAL INSURANCE DATA PROCESSING LIFE INSURANCE DATA PROCESSING FICA EXPENSES TOTAL:	31,710.00 420.00 10,005.00 <b>42,135.00</b>	31,903.00 324.00 10,270.00 <b>42,497.00</b>
110-1920-431010-0 110-1920-432010-0 110-1920-433038-0 110-1920-434010-0	PURCHASED PROFESSIONAL & TECHNICAL SERVICES DATA PROCESSING CONTRACT SERVICES DATA PROCESSING TRAINING DATA PROCESSING COMPUTER CONSULTANT DATA PROCESSING TECHNICAL SERVICES TOTAL:	5,000.00 2,500.00 1,000.00 90,000.00 <b>98,500.00</b>	5,000.00 2,500.00 1,000.00 90,000.00 <b>98,500.00</b>
	OTHER SERVICES		
110-1920-461010-0	SUPPLIES & UTILITIES DATA PROCESSING OPERATING SUPPLIES TOTAL:	3,500.00 <b>3,500.00</b>	5,000.00 <b>5,000.00</b>
110-1920-474010-0	PROPERTY & EQUIPMENT DATA PROCESSING COMPUTER UPGRADES TOTAL:	5,000.00 <b>5,000.00</b>	10,000.00 <b>10,000.00</b>
110-1920-480090-0	OTHER EXPENSES  DATA PROCESSING COMPUTER LICENSING FEE TOTAL:	16,050.00 <b>16,050.00</b>	20,000.00 <b>20,000.00</b>
110-1920-490050-0	DEBT SERVICES  DATA PROCESSING LEASE PAYMENTS  TOTAL:	10,307.00 <b>10,307.00</b>	0.00 <b>0.00</b>

GL Number	Budget   Item	2021 Budget Amount	2022 Budget Amount
	TOTAL DATA PROCESSING	305,850.00	310,251.00
	WORKMENS COMPENSATION		
110 1020 426001 0	BENEFITS	200 000 00	200 000 00
110-1930-426001-0 110-1930-426010-0	WORKMANS COMPENSATION WORKMNS COMP CUR YR CLAIM WORKMANS COMPENSATION WORKMNS COMP PRIOR YR CLA	300,000.00 1,000,000.00	300,000.00 1,000,000.00
110-1930-426080-0	WORKMANS COMPENSATION EXCESS INSURANCE	110,000.00	150,000.00
	TOTAL:	1,410,000.00	1,450,000.00
	PURCHASED PROFESSIONAL & TECHNICAL SERVICES		
110-1930-431011-0	WORKMANS COMPENSATION ADMINISTRATION FEE	72,900.00	70,800.00
110-1930-431080-0 110-1930-432010-0	WORKMANS COMPENSATION SELF INSURANCE ASMNT WORKMANS COMPENSATION TRAINING	75,000.00 7,500.00	65,000.00 7,500.00
110-1930-433062-0	WORKMANS COMPENSATION LEGAL FEES	5,000.00	5,000.00
	TOTAL:	160,400.00	148,300.00
	TOTAL WORKMANS COMPENSATION	1,570,400.00	1,598,300.00
	GENERAL GOVERNMENT- INCLUDING BUILDINGS AND PLANT		
110-1940-410101-0	SALARIES GENERAL BUILDING & PLANT SALARIES NON UNIFORMED	33,652.00	34,663.00
110-1940-412040-0	GENERAL BUILDING & PLANT TEMPORARY	20,000.00	20,000.00
110-1940-413020-0	GENERAL BUILDING & PLANT OVERTIME	3,000.00	3,000.00
110-1940-413030-0	GENERAL BUILDING & PLANT DOUBLETIME	1,000.00	1,000.00
	TOTAL:	57,652.00	58,663.00
	BENEFITS		• • • • • • • • • • • • • • • • • • • •
110-1940-421001-0 110-1940-421010-0	GENERAL BUILDING & PLANT MEDICAL INSURANCE GENERAL BUILDING & PLANT MEDICAL INSURANCE-FORMER	20,212.00	20,339.00
110-1940-421010-0	GENERAL BUILDING & PLANT MEDICAL INSURANCE-FORMER GENERAL BUILDING & PLANT MEDICAL BUYOUT	1,308,330.00 29,760.00	727,999.00 0.00
110-1940-421021-0	GENERAL BUILDING & PLANT MEDICAL BUYOUT-FORMER	0.00	26,160.00
110-1940-421050-0	GENERAL BUILDING & PLANT LIFE INSURANCE	210.00	162.00
110-1940-421051-0	GENERAL BUILDING & PLANT LIFE INSURANCE-FORMER	30,000.00	30,000.00
110-1940-422001-0	GENERAL BUILDING & PLANT FICA EXPENSES	4,410.00	4,488.00
110-1940-429040-0	GENERAL BUILDING & PLANT CNTRB NU PENSION TOTAL:	2,531,905.00 <b>3,924,827.00</b>	2,197,841.00 <b>3,006,989.00</b>
	PURCHASED PROFESSIONAL & TECHNICAL SERVICES		
110-1940-431010-0	GENERAL BUILDING & PLANT CONTRACT SERVICES	50,000.00	50,000.00
110-1940-433057-0	GENERAL BUILDING & PLANT ENGINEERING SERVICES	20,000.00	20,000.00
110-1940-433060-0	GENERAL BUILDING & PLANT LABOR RELATIONS LEGAL	30,000.00	30,000.00
110-1940-433062-0 110-1940-434014-0	GENERAL BUILDING & PLANT LEGAL FEES GENERAL BUILDING & PLANT MAINTENANCE AGREEMENT	5,000.00 65,000.00	5,000.00 65,000.00
110-1940-434048-0	GENERAL BUILDING & PLANT SERVICE OFFICE EQUIP	10,000.00	10,000.00
110 15 10 15 10 10 0	TOTAL:	180,000.00	180,000.00
	OTHER PURCHASED SERVICES		
110-1940-452000-0	GENERAL BUILDING & PLANT INS, OTHER THAN EMP BENEF	520,000.00	700,000.00
110-1940-452010-0	GENERAL BUILDING & PLANT MINE SUBSIDENCE INS.	200.00	200.00
110-1940-452020-0 110-1940-452040-0	GENERAL BUILDING & PLANT FLOOD INSURANCE GENERAL BUILDING & PLANT INSURANCE CLAIMS	15,000.00 90,000.00	16,000.00 100,000.00
110-1940-452040-0	GENERAL BUILDING & PLANT COMMUNICATIONS	50,000.00	52,000.00
110-1940-453001-0	GENERAL BUILDING & PLANT CELL PHONE STIPEND	10,000.00	10,000.00
	TOTAL:	685,200.00	878,200.00
	SUPPLIES & UTILITIES		
110-1940-460010-0	GENERAL BUILDING & PLANT OPERATING EXPENSES	25,000.00	50,000.00
110-1940-462010-0 110-1940-462600-0	GENERAL BUILDING & PLANT BUILDING UTILITIES GENERAL BUILDING & PLANT PETROLEUM	45,000.00 2,500.00	40,000.00 2,500.00
11U-174U-40Z0UU-U	TOTAL:	72,500.00	92,500.00
	PROPERTY		
110-1940-472000-0	GENERAL BUILDING & PLANT BUILDINGS	0.00	200,000.00
110-1940-472010-0	GENERAL BUILDING & PLANT CAPITAL IMPROVEMENTS	25,000.00 25,000.00	250,000.00
	TOTAL:	25,000.00	450,000.00

OTHER EXPENSES

	CITY OF WILKES-BARRE	2021	2022
GL	Budget	Budget	Budget
Number	Item	Amount	Amount
	TOTAL MISC. GENERAL GOVERNMENT	4,945,179.00	4,666,352.00
	TOTAL OTHER GOVERNMENT	6,973,484.00	6,730,622.00
	TOTAL GENERAL GOVERNMENT	9,512,406.00	9,441,782.00
	TOTAL GENERAL GOVERNMENT	7,512,400.00	7,441,702.00

# PUBLIC SAFETY



	CITY OF WILKES-BARRE		
GL	Budget	2021 Budget	2022 Budget
Number	Item	Amount	Amount
	PUBLIC SAFETY		
	POLICE ADMINISTRATION		
	POLICE ADMINISTRATION		
110 2110 410101 0	SALARIES  POLICIE A DIVIDUCED A THONICA LA PRECINONA PRECINONA PRECINONA PROPERTIES DE LA PRECINONA PROPERTIES	51 0 <b>52</b> 00	52 (04 00
110-2110-410101-0	POLICE ADMINISTRATION SALARIES NON UNIFORMED	51,072.00	52,604.00
110-2110-410102-0	POLICE ADMINISTRATION SALARIES UNIFORMED	180,300.00	188,777.00
110-2110-410150-0	POLICE ADMINISTRATION LONGEVITY POLICE ADMINISTRATION ACT 120	23,805.00	24,979.00
110-2110-410175-0 110-2110-410180-0	POLICE ADMINISTRATION ACT 120 POLICE ADMINISTRATION HOLIDAY PAY	3,000.00	3,000.00
110-2110-410180-0	POLICE ADMINISTRATION HOLIDAY PAY POLICE ADMINISTRATION ANNUAL SICK LEAVE	14,130.00 5,000.00	14,799.00 5,500.00
110-2110-413020-0	POLICE ADMINISTRATION OVERTIME	0.00	250.00
110-2110-413020-0	TOTAL:	277,307.00	289,909.00
	IVIAL.	277,307.00	209,909.00
	BENEFITS		
110-2110-421001-0	POLICE ADMINISTRATION MEDICAL INSURANCE	75,229.00	78,365.00
110-2110-421010-0	POLICE ADMINISTRATION MEDICAL INSURANCE-FORMER	457,515.00	589,665.00
110-2110-421020-0	POLICE ADMINISTRATION MEDICAL BUYOUT	36,000.00	0.00
110-2110-421021-0	POLICE ADMINISTRATION MEDICAL BUYOUT-FORMER	0.00	36,000.00
110-2110-421050-0	POLICE ADMINISTRATION LIFE INSURANCE	2,593.00	2,136.00
110-2110-421051-0	POLICE ADMINISTRATION LIFE INSURANCE-FORMER	22,000.00	25,000.00
110-2110-422001-0	POLICE ADMINISTRATION FICA EXPENSES	7,187.00	8,000.00
110-2110-429020-0	POLICE ADMINISTRATION CNTRB OLD POLICE PENSION	1,310,959.00	1,434,903.00
110-2110-429030-0	POLICE ADMINISTRATION CNTRB NEW POLICE PENSION	1,489,218.00	1,202,679.00
	TOTAL:	3,400,701.00	3,376,748.00
		-, -, -	-,,
	PURCHASED PROFESSIONAL & TECHNICAL SERVICES		
110-2110-431010-0	POLICE ADMINISTRATION CONTRACT SERVICES	1,000.00	1,000.00
110-2110-431040-0	POLICE ADMINISTRATION CIVIL SERVICE TESTING	0.00	7,000.00
110-2110-431041-0	POLICE ADMINISTRATION PROMOTION TESTING	8,500.00	8,500.00
110-2110-432010-0	POLICE ADMINISTRATION TRAINING	1,000.00	1,000.00
110-2110-433060-0	POLICE ADMINISTRATION LABOR RELATIONS LEGAL	20,000.00	50,000.00
110-2110-434048-0	POLICE SERVICE OFFICE EQUIPMENT	3,500.00	3,500.00
	TOTAL:	34,000.00	71,000.00
	OTHER SERVICES		
110-2110-458010-0	POLICE ADMINISTRATION TRAVEL EXPENSES	500.00	500.00
	TOTAL:	500.00	500.00
	SUPPLIES & UTILITIES		
110-2110-461018-0	POLICE ADMINISTRATION AMMUNITION/RANGE SUPPLIES	10,000.00	10,000.00
110-2110-461020-0	POLICE ADMINISTRATION CLOTHING ALLOWANCE	1,350.00	1,500.00
110-2110-464001-0	POLICE ADMINISTRATION EDUCATIONAL BOOKS	250.00	250.00
	TOTAL:	11,600.00	11,750.00
	DRODERWY & COMPLETE		
110 2110 474220 0	PROPERTY & EQUIPMENT	1.500.00	1.500.00
110-2110-474330-0	POLICE ADMINISTRATION OFFICE EQUIPMENT	1,500.00	1,500.00
	TOTAL:	1,500.00	1,500.00
	OTHER EXPENSES		
110-2110-480050-0	POLICE ADMINISTRATION ASSOCIATION DUES	500.00	500.00
110-2110-480030-0	TOTAL:	500.00 500.00	<b>500.00</b>
	IOIAL:	300.00	300.00
	TOTAL POLICE ADMINISTRATION	3,726,108.00	3,751,907.00
	TOTAL TOLICE ADMINISTRATION	3,720,100.00	3,731,707.00
	CRIMINAL INVESTIGATION		
	SALARIES		
110-2121-410102-0	CRIMINAL INVESTIGATION SALARIES UNIFORMED	831,354.00	856,296.00
110-2121-410150-0	CRIMINAL INVESTIGATION LONGEVITY	88,674.00	75,622.00
110-2121-410160-0	CRIMINAL INVESTIGATION PAY DIFFERENTIAL	3,250.00	4,000.00
110-2121-410170-0	CRIMINAL INVESTIGATION COURT PAY	3,500.00	6,000.00
110-2121-410175-0	CRIMINAL INVESTIGATION ACT 120	16,500.00	16,500.00
110-2121-410180-0	CRIMINAL INVESTIGATION HOLIDAY PAY	63,694.00	64,517.00
110-2121-410190-0	CRIMINAL INVESTIGATION HOLIDAT TAT	30,000.00	35,000.00
110-2121-413020-0	CRIMINAL INVESTIGATION OVERTIME	40,000.00	40,000.00
110-2121-413022-0	CRIMINAL INVESTIGATION OVERTIME - PATROL SWEEP	2,500.00	3,000.00
110-2121-413024-0	CRIMINAL INVESTIGATION OVERTIME SID	50,000.00	50,000.00
110-2121-413026-0	CRIMINAL INVESTIGATION SPECIAL EVENTS	2,500.00	2,500.00
110-2121-413030-0	CRIMINAL INVESTIGATION DOUBLETIME	1,000.00	1,000.00
	TOTAL:	1,132,972.00	1,154,435.00
	21	-,,- / =100	-,-0 ., .00.00

21

GL	CITY OF WILKES-BARRE  Budget	2021 Budget	2022 Budget
Number	Item	Amount	Amount
	BENEFITS		
110-2121-421001-0	CRIMINAL INVESTIGATION MEDICAL INSURANCE	325,282.00	323,543.00
110-2121-421050-0	CRIMINAL INVESTIGATION LIFE INSURANCE	10,742.00	8,388.00
110-2121-422001-0	CRIMINAL INVESTIGATION FICA EXPENSES	16,428.00	16,739.00
	TOTAL:	352,452.00	348,670.00
	PURCHASED PROFESSIONAL & TECHNICAL SERVICES		
110-2121-434010-0	CRIMINAL INVESTIGATION TECHNICAL SERVICES	4,000.00	4,000.00
	TOTAL:	4,000.00	4,000.00
	OTHER SERVICES		
110-2121-458010-0	CRIMINAL INVESTIGATION TRAVEL EXPENSES	1,500.00	1,500.00
	TOTAL:	1,500.00	1,500.00
	SUPPLIES & UTILITIES		
110-2121-461010-0	CRIMINAL INVESTIGATION OPERATING SUPPLIES	4,000.00	4,000.00
110-2121-461020-0	CRIMINAL INVESTIGATION CLOTHING ALLOWANCE	7,425.00	9,350.00
	TOTAL:	11,425.00	13,350.00
	PROPERTY & EQUIPMENT		
	OTHER EXPENSES		
110-2121-480050-0	CRIMINAL INVESTIGATION ASSOCIATION DUES	0.00	250.00
	TOTAL:	0.00	250.00
110 2121 400050 0	DEBT SERVICES	10.267.00	0.00
110-2121-490050-0	CRIMINAL INVESTIGATION LEASE PAYMENTS TOTAL:	19,367.00 <b>19,367.00</b>	0.00 <b>0.00</b>
	TOTAL CRIMINAL INVESTIGATION	1,521,716.00	1,522,205.00
	TOTAL CRIMINAL INVESTIGATION	1,321,710.00	1,322,203.00
	COMMUNITY SERVICES SALARIES		
110-2122-410102-0	COMMUNITY SERVICES SALARIES UNIFORMED	73,128.00	75,321.00
110-2122-410150-0	COMMUNITY SERVICES LONGEVITY	9,507.00	9,792.00
110-2122-410160-0	COMMUNITY SERVICES PAY DIFFERENTIAL	500.00	500.00
110-2122-410170-0	COMMUNITY SERVICES COURT PAY	2,000.00	2,000.00
110-2122-410175-0	COMMUNITY SERVICES ACT 120	1,500.00	1,500.00
110-2122-410180-0	COMMUNITY SERVICES HOLIDAY PAY	5,721.00	5,892.00
110-2122-413022-0	COMMUNITY SERVICES OVERTIME PATROL SWEEPS	5,000.00	5,000.00
110-2122-413024-0	COMMUNITY SERVICES OVERTIME SID	5,000.00	5,000.00
110-2122-413026-0	COMMUNITY SERVICES OVERTIME SPECIAL EVENTS	1,000.00	1,000.00
	TOTAL:	103,356.00	106,005.00
110 2122 421001 0	BENEFITS	21 101 00	22 (40 00
110-2122-421001-0	COMMUNITY SERVICES MEDICAL INSURANCE	31,191.00	32,640.00
110-2122-421050-0 110-2122-422001-0	COMMUNITY SERVICES LIFE INSURANCE COMMUNITY SERVICES FICA EXPENSES	965.00 1,499.00	765.00 1,537.00
110-2122-422001-0	TOTAL:	33,655.00	34,942.00
	PURCHASED PROFESSIONAL & TECHNICAL SERVICES		
	RENTALS		
	OTHER SERVICES		
	SUPPLIES & UTILITIES		
110-2122-461020-0	COMMUNITY SERVICES CLOTHING ALLOWANCE	675.00	850.00
0.10 <b>2</b> 0 V	TOTAL:	675.00	850.00
	PROPERTY & EQUIPMENT		
	OTHER EXPENSES		
	TOTAL COMMUNITY SERVICES	137,686.00	141,797.00
	IIII OOMAAA DAN IIOMA	107,000,00	2.25/7/100

	CITY OF WILKES-BARRE		
GL	Budget	2021 Budget	2022 Budget
Number	ttem	Amount	Amount
110 2122 410102 0	SALARIES  DATEOL DIVISION CALABIES LINIEODMED	4 929 245 00	5 122 240 00
110-2123-410102-0 110-2123-410150-0	PATROL DIVISION SALARIES UNIFORMED PATROL DIVISION LONGEVITY	4,828,245.00 236,849.00	5,123,249.00 241,073.00
110-2123-410150-0	PATROL DIVISION LONGEVITI PATROL DIVISION PAY DIFFERENTIAL	55,000.00	55.000.00
110-2123-410170-0	PATROL DIVISION FAT DIFFERENTIAL PATROL DIVISION COURT PAY	75,000.00	75,000.00
110-2123-410170-0	PATROL DIVISION COURT FAT PATROL DIVISION ACT 120	99,000.00	102,000.00
110-2123-410173-0	PATROL DIVISION ACT 120 PATROL DIVISION HOLIDAY PAY	350,660.00	371,376.00
110-2123-410190-0	PATROL DIVISION ANNUAL SICK LEAVE	20,000.00	30,000.00
110-2123-410190-0	PATROL DIVISION OVERTIME	100,000.00	175,000.00
110-2123-413022-0	PATROL DIVISION OVERTIME PATROL SWEEPS	10,000.00	10,000.00
110-2123-413024-0	PATROL DIVISION OVERTIME SID	10,000.00	10,000.00
110-2123-413026-0	PATROL DIVISION OVERTIME SPECIAL EVENTS	15,000.00	15,000.00
110 2123 113020 0	TOTAL:	5,799,754.00	6,207,698.00
		2,,.	-,,
	BENEFITS		
110-2123-421001-0	PATROL DIVISION MEDICAL INSURANCE	1,616,760.00	1,752,143.00
110-2123-421020-0	PATROL DIVISION MEDICAL BUYOUT	7,200.00	3,600.00
110-2123-421050-0	PATROL DIVISION LIFE INSURANCE	59,140.00	48,285.00
110-2123-422001-0	PATROL DIVISION FICA EXPENSES	84,201.00	90,064.00
	TOTAL:	1,767,301.00	1,894,092.00
110 0100 100010 0	PURCHASED PROFESSIONAL & TECHNICAL SERVICES	2 000 00	2 000 00
110-2123-432010-0	PATROL DIVISION TRAINING	2,000.00	2,000.00
110-2123-432080-0	PATROL DIVISION K-9 MEDICAL	2,000.00	2,000.00
110-2123-433082-0	PATROL DIVISION DUI TESTING	30,000.00	30,000.00
110-2123-434010-0	PATROL DIVISION TECHNICAL SERVICES	3,500.00	5,000.00
	TOTAL:	37,500.00	39,000.00
	OTHER SERVICES		
110-2123-458010-0	PATROL DIVISION TRAVEL EXPENSES	2,000.00	2,000.00
110 2125 .50010 0	TOTAL:	2,000.00	2,000.00
		_,,,,,,,,	_,,
	SUPPLIES & UTILITIES		
110-2123-461010-0	PATROL DIVISION SUPPLIES	3,000.00	3,000.00
110-2123-461011-0	PATROL DIVISION K-9 SUPPLIES	3,000.00	1,000.00
110-2123-461020-0	PATROL DIVISION CLOTHING ALLOWANCE	46,350.00	50,000.00
110-2123-462600-0	PATROL DIVISION PETROLEUM	65,000.00	80,000.00
	TOTAL:	117,350.00	134,000.00
110 0100 454000 0	PROPERTY & EQUIPMENT	25 000 00	25,000,00
110-2123-474030-0	PATROL DIVISION OPERATING EQUIPMENT	25,000.00	25,000.00
110-2123-474080-0	PATROL DIVISION VEHICLE MAINTENANCE	70,000.00	70,000.00
110-2123-474130-0	PATROL DIVISION RADIO MAINTENANCE TOTAL:	2,000.00	2,000.00
	IOIAL:	97,000.00	97,000.00
	OTHER EXPENSES		
	DEBT SERVICES		
110-2123-490050-0	PATROL DIVISION LEASE PAYMENTS	106,000.00	84,019.00
110 2123 130030 0	TOTAL:	106,000.00	84,019.00
	101.12.	100,00000	01,015100
	TOTAL PATROL DIVISION	7,926,905.00	8,457,809.00
	POLICE OPERATIONS		
	SALARIES		
110-2124-410101-0	POLICE OPERATIONS SALARIES NON UNIFORMED	124,672.00	128,412.00
110-2124-410101-0	POLICE OPERATIONS SALARIES UNIFORMED	76,122.00	78,406.00
110-2124-410102-0	POLICE OPERATIONS LONGEVITY	6,851.00	7,841.00
110-2124-410160-0	POLICE OPERATIONS PAY DIFFERENTIAL	500.00	500.00
110-2124-410170-0	POLICE OPERATIONS COURT PAY	100.00	0.00
110-2124-410175-0	POLICE OPERATIONS ACT 120	1,500.00	1,500.00
110-2124-410180-0	POLICE OPERATIONS HOLIDAY PAY	5,744.00	5,971.00
110-2124-410190-0	POLICE OPERATIONS ANNUAL SICK LEAVE	2,500.00	3,000.00
110-2124-413020-0	POLICE OPERATIONS OVERTIME	200.00	0.00
110-2124-413022-0	POLICE OPERATIONS OVERTIME PATROL SWEEPS	200.00	0.00
110-2124-413024-0	POLICE OPERATIONS OVERTIME SID	200.00	0.00
110-2124-413026-0	POLICE OPERATIONS OVERTIME SPEC EVENTS	200.00	0.00
110-2124-413036-0	POLICE OPERATIONS DOUBLETIME SPEC EVENTS	100.00	0.00
	TOTAL:	218,889.00	225,630.00
	23		

23

	CITY OF WILKES-BARRE		
GL	Budget	2021 Budget	2022 Budget
Number	<u>Item</u>	Amount	Amount
	BENEFITS		
110-2124-421001-0	POLICE OPERATIONS MEDICAL INSURANCE	102,850.00	105,131.00
110-2124-421050-0	POLICE OPERATIONS LIFE INSURANCE	1,564.00	1,260.00
110-2124-422001-0	POLICE OPERATIONS FICA EXPENSES	11,903.00	12,000.00
	TOTAL:	116,317.00	118,391.00
	PURCHASED PROFESSIONAL & TECHNICAL SERVICES		
110-2124-431010-0	POLICE OPERATIONS CONTRACT SERVICES	45,000.00	45,000.00
110-2124-434010-0	POLICE OPERATIONS TECHNICAL SERVICES	0.00	1,000.00
	TOTAL:	45,000.00	46,000.00
	OTHER SERVICES		
110-2124-453000-0	POLICE COMMUNICATIONS	11,500.00	12,000.00
110-2124-455015-0	POLICE OPERATIONS PRINTING	250.00	250.00
	TOTAL:	11,750.00	12,250.00
110 2124 461010 0	SUPPLIES & UTILITIES  DOLLOGE OPERATIONS OPERATING CURPLIES	15 000 00	15 000 00
110-2124-461010-0 110-2124-461020-0	POLICE OPERATIONS OPERATING SUPPLIES POLICE OPERATIONS CLOTHING ALLOWANCE	15,000.00 675.00	15,000.00 850.00
110-2124-461020-0	POLICE OPERATIONS CLOTHING ALLOWANCE POLICE OPERATIONS BUILDING UTILITIES	50,000.00	50,000.00
110-2124-402010-0	TOTAL:	65,675.00	65,850.00
	101.121	00,070,000	00,000,000
	PROPERTY & EQUIPMENT		
110-2124-474030-0	POLICE OPERATIONS OPERATING EQUIPMENT	5,000.00	5,000.00
	TOTAL:	5,000.00	5,000.00
	OTHER EXPENSES		
	TOTAL POLICE OPERATIONS	462,631.00	473,121.00
	PARKING ENFORCEMENT & TRAFFIC CONTROL		
	SALARIES		
110-2130-410101-0	TRAFFIC CONTROL SALARIES NON UNIFORMED	178,259.00	152,574.00
110-2130-413020-0	TRAFFIC CONTROL OVERTIME	4,000.00	4,000.00
110-2130-413026-0	TRAFFIC CONTROL OT SPECIAL EVENTS	250.00	0.00
110-2130-413030-0	TRAFFIC CONTROL DOUBLETIME TOTAL:	500.00	0.00
	IOIAL:	183,009.00	156,574.00
	BENEFITS		
110-2130-421001-0	TRAFFIC CONTROL MEDICAL INSURANCE	76,173.00	104,367.00
110-2130-421020-0	TRAFFIC CONTROL MEDICAL INSURANCE BUYOUT	7,200.00	0.00
110-2130-421050-0	TRAFFIC CONTROL LIFE INSURANCE	1,057.00	756.00
110-2130-422001-0	TRAFFIC CONTROL FICA EXPENSES TOTAL:	14,551.00 <b>98,981.00</b>	11,978.00 <b>117,101.00</b>
	TOTAL.	70,701.00	117,101.00
	PURCHASED PROFESSIONAL & TECHNICAL SERVICES		
110-2130-431011-0	TRAFFIC CONTROL ENFORCEMENT ADMIN FEE	40,000.00	40,000.00
110-2130-434010-0	TRAFFIC CONTROL TECHNICAL SERVICES	0.00	1,000.00
	TOTAL:	40,000.00	41,000.00
	PURCHASES PROPERTY SERVICES		
110-2130-443000-0	TRAFFIC CONTROL REPAIR & MAINTENANCE SERV	96,000.00	100,000.00
	TOTAL:	96,000.00	100,000.00
	OTHER SERVICES		
110-2130-455015-0	TRAFFIC CONTROL PRINTING	1,000.00	1,000.00
110 2130 133013 0	TOTAL:	1,000.00	1,000.00
110 2120 460010 0	SUPPLIES & UTILITIES  TRAFFIC CONTROL OFFRATING EXPENSES	0.000.00	0.000.00
110-2130-460010-0		8,000.00	8,000.00
	TRAFFIC CONTROL CLOTHING ALLOWANCE	1 000 00	1 000 00
110-2130-461020-0	TRAFFIC CONTROL CLOTHING ALLOWANCE	1,000.00 85,000.00	1,000.00
110-2130-461020-0 110-2130-462261-0		85,000.00	80,000.00
110-2130-461020-0 110-2130-462261-0	TRAFFIC CONTROL CLOTHING ALLOWANCE TRAFFIC CONTROL TRAFFIC SIGNAL UTILITIES	· · · · · · · · · · · · · · · · · · ·	/
110-2130-461020-0 110-2130-462261-0	TRAFFIC CONTROL CLOTHING ALLOWANCE TRAFFIC CONTROL TRAFFIC SIGNAL UTILITIES TRAFFIC CONTROL PETROLEUM TOTAL:	85,000.00 2,500.00	80,000.00 1,500.00
110-2130-461020-0 110-2130-462261-0 110-2130-462600-0	TRAFFIC CONTROL CLOTHING ALLOWANCE TRAFFIC CONTROL TRAFFIC SIGNAL UTILITIES TRAFFIC CONTROL PETROLEUM TOTAL:  PROPERTY & EQUIPMENT	85,000.00 2,500.00 <b>96,500.00</b>	80,000.00 1,500.00 <b>90,500.00</b>
110-2130-461020-0 110-2130-462261-0 110-2130-462600-0 110-2130-474080-0	TRAFFIC CONTROL CLOTHING ALLOWANCE TRAFFIC CONTROL TRAFFIC SIGNAL UTILITIES TRAFFIC CONTROL PETROLEUM TOTAL:	85,000.00 2,500.00	80,000.00 1,500.00

	CITY OF WILKES-BARRE		
GL	Budget	2021 Budget	2022 Budget
Number	Item	Amount	Amount
110-2130-490050-0	DEBT SERVICES TRAFFIC CONTROL LEASE PAYMENTS TOTAL:	4,000.00 <b>4,000.00</b>	3,300.00 <b>3,300.00</b>
	TOTAL PARKING ENFORCEMENT	519,490.00	509,975.00
	POLICE TRAINING SALARIES		
	BENEFITS		
110-2140-432010-0	PURCHASED PROFESSIONAL & TECHNICAL SERVICES POLICE TRAINING TRAINING TOTAL:	28,500.00 <b>28,500.00</b>	25,000.00 <b>25,000.00</b>
	OTHER SERVICES		
110-2140-461020-0	SUPPLIES & UTILITIES POLICE TRAINING CLOTHING ALLOWANCE TOTAL:	12,300.00 12,300.00	20,000.00 <b>20,000.00</b>
	PROPERTY & EQUIPMENT		
	TOTAL POLICE TRAINING	40,800.00	45,000.00
	SPECIAL DETAIL SERVICES SALARIES		
	BENEFITS		
	PROPERTY SERVICES		
	SUPPLIES & UTILITIES		
	PROPERTY & EQUIPMENT		
	TOTAL POLICE	14,335,336.00	14,901,814.00

	CITY OF WILKES-BARRE		0000	
GL	Budget	2021 Budget	2022 Budget	
Number	EIDE ADMINISTRATION	Amount	Amount	
	FIRE ADMINISTRATION SALARIES			
110-2210-410101-0	FIRE ADMINISTRATION SALARIES NON UNIFORMED	52,499.00	54.075.00	
110-2210-410102-0	FIRE ADMINISTRATION SALARIES UNIFORMED	190,765.00	193,838.00	
110-2210-410150-0	FIRE ADMINISTRATION LONGEVITY	27,591.00	28,021.00	
110-2210-410160-0	FIRE ADMINISTRATION PAY DIFFERENTIAL	0.00	1,000.00	
110-2210-410163-0	FIRE ADMINISTRATION EMT SCHOOL	1,500.00	3,000.00	
110-2210-410180-0	FIRE ADMINISTRATION HOLIDAY PAY	14,397.00	14,628.00	
110-2210-410190-0	FIRE ADMINISTRATION ANNUAL SICK LEAVE	8,000.00	10,000.00	
	TOTAL:	294,752.00	304,562.00	
	BENEFITS			
110-2210-421001-0	FIRE ADMINISTRATION MEDICAL INSURANCE	55,676.00	56,477.00	
110-2210-421010-0	FIRE ADMINISTRATION MEDICAL INSURANCE-FORMER	525,525.00	541,728.00	
110-2210-421020-0	FIRE ADMINISTRATION MEDICAL BUYOUT	16,800.00	0.00	
110-2210-421021-0	FIRE ADMINISTRATION MEDICAL BUYOUT-FORMER	0.00	16,800.00	
110-2210-421050-0	FIRE ADMINISTRATION LIFE INSURANCE	2,760.00	2,160.00	
110-2210-421051-0	FIRE ADMINISTRATION LIFE INSURANCE-FORMER	20,000.00	20,000.00	
110-2210-422001-0	FIRE ADMINISTRATION FICA EXPENSES	7,529.00	7,624.00	
110-2210-429040-0	FIRE ADMINISTRATION CNTRB PAID FIRE PENSION	1,071,031.00	1,130,743.00	
110-2210-429050-0	FIRE ADMINISTRATION CNTRB NEW FIRE PENSION	893,118.00	459,972.00	
	TOTAL:	2,592,439.00	2,235,504.00	
	PURCHASES PROFESSIONAL & TECHNICAL SERVICES			
110-2210-431010-0	FIRE ADMINISTRATION CONTRACT SERVICES	11,500.00	11,500.00	
110-2210-431041-0	FIRE ADMINISTRATION PROMOTION TESTING	6,000.00	6,000.00	
110-2210-431060-0	FIRE ADMINISTRATION CIVIL SERVICE LEGAL	2,500.00	2,500.00	
110-2210-433060-0	FIRE ADMINISTRATION LABOR RELATIONS LEGAL	25,000.00	25,000.00	
110-2210-434000-0	FIRE ADMINISTRATION TECHNICAL	11,000.00	12,000.00	
110-2210-434048-0	FIRE SERVICE OFFICE EQUIPMENT	3,500.00	3,500.00	
	TOTAL:	59,500.00	60,500.00	
	PROPERTY SERVICES			
110-2210-442170-0	FIRE ADMINISTRATION CLEANING SUPPLIES	4,000.00	4,000.00	
110-2210-443000-0	FIRE ADMINISTRATION REPAIR & MAINTENANCE SERV	10,000.00	10,000.00	
	TOTAL:	14,000.00	14,000.00	
110 2210 452000 0	OTHER SERVICES	4.500.00	4 700 00	
110-2210-453000-0	FIRE ADMINISTRATION COMMUNICATIONS FIRE ADMINISTRATION TRAVEL	4,500.00	4,500.00	
110-2210-458010-0	TOTAL:	1,000.00 <b>5,500.00</b>	1,000.00 <b>5,500.00</b>	
	IOIAL:	5,500.00	3,300.00	
	SUPPLIES & UTILITIES			
110-2210-460010-0	FIRE ADMINISTRATION OPERATING EXPENSES	5,000.00	5,000.00	
110-2210-461020-0	FIRE ADMINISTRATION CLOTHING ALLOWANCE	1,350.00	1,350.00	
110-2210-462020-0	FIRE ADMINISTRATION FIRE HYDRANTS	142,500.00	142,500.00	
110-2210-462055-0	FIRE ADMINISTRATION SOUTH STATION UTILITY	8,000.00	8,000.00	
110-2210-462056-0	FIRE ADMINISTRATION HOLLEBACK STATION UTILITY	10,000.00	10,000.00	
110-2210-462060-0	FIRE ADMINISTRATION FIRE HEADQUARTERS UTILITY TOTAL:	6,000.00	6,000.00	
	IOIAL:	172,850.00	172,850.00	
	PROPERTY & EQUIPMENT			
110-2210-472010-0	FIRE ADMINISTRATION CAPITAL IMPROVEMENTS	15,000.00	15,000.00	
110-2210-474330-0	FIRE ADMINISTRATION OFFICE EQUIPMENT	1,000.00	8,500.00	
	TOTAL:	16,000.00	23,500.00	
110 2210 480050 0	OTHER EXPENSES	1 000 00	1 000 00	
110-2210-480050-0	FIRE ADMINISTRATION ASSOCIATION DUES TOTAL:	1,000.00 <b>1,000.00</b>	1,000.00 <b>1,000.00</b>	
	IOIAL;	1,000.00	1,000.00	
	TOTAL FIRE ADMINISTRATION	3,156,041.00	2,817,416.00	
	FIRE FIGHTING			
440	SALARIES			
110-2220-410102-0	FIRE FIGHTING SALARIES UNIFORMED	3,718,842.00	4,011,274.00	
110-2220-410150-0	FIRE FIGHTING LONGEVITY	241,852.00	278,225.00	
110-2220-410160-0	FIRE FIGHTING PAY DIFFERENTIAL FIRE FIGHTING EMT SCHOOL	70,000.00	50,000.00	
110-2220-410163-0 110-2220-410170-0	FIRE FIGHTING EMT SCHOOL FIRE FIGHTING COURT PAY	15,000.00 500.00	15,000.00 500.00	
110-2220-7101/U-U	FIRE FIGHTING COOKT FAT	300.00	500.00	

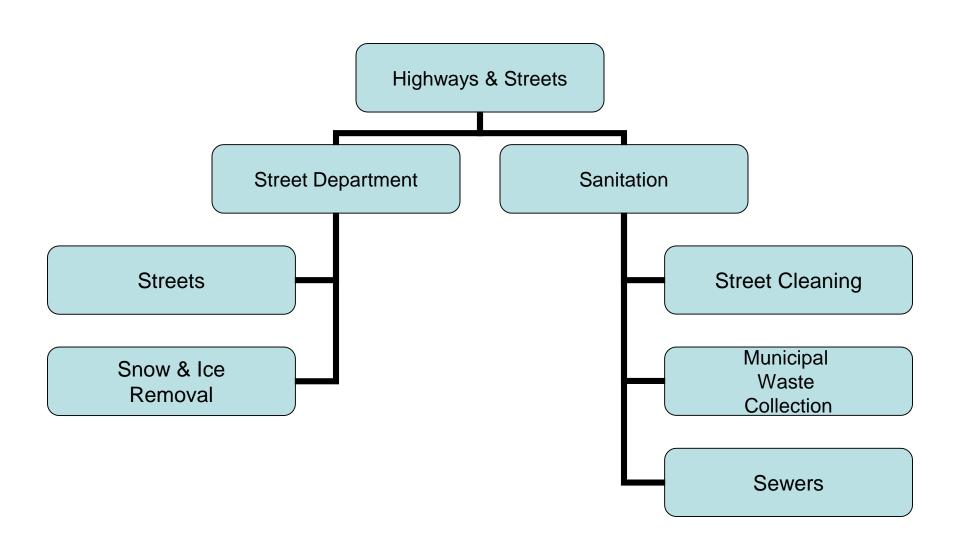
	CITY OF WILKES-BARRE		
GL	Budget	2021 Budget	2022 Budget
Number	EIDE EIGHTNIC HOLIDAY DAY	Amount 261 145 00	Amount
110-2220-410180-0 110-2220-410190-0	FIRE FIGHTING HOLIDAY PAY FIRE FIGHTING ANNUAL SICK LEAVE	261,145.00 45,000.00	282,824.00 45,000.00
110-2220-410190-0	FIRE FIGHTING ANNOAL SICK LEAVE FIRE FIGHTING OVERTIME	80,000.00	95,000.00
110-2220-413023-0	FIRE FIGHTING OVERTIME EMERGENCY	20,000.00	25,000.00
110 2220 113023 0	TOTAL:	4,452,339.00	4,802,823.00
	BENEFITS		
110-2220-421001-0	FIRE FIGHTING MEDICAL INSURANCE	1,441,481.00	1,460,280.00
110-2220-421020-0	FIRE FIGHTING MEDICAL BUYOUT	14,400.00	14,400.00
110-2220-421050-0	FIRE FIGHTING LIFE INSURANCE	46,245.00	38,646.00
110-2220-422001-0	FIRE FIGHTING FICA EXPENSES TOTAL:	64,768.00 <b>1,566,894.00</b>	69,850.00 <b>1,583,176.00</b>
	PURCHASED PROFESSIONAL & TECHNICAL SERVICES		
110-2220-432010-0	FIRE FIGHTING TRAINING	25,000.00	25,000.00
110-2220-434000-0	FIRE FIGHTING TECHNICAL	5,000.00	5,000.00
	TOTAL:	30,000.00	30,000.00
	SUPPLIES & UTILITIES		
110-2220-461020-0	FIRE FIGHTING CLOTHING ALLOWANCE	37,800.00	37,800.00
110-2220-462600-0	FIRE FIGHTING PETROLEUM	25,000.00	25,000.00
	TOTAL:	62,800.00	62,800.00
110 2220 474000 0	PROPERTY & EQUIPMENT	£0,000,00	£0,000,00
110-2220-474080-0	FIRE FIGHTING VEHICLE MAINTENANCE	50,000.00	50,000.00
110-2220-474101-0 110-2220-474130-0	FIRE FIGHTING MACHINERY AND TOOLS FIRE FIGHTING RADIO MAINTENANCE	3,000.00 1,000.00	3,000.00 1,000.00
110-2220-474130-0	TOTAL:	54,000.00	54,000.00
	TOTAL FIRE FIGHTING	6,166,033.00	6,532,799.00
	EMERGENCY MEDICAL SERVICES		
	SALARIES		
110-2270-410101-0	AMBULANCE SERVICES SALARIES NON UNIFORMED	527,841.00	543,681.00
110-2270-410102-0	AMBULANCE SERVICES SALARIES UNIFORMED	560,288.00	450,447.00
110-2270-410150-0 110-2270-410160-0	AMBULANCE SERVICES LONGEVITY AMBULANCE SERVICES PAY DIFFERENTIAL	21,711.00 17,000.00	0.00 17,000.00
110-2270-410163-0	AMBULANCE SERVICES EMT SCHOOL	8,500.00	70,000.00
110-2270-410180-0	AMBULANCE SERVICES HOLIDAY PAY	73,176.00	65,547.00
110-2270-410190-0	AMBULANCE SERVICES ANNUAL SICK LEAVE	4,000.00	4,000.00
110-2270-412040-0	AMBULANCE SERVICES TEMPORARY/PER DIEM	100,000.00	100,000.00
110-2270-413020-0	AMBULANCE SERVICES OVERTIME	65,000.00	65,000.00
110-2270-413023-0	AMBULANCE SERVICES OVERTIME EMERGENCY	15,000.00	20,000.00
	TOTAL:	1,392,516.00	1,335,675.00
110 2270 421001 0	BENEFITS	252.005.00	206.045.00
110-2270-421001-0 110-2270-421020-0	AMBULANCE SERVICES MEDICAL INSURANCE AMBULANCE SERVICES MEDICAL BUYOUT	353,095.00 7,200.00	286,045.00 7,200.00
110-2270-421020-0	AMBULANCE SERVICES MEDICAL BUTOUT AMBULANCE SERVICES LIFE INSURANCE	8,477.00	5,373.00
110-2270-421030-0	AMBULANCE SERVICES FICA EXPENSES	20,296.00	59,826.00
	TOTAL:	389,068.00	358,444.00
	PURCHASED PROFESSIONAL & TECHNICAL SERVICES		
110-2270-431035-0	AMBULANCE SERVICES AMBULANCE COLLECTION FEE	110,000.00	115,000.00
	TOTAL:	110,000.00	115,000.00
110 2270 461010 0	SUPPLIES & UTILITIES  AMDUL ANCE SERVICES OPERATING SURDILIES	12 000 00	12 000 00
110-2270-461010-0 110-2270-461017-0	AMBULANCE SERVICES OPERATING SUPPLIES AMBULANCE SERVICES CONSUMABLE MEDICAL SUPPLI	12,000.00 35,000.00	12,000.00 35,000.00
110-2270-461020-0	AMBULANCE SERVICES CLOTHING ALLOWANCE	9,400.00	9,400.00
110-2270-462600-0	AMBULANCE SERVICES PETROLEUM	20,000.00	20,000.00
-	TOTAL:	76,400.00	76,400.00
	PROPERTY & EQUIPMENT		
110-2270-474080-0	AMBULANCE SERVICES VEHICLE MAINTENANCE	35,000.00	40,000.00
110-2270-474330-0	AMBULANCE SERVICES OFFICE EQUIPMENT TOTAL:	1,000.00 <b>36,000.00</b>	1,000.00 <b>41,000.00</b>
	IUIAL.	30,000.00	41,000.00

OTHER EXPENSES

GL	Budget	2021 Budget	2022 Budget
Number	ltem	Amount	Amount
110-2270-480010-0	AMBULANCE SERVICES TAX REFUNDS	2,500.00	2,500.00
	TOTAL:	2,500.00	2,500.00
	TOTAL MEDICAL SERVICES	2,006,484.00	1,929,019.00
	TOTAL FIRE & EMS	11,328,558.00	11,279,234.00

GL	Budget	2021 Budget	2022 Budget
Number	ltem	Amount	Amount
	BUILDING INSPECTION		
	SALARIES		
110-2420-410101-0	BUILDING INSPECTION SALARIES NON UNIFORMED	388,366.00	398,160.00
110-2420-410190-0	BUILDING INSPECTION ANNUAL SICK LEAVE	7,000.00	8,500.00
110-2420-413020-0	BUILDING INSPECTION OVERTIME	50,000.00	60,000.00
110-2420-413026-0	BUILDING INSPECTION OVERTIME SPECIAL EVENTS	2,500.00	1,000.00
110-2420-413030-0	BUILDING INSPECTION DOUBLETIME	5,000.00	8,000.00
110-2420-413036-0	BUILDING INSPECTION DT SPECIAL EVENTS	5,000.00	2,500.00
	TOTAL:	457,866.00	478,160.00
	BENEFITS		
110-2420-421001-0	BUILDING INSPECTION MEDICAL INSURANCE	167,480.00	174,338.00
110-2420-421050-0	BUILDING INSPECTION LIFE INSURANCE	1,261.00	972.00
110-2420-422001-0	BUILDING INSPECTION FICA EXPENSES	35,027.00	36,579.00
110-2420-422001-0	TOTAL:	203,768.00	211,889.00
	IOTAL.	203,700.00	211,009.00
	PURCHASED PROFESSIONAL & TECHNICAL SERVICES		
110-2420-431010-0	BUILDING INSPECTION CONTRACT SERVICES	15,000.00	15,000.00
110-2420-432010-0	BUILDING INSPECTION TRAINING	3,000.00	3,000.00
	TOTAL:	18,000.00	18,000.00
	OTHER SERVICES		
110-2420-452035-0	BUILDING INSPECTION SURETY BONDS	125.00	125.00
110-2420-455015-0	BUILDING INSPECTION PRINTING	2,000.00	2,000.00
110-2420-458010-0	BUILDING INSPECTION TRAVEL EXPENSES	5,000.00	5,000.00
110 2 120 130010 0	TOTAL:	7,125.00	7,125.00
	CLIDDI IEC O LITHI ITIEC		
110 2420 461010 0	SUPPLIES & UTILITIES	5 000 00	5,000,00
110-2420-461010-0	BUILDING INSPECTION OPERATING SUPPLIES	5,000.00	5,000.00
110-2420-462600-0	BUILDING INSPECTION PETROLEUM	4,000.00	2,500.00
	TOTAL:	9,000.00	7,500.00
	PROPERTY & EQUIPMENT		
110-2420-474080-0	BUILDING INSPECTION VEHICLE MAINTENANCE	2,000.00	2,000.00
110-2420-474330-0	BUILDING INSPECTION OFFICE EQUIPMENT	1,500.00	1,500.00
	TOTAL:	3,500.00	3,500.00
	OTHER EXPENSES		
110-2420-480050-0	BUILDING INSPECTION ASSOCIATION DUES	150.00	150.00
110-2420-400030-0	TOTAL:	150.00	150.00
110 2420 400050 0	DEBT SERVICES BUILDINGINSPECTION LEASE PAYMENTS	15 500 00	14,000,00
110-2420-490050-0		15,500.00	14,000.00
	TOTAL:	15,500.00	14,000.00
	TOTAL BUILDING INSPECTION	714,909.00	740,324.00
	TOTAL PUBLIC SAFETY	26,378,803.00	26,921,372.00

## HIGHWAYS & STREETS

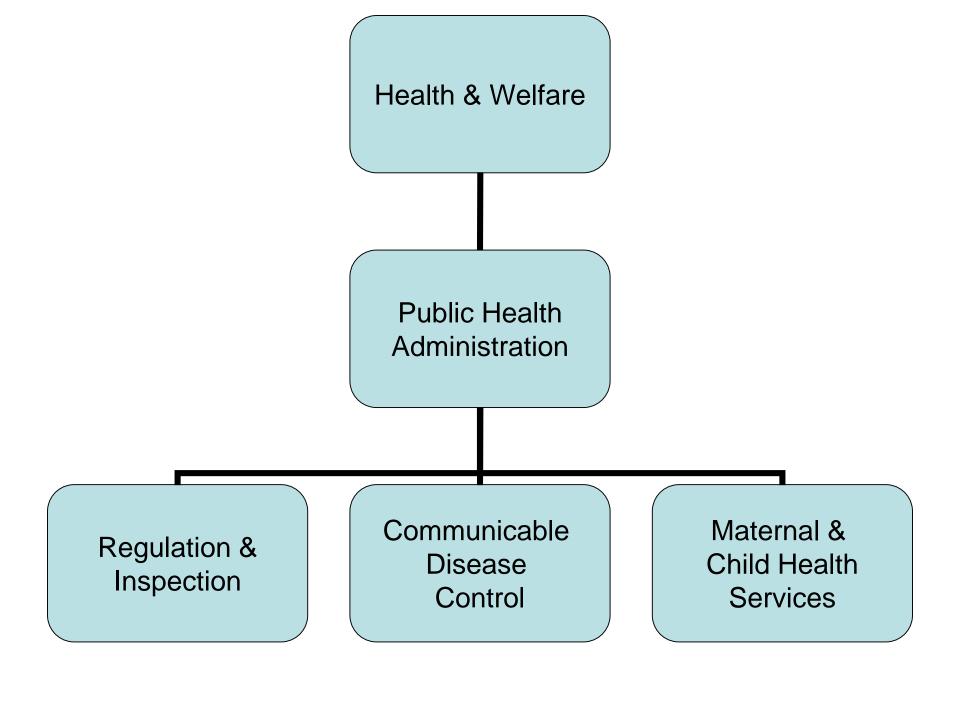


	CITY OF WILKES-BARRE		
GL	Budget	2021 Budget	2022 Budget
Number	HIGHWAYS, STREETS, & SANITATION	Amount	Amount
	PAVED STREETS		
	SALARIES		
	BENEFITS		
110-3120-421050-0	PAVED STREETS LIFE INSURANCE	210.00	0.00
	TOTAL:	210.00	0.00
110 2120 422057 0	PURCHASED PROFESSIONAL & TECHNICAL SERVICES	10 000 00	0.00
110-3120-433057-0 110-3120-434010-0	PAVED STREETS ENGINEERING SERVICES PAVED STREETS TECHNICAL SERVICES	10,000.00 30,000.00	0.00 100,000.00
110-3120-434011-0	PAVED STREETS CONTRACTED PROPERTY MAINTENANCE	35,000.00	75,000.00
110-3120-434012-0	PAVED STREETS CONTRACTED TREE REMOVAL SVCS	40,000.00	50,000.00
110-3120-434048-0	PAVED STREETS SERVICE OFFICE EQUIPMENT	3,500.00	3,500.00
	TOTAL:	118,500.00	228,500.00
	PURCHASED PROPERTY SERVICES		
110-3120-442001-0	PAVED STREETS CLEANING SERVICES	2,000.00	2,000.00
110-3120-444200-0	PAVED STREETS RENTAL OF EQUIPMENT	1,000.00	0.00
	TOTAL:	3,000.00	2,000.00
110 2120 455015 0	OTHER PURCHASED SERVICES	20,000,00	20,000,00
110-3120-455015-0	PAVED STREETS PRINTING TOTAL:	30,000.00 <b>30,000.00</b>	30,000.00 <b>30,000.00</b>
	TOTAL.	30,000.00	30,000.00
	SUPPLIES & UTILITIES		
110-3120-461010-0	PAVED STREETS OPERATING SUPPLIES	7,500.00	7,500.00
110-3120-461018-0 110-3120-462260-0	PAVED STREETS PAVING MATERIAL PAVED STREETS STREET LIGHTING UTILITIES	20,000.00	20,000.00
110-3120-462262-0	PAVED STREETS STREET LIGHTING UTILITIES PAVED STREETS STREET LIGHT REPAIR & MAINTENANCE	100,000.00 150,000.00	100,000.00 150,000.00
110-3120-402202-0	TOTAL:	277,500.00	277,500.00
	PROPERTY & EQUIPMENT		
110-3120-473001-0	PAVED STREETS PAVING	60,000.00	200,000.00
110-3120-474030-0	PAVED STREETS OPERATING EQUIPMENT	10,000.00	10,000.00
110-3120-474080-0	PAVED STREETS VEHICLE MAINTENANCE	0.00	10,000.00
110-3120-474200-0	PAVED STREETS VEHICLES	0.00	45,000.00
	TOTAL:	70,000.00	265,000.00
	OTHER EXPENSES		
	DEBT SERVICES		
110-3120-490050-0	PAVED STREETS LEASE PAYMENTS	139,000.00	110,000.00
	TOTAL:	139,000.00	110,000.00
	TOTAL PAVED STREETS	638,210.00	913,000.00
	SNOW AND ICE REMOVAL		
110 2125 412020 0	SALARIES  CHONNOLIGE DEMONAL CAMEDITA G	<b>50,000,00</b>	50,000,00
110-3125-413020-0 110-3125-413030-0	SNOW & ICE REMOVAL OVERTIME SNOW & ICE REMOVAL DOUBLETIME	50,000.00	50,000.00
110-3123-413030-0	TOTAL:	15,000.00 <b>65,000.00</b>	15,000.00 <b>65,000.00</b>
	TOTAL.	03,000.00	03,000.00
110-3125-422001-0	BENEFITS SNOW & ICE REMOVAL FICA EXPENSES	4,973.00	4,973.00
110-3123-422001-0	TOTAL:	<b>4,973.00</b>	<b>4,973.00</b>
	PURCHASED PROPERTY SERVICES		
110-3125-442001-0	SNOW & ICE REMOVAL CLEANING SERVICES	1,000.00	1,000.00
110-3125-442255-0	SNOW & ICE REMOVAL CONTRACTED SNOW PLOWING	20,000.00	50,000.00
	TOTAL:	21,000.00	51,000.00
	OTHER SERVICES		
	SUPPLIES & UTILITIES		
110-3125-461010-0	SNOW & ICE REMOVAL OPERATING SUPPLIES	0.00	1,000.00
	TOTAL:	0.00	1,000.00
	PROPERTY & EQUIPMENT		
	30		

	CITY OF WILKES-BARRE		2022	
GL	Budget	2021 Budget	2022 Budget	
Number	<u>Item</u>	Amount	Amount	
	DEBT SERVICES			
	TOTAL SNOW & ICE REMOVAL	90,973.00	121,973.00	
	STORM DRAINAGE			
	SUPPLIES & UTILITIES			
110-3150-462040-0	STORM DRAINAGE UTILITIES	53,000.00	50,000.00	
	TOTAL:	53,000.00	50,000.00	
	TOTAL STORM DRAINAGE	53,000.00	50,000.00	
	TOTAL STREETS	782,183.00	1,084,973.00	
	STREET CLEANING SALARIES			
110-3220-413020-0	STREET CLEANING OVERTIME	2,500.00	2,500.00	
110 3220 113020 0	TOTAL:	2,500.00	2,500.00	
	BENEFITS			
110-3220-422001-0	STREET CLEANING FICA EXPENSES	191.00	191.00	
110 3220 122001 0	TOTAL:	191.00	191.00	
	PURCHASED PROPERTY SERVICES			
110-3220-442001-0	STREET CLEANING CLEANING SERVICES	3,000.00	3,000.00	
110 3220 112001 0	TOTAL:	3,000.00	3,000.00	
	OTHER SERVICES			
	CUIDDI INC. 0. LUTH MINTEC			
110-3220-461010-0	SUPPLIES & UTILITIES STREET CLEANING OPERATING SUPPLIES	1,000.00	1,000.00	
110-3220-401010-0	TOTAL:	1,000.00	1,000.00	
		,	,	
110-3220-474101-0	PROPERTY & EQUIPMENT STREET CLEANING MACHINERY AND TOOLS	2,000.00	2,000.00	
110 3220 17 1101 0	TOTAL:	2,000.00	2,000.00	
	TOTAL STREET CLEANING	8,691.00	8,691.00	
		0,021,00	0,05 1100	
	WASTE COLLECTION SALARIES			
110-3230-410101-0	WASTE COLLECTION SALARIES NON UNIFORMED	1,736,886.00	1,906,346.00	
110-3230-412040-0	WASTE COLLECTION TEMPORARY	20,000.00	0.00	
110-3230-413020-0	WASTE COLLECTION OVERTIME	200,000.00	250,000.00	
110-3230-413026-0	WASTE COLLECTION SPECIAL EVENTS OVERTIME	30,000.00	30,000.00	
110-3230-413030-0	WASTE COLLECTION DOUBLETIME	10,000.00	10,000.00	
110-3230-413036-0	WASTE COLLECTION SPECIAL EVENTS DOUBLETIME TOTAL:	25,000.00 <b>2,021,886.00</b>	25,000.00 <b>2,221,346.00</b>	
	TOTAL.	2,021,000.00	2,221,540.00	
110 2220 421001 0	BENEFITS WASTE COLLECTION MEDICAL INCLINANCE	CEO 11C 00	724 240 00	
110-3230-421001-0 110-3230-421020-0	WASTE COLLECTION MEDICAL INSURANCE WASTE COLLECTION MEDICAL BUYOUT	658,116.00 10,800.00	724,340.00 18,000.00	
110-3230-421020-0	WASTE COLLECTION MEDICAL BUTOUT WASTE COLLECTION LIFE INSURANCE	5,692.00	4,725.00	
110-3230-422001-0	WASTE COLLECTION FICA EXPENSES	155,500.00	171,310.00	
	TOTAL:	830,108.00	918,375.00	
	PURCHASED PROFESSIONAL & TECHNICAL SERVICES			
110-3230-431010-0	WASTE COLLECTION CONTRACT SERVICES	25,000.00	25,000.00	
110-3230-431042-0	WASTE COLLECTION RECYCLING COLLECTOR FEE	72,500.00	42,500.00	
	TOTAL:	97,500.00	67,500.00	
	PROPERTY SERVICES			
110-3230-442001-0	WASTE COLLECTION CLEANING SERVICES	10,000.00	10,000.00	
110-3230-442150-0	WASTE COLLECTION BLUE GARBAGE BAG EXP	160,000.00	300,000.00	
110-3230-442160-0 110-3230-442161-0	WASTE COLLECTION LANDFILL TIPPING FEES WASTE COLLECTION RECYCLING TIPPING FEES	475,000.00 250,000.00	550,000.00 75,000.00	
110-3230-442101-0	TOTAL:	895,000.00	935,000.00	
	· <del>v</del>	5,5,000.00	. 22,000.00	

	CITY OF WILKES-BARRE		
GL	Budget	2021 Budget	2022 Budget
Number	ltem	Amount	Amount
110 2220 452000 0	OTHER SERVICES	2.500.00	2 500 00
110-3230-453000-0	WASTE COLLECTION COMMUNICATIONS	3,500.00	3,500.00
110-3230-454000-0	WASTE COLLECTION ADVERTISING	2,870.00	1,000.00
	TOTAL:	6,370.00	4,500.00
	SUPPLIES & UTILITIES		
110-3230-461010-0	WASTE COLLECTION OPERATING SUPPLIES	22,130.00	30,000.00
110-3230-461020-0	WASTE COLLECTION CLOTHING ALLOWANCE	5,000.00	5,000.00
110-3230-462010-0	WASTE COLLECTION BUILDING UTILITIES	15,000.00	15,000.00
110-3230-462600-0	WASTE COLLECTION PETROLEUM	100,000.00	100,000.00
	TOTAL:	142,130.00	150,000.00
	PROPERTY & EQUIPMENT		
110-3230-474030-0	WASTE COLLECTION OPERATING EQUIPMENT	5,000.00	5,000.00
110-3230-474080-0	WASTE COLLECTION VEHICLE MAINTENANCE	200,000.00	250,000.00
	TOTAL:	205,000.00	255,000.00
	OTHER EXPENSES		
	DEBT SERVICES		
110-3230-490050-0	WASTE COLLECTION LEASE PAYMENTS	134,776.00	145,500.00
110-3230-490030-0	TOTAL:	134,776.00 134,776.00	145,500.00 145,500.00
	TOTAL;	134,770.00	145,500.00
	TOTAL WASTE COLLECTION	4,332,770.00	4,697,221.00
	SEWER COLLECTION AND DISPOSAL PURCHASED PROFESSIONAL & TECHNICAL SERVICES		
110-3250-431042-0	SEWAGE COLLECT AND DISPOS COLLECTOR FEE	191,000.00	143,000.00
110-3250-431042-0	SEWAGE COLLECT AND DISPOS INDEP, CONSULTANT	27,000.00	0.00
110-3250-433057-0	SEWAGE COLLECT AND DISPOS ENGINEERING SERVICES	2,000.00	2,000.00
110-3250-434010-0	SEWAGE COLLECT AND DISPOS TECHNICAL SERVICES SEWAGE COLLECT AND DISPOS TECHNICAL SERVICES	1,000.00	1,000.00
110-3230-434010-0	TOTAL:	221,000.00	146,000.00
	TOTAL.	221,000.00	140,000.00
	SUPPLIES & UTILITIES		
110-3250-461010-0	SEWAGE COLLECT AND DISPOS OPERATING SUPPLIES	5,000.00	5,000.00
110-3250-462030-0	SEWAGE COLLECT AND DISPOS SEWER UTILITIES	0.00	12,500.00
	TOTAL:	5,000.00	17,500.00
	PROPERTY & EQUIPMENT		
110-3250-473002-0	SEWAGE COLLECT AND DISPOS SANITARY SEWER SYS REPAI	500,000.00	250,000.00
110-3250-473010-0	SEWAGE COLLECT AND DISPOS STORM WTR SYS REPAIR	500,000.00	250,000.00
	TOTAL:	1,000,000.00	500,000.00
	DEBT SERVICES		
110-3250-490033-0	SEWAGE COLLECT AND DISPOS SEWER DEBT - CFA	12,779.00	12,779.00
	TOTAL:	12,779.00	12,779.00
	TOTAL SEWAGE COLLECTION	1,238,779.00	676,279.00
	TOTAL SANITATION	5,580,240.00	5,382,191.00
	TOTAL HIGHWAYS, STREETS, & SANITATION	6,362,423.00	6,467,164.00

### HEALTH & WELFARE



	CITY OF WILKES-BARRE	0004	0000
GL	Budget	2021 Budget	2022 Budget
Number	<u>Item</u>	Amount	Amount
	HEALTH & WELFARE		
	PUBLIC HEALTH ADMINISTRATION		
	SALARIES		
110-4110-410101-0	PUB.HEALTH ADMIN. SALARIES NON UNIFORMED	261,738.00	276,988.00
110-4110-413020-0 110-4110-413026-0	PUB.HEALTH ADMIN. OVERTIME PUBLIC HEALTH ADMIN. OVERTIME SPECIAL EVENTS	500.00 500.00	1,000.00 500.00
110-4110-413020-0	PUB.HEALTH ADMIN. DOUBLETIME	500.00	500.00
110-4110-413036-0	PUB.HEALTH ADMIN. DT SPECIAL EVENTS	500.00	500.00
	TOTAL:	263,738.00	279,488.00
	DENERING		
110-4110-421001-0	<b>BENEFITS</b> PUB.HEALTH ADMIN. MEDICAL INSURANCE	120,507.00	120,289.00
110-4110-421050-0	PUB.HEALTH ADMIN. LIFE INSURANCE	987.00	761.00
110-4110-422001-0	PUB.HEALTH ADMIN. FICA EXPENSES	20,176.00	21,381.00
	TOTAL:	141,670.00	142,431.00
	PURCHASED PROFESSIONAL & TECHNICAL SERVICES		
110-4110-432010-0	PUB.HEALTH ADMIN. TRAINING	1,000.00	1,000.00
110-4110-432010-0	TOTAL:	1,000.00	1,000.00
	PURCHASED PROPERTY SERVICES		
	OTHER SERVICES		
110-4110-458010-0	PUB.HEALTH ADMIN. TRAVEL EXPENSES	500.00	500.00
110 1110 100010 0	TOTAL:	500.00	500.00
110 4110 460010 0	SUPPLIES & UTILITIES	1 700 00	1 500 00
110-4110-460010-0 110-4110-461010-0	PUB.HEALTH ADMIN. OPERATING EXPENSES PUB.HEALTH ADMIN. OPERATING SUPPLIES	1,500.00 5,000.00	1,500.00 5,000.00
110-4110-461016-0	PUB.HEALTH ADMIN. FEDERAL EXPRESS	250.00	250.00
110 1110 101010 0	TOTAL:	6,750.00	6,750.00
	PROPERTY & EQUIPMENT		
	OTHER EXPENSES		
110-4110-480050-0	PUB.HEALTH ADMIN. ASSOCIATION DUES	500.00	500.00
	TOTAL:	500.00	500.00
	TOTAL BUBLICHEALTH ADMINISTRATION	414.150.00	120 ((0.00
	TOTAL PUBLIC HEALTH ADMINISTRATION	414,158.00	430,669.00
	REGULATION AND INSPECTIONS		
	SALARIES		
110-4130-410101-0	REGUL.& INSPECTION SALARIES NON UNIFORMED	239,995.00	287,288.00
110-4130-410190-0 110-4130-413020-0	REGUL.& INSPECTION ANNUAL SICK LEAVE REGUL.& INSPECTION OVERTIME	3,000.00	3,000.00
110-4130-413020-0	REGUL.& INSPECTION OVERTIME REGUL.& INSPECTION OVERTIME SPECIAL EVENTS	10,000.00 500.00	10,000.00 500.00
110-4130-413020-0	REGUL. & INSPECTION DOUBLETIME	2,000.00	2,000.00
110-4130-413036-0	REGUL. & INSPECTION DOUBLETIME SPECIAL EVENTS	1,000.00	1,000.00
	TOTAL:	256,495.00	303,788.00
	DENEETE		
110-4130-421001-0	BENEFITS REGUL.& INSPECTION MEDICAL INSURANCE	76,584.00	153,703.00
110-4130-421020-0	REGUL.& INSPECTION MEDICAL BUYOUT	3,600.00	0.00
110-4130-421050-0	REGUL.& INSPECTION LIFE INSURANCE	1,051.00	972.00
110-4130-422001-0	REGUL.& INSPECTION FICA EXPENSES	19,897.00	23,240.00
	TOTAL:	101,132.00	177,915.00
	PURCHASED PROFESSIONAL & TECHNICAL SERVICES		
110-4130-431010-0	REGUL.& INSPECTION CONTRACT SERVICES	45,000.00	30,000.00
110-4130-432010-0	REGUL.& INSPECTION TRAINING	1,500.00	1,500.00
	TOTAL:	46,500.00	31,500.00
	OTHER SERVICES		
110-4130-455015-0	OTHER SERVICES REGUL.& INSPECTION PRINTING	1,000.00	500.00
150 155015 0	TOTAL:	1,000.00	500.00
		,	
110 1100 151015	SUPPLIES & UTILITIES		
110-4130-461010-0	REGUL.& INSPECTION OPERATING SUPPLIES	1 000 00	1.000.00
110 1150 101010 0	REGOL. & INSTECTION OF EXATING SOFFLIES  33	1,000.00	1,000.00

GL	Budget	2021 Budget	2022 Budget
Number	Item	Amount	Amount
110-4130-462600-0	REGUL.& INSPECTION PETROLEUM	2,500.00	3,500.00
	TOTAL:	3,500.00	4,500.00
	DDODEDTY & EQUIDMENT		
110-4130-474030-0	PROPERTY & EQUIPMENT REGUL.& INSPECTION OPERATING EQUIPMENT	1,000.00	1,000.00
110-4130-474080-0	REGUL.& INSPECTION VEHICLE MAINTENANCE	0.00	2,000.00
110 1130 17 1000 0	TOTAL:	1,000.00	3,000.00
		_,,,,,,,,	-,
	OTHER EXPENSES		
110-4130-480018-0	REGUL.& INSPECTION SPCA DONATIONS	0.00	22,824.00
	TOTAL:	0.00	22,824.00
	DEDE GEDVICEG		
110-4130-490050-0	<b>DEBT SERVICES</b> REGUL.& INSPECTION LEASE PAYMENTS	22,000.00	18,000.00
110-4130-490030-0	TOTAL:	22,000.00 22,000.00	18,000.00
	TOTAL.	22,000.00	10,000.00
	TOTAL REGULATION & INSPECTION	431,627.00	562,027.00
	COMMUNICABLE DISEASE CONTROL		
	SALARIES		
110-4140-410101-0	COMMUNICABLE DISEASE CONT SALARIES NON UNIFORMED	176,511.00	181,807.00
110-4140-412040-0	COMMUNICABLE DISEASE CONT TEMPORARY	0.00	16,500.00
110-4140-413020-0	COMMUNICABLE DISEASE CONT OVERTIME	500.00	1,000.00
110-4140-413030-0	COMMUNICABLE DISEASE CONT DOUBLETIME TOTAL:	200.00 <b>177,211.00</b>	1,000.00
	IOTAL;	1//,211.00	200,307.00
	BENEFITS		
110-4140-421001-0	COMMUNICABLE DISEASE CONT MEDICAL INSURANCE	36,940.00	37,382.00
110-4140-421020-0	COMMUNICABLE DISEASE CONT MEDICAL BUYOUT	3,600.00	3,600.00
110-4140-421050-0	COMMUNICABLE DISEASE CONT LIFE INSURANCE	631.00	486.00
110-4140-422001-0	COMMUNICABLE DISEASE CONT FICA EXPENSES	13,832.00	15,599.00
	TOTAL:	55,003.00	57,067.00
	DVDGWAGDD DDGDDGGVOVAX A MUGWYVGAX GDDVWGDG		
110 4140 421010 0	PURCHASED PROFESSIONAL & TECHNICAL SERVICES	10,000,00	5 000 00
110-4140-431010-0	COMMUNICABLE DISEASE CONT CONTRACT SERVICES COMMUNICABLE DISEASE CONT TECHNICAL SERVICES	10,000.00	5,000.00
110-4140-434010-0	TOTAL:	1,500.00 <b>11,500.00</b>	1,000.00 <b>6,000.00</b>
	TOTAL.	11,500.00	0,000.00
	PURCHASED PROPERTY SERVICES		
	OTHER SERVICES		
110-4140-452080-0	COMMUNICABLE DISEASE CONT PHYSICIAN LIABILITY INS	1,000.00	0.00
	TOTAL:	1,000.00	0.00
	SUPPLIES & UTILITIES		
110-4140-461010-0	COMMUNICABLE DISEASE CONT SUPPLIES	5,000.00	2,500.00
110-4140-461015-0	COMMUNICABLE DISEASE CONT POSTAGE	100.00	100.00
110-4140-461017-0	COMMUNICABLE DISEASE CONT CONSUMABLE MEDICAL SUPPL	40,000.00	40,000.00
	TOTAL:	45,100.00	42,600.00
	PROPERTY & EQUIPMENT		
	TOTAL COMMUNICABLE DISEASE	289,814.00	305,974.00
	MATERNAL AND CHILD HEALTH SERVICES		
110 4150 410101 0	SALARIES	60.540.00	77.160.00
110-4150-410101-0	MATERNAL & CHILD HEALTH SALARIES NON UNIFORMED	69,540.00	75,168.00
110-4150-413020-0	MATERNAL & CHILD HEALTH OVERTIME TOTAL:	1,000.00 <b>70,540.00</b>	3,000.00 <b>78,168.00</b>
	IOIAL.	70,340.00	70,100.00
	BENEFITS		
110-4150-421001-0	MATERNAL & CHILD HEALTH MEDICAL INSURANCE	22,996.00	23,661.00
110-4150-421050-0	MATERNAL & CHILD HEALTH LIFE INSURANCE	420.00	324.00
110-4150-422001-0	MATERNAL & CHILD HEALTH FICA EXPENSES	5,396.00	5,980.00
	TOTAL:	28,812.00	29,965.00
	DUDGILL GED BROEFIGGIONAL & THOMAS A CHROMAS		

 $PURCHASED\ PROFESSIONAL\ \&\ TECHNICAL\ SERVICES$ 

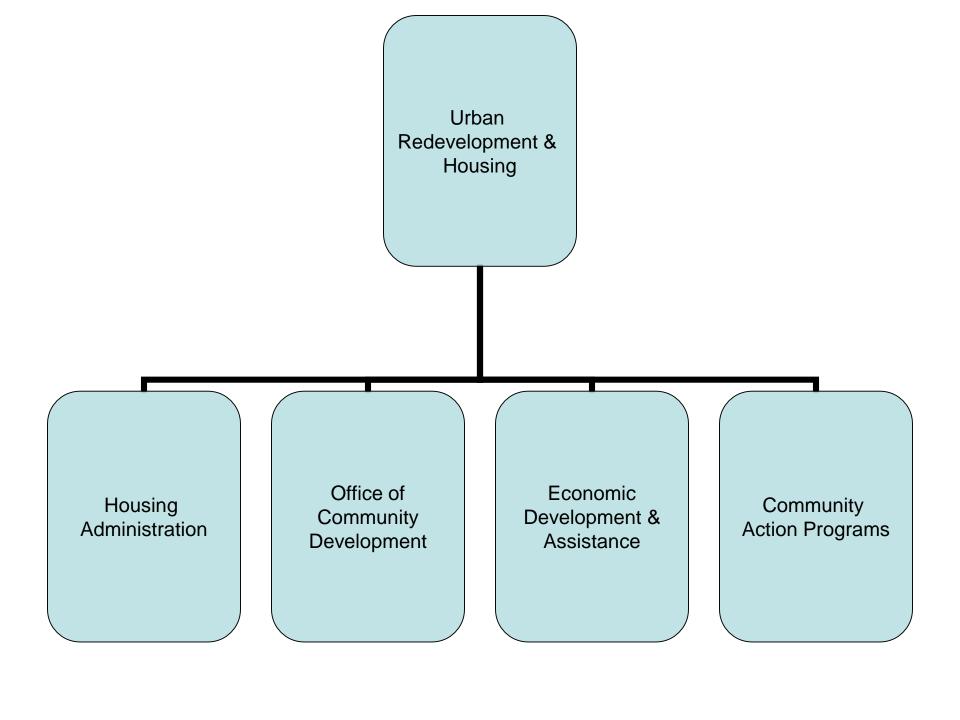
	CITY OF WILKES-BARRE	2021	2022
GL	Budget	2021 Budget	2022 Budget
Number	Item	Amount	Amount
	OTHER SERVICES		
	SUPPLIES & UTILITIES		
	PROPERTY & EQUIPMENT		
	OTHER EXPENSES		
	TOTAL MATERNAL & CHILD HEALTH SERVICES	99,352.00	108,133.00
	TOTAL HEALTH & WELFARE	1,234,951.00	1,406,803.00

## PARKS & RECREATION

	CITY OF WILKES-BARRE	2021	2022	
GL	Budget	2021 Budget	2022 Budget	
Number	<u>Item</u>	Amount	Amount	
	PARKS & RECREATION			
	HOLLENBACK GOLF COURSE			
	SALARIES			
110-5125-410101-0	HOLLENBACK SALARIES NON UNIFORMED	92,752.00	0.00	
110-5125-412040-0	HOLLENBACK TEMPORARY	45,000.00	0.00	
110-5125-413020-0	HOLLENBACK OVERTIME	15,000.00	0.00	
110-5125-413026-0	HOLLENBACK OVERTIME SPECIAL EVENTS	500.00	0.00	
110-5125-413030-0	HOLLENBACK DOUBLETIME	1,500.00	0.00	
110-5125-413036-0	HOLLENBACK DOUBLETIME SPECIAL EVENTS	500.00	0.00	
	TOTAL:	155,252.00	0.00	
	BENEFITS			
110-5125-421001-0	HOLLENBACK MEDICAL INSURANCE	56,516.00	0.00	
110-5125-421050-0	HOLLENBACK LIFE INSURANCE	356.00	0.00	
110-5125-422001-0	HOLLENBACK FICA EXPENSES	11,877.00	0.00	
	TOTAL:	68,749.00	0.00	
	DVID GVA GUD DD G DVGGGA GALLA A GUD GVA GALLA GUDANGO			
110 5125 421010 0	PURCHASED PROFESSIONAL & TECHNICAL SERVICES	10,000,00	1 000 00	
110-5125-431010-0	HOLLENBACK CONTRACT SERVICES TOTAL:	10,000.00	1,000.00 <b>1,000.00</b>	
	IUIAL:	10,000.00	1,000.00	
	OTHER SERVICES			
110-5125-450015-0	HOLLENBACK PUBLICATIONS	200.00	0.00	
110-5125-453000-0	HOLLENBACK COMMUNICATIONS	400.00	150.00	
	TOTAL:	600.00	150.00	
	CURRITES O TITILIFIES			
110-5125-461010-0	SUPPLIES & UTILITIES HOLLENBACK OPERATING SUPPLIES	6,000.00	0.00	
110-5125-461011-0	HOLLENBACK OPERATING SUPPLIES HOLLENBACK LAWNCARE SUPPLIES	26,000.00	0.00	
110-5125-462010-0	HOLLENBACK UTILITIES  HOLLENBACK UTILITIES	12,000.00	1,200.00	
110-5125-462600-0	HOLLENBACK PETROLEUM	2,000.00	0.00	
110-3123-402000-0	TOTAL:	46,000.00	1,200.00	
	TOTAL.	10,000.00	1,200.00	
	PROPERTY & EQUIPMENT			
110-5125-474030-0	HOLLENBACK OPERATING EQUIPMENT	7,500.00	0.00	
110-5125-474080-0	HOLLENBACK VEHICLE MAINTENANCE	5,000.00	0.00	
110-5125-474101-0	HOLLENBACK MACHINERY & TOOLS	1,000.00	0.00	
	TOTAL:	13,500.00	0.00	
	OTHER EXPENSES			
110-5125-480001-0	HOLLENBACK TOURNAMENTS & EVENTS	7,500.00	0.00	
	TOTAL:	7,500.00	0.00	
110 5125 400050 0	DEBT SERVICES	21 705 00	0.00	
110-5125-490050-0	HOLLENBACK LEASE PAYMENTS	21,785.00	0.00	
	TOTAL:	21,785.00	0.00	
	TOTAL HOLLENBACK GOLF COURSE	323,386.00	2,350.00	
	PARK AREAS			
110 5220 410101 0	SALARIES PARK AREAS SALARIES NON UNIFORMED	102 220 00	197777 00	
110-5220-410101-0 110-5220-410190-0	PARK AREAS SALARIES NON UNIFORMED PARK AREAS ANNUAL SICK LEAVE	193,328.00 250.00	186,776.00	
110-5220-410190-0	PARK AREAS TEMPORARY	100,000.00	1,000.00 100,000.00	
110-5220-412040-0	PARK AREAS OVERTIME	35,000.00	35,000.00	
110-5220-413026-0	PARK AREAS OVERTIME SPECIAL EVENTS	5,000.00	5,000.00	
110-5220-413030-0	PARK AREAS OVER TIME STECIAL EVENTS  PARK AREAS DOUBLETIME	1,500.00	1,500.00	
110-5220-413036-0	PARK AREAS DOUBLETIME SPECIAL EVENTS	7,500.00	7,500.00	
110 3220 113030 0	TOTAL:	342,578.00	336,776.00	
110 5220 421001 0	BENEFITS  DADIC & DECREATION MEDICAL INCLIDANCE	(4.400.00	04 420 00	
110-5220-421001-0	PARKS & RECREATION MEDICAL INSURANCE	64,492.00	84,439.00	
110-5220-421050-0	PARK AREAS LIFE INSURANCE	584.00 26.207.00	648.00	
110-5220-422001-0	PARK AREAS FICA EXPENSES TOTAL:	26,207.00 <b>91,283.00</b>	25,763.00 <b>110,850.00</b>	
	IOIAL,	71,203.00	110,030.00	
	PURCHASED PROFESSIONAL & TECHNICAL SERVICES			
110-5220-431010-0	PARK AREAS CONTRACT SERVICES	50,000.00	50,000.00	
	36			

		2021	2022
GL Number	Budget Item	Budget Amount	Budget Amount
110-5220-432010-0	PARK AREAS TRAINING	500.00	500.00
110-5220-433057-0	PARK AREAS ENGINEERING SERVICES	5,000.00	5,000.00
110-5220-434010-0	PARK AREAS TECHNICAL SERVICES	1,000.00	1,000.00
110-5220-434011-0	PARK AREAS CONTRACTED PROPERTY MAINTENANCE	65,000.00	100,000.00
110-5220-434012-0	PARK AREAS CONTRACTED TREE REMOVAL SERVICES	50,000.00	50,000.00
110 3220 13 1012 0	TOTAL:	171,500.00	206,500.00
	PURCHASED PROPERTY SERVICES		
110-5220-442001-0	PARK AREAS CLEANING SERVICES	2,500.00	2,500.00
	TOTAL:	2,500.00	2,500.00
	OTHER SERVICES		
110-5220-455015-0	PARK AREAS PRINTING	1,000.00	1,000.00
110-5220-458010-0	PARK AREAS TRAVEL EXPENSES	500.00	500.00
	TOTAL:	1,500.00	1,500.00
	SUPPLIES & UTILITIES		
110-5220-461010-0	PARK AREAS OPERATING SUPPLIES	25,000.00	25,000.00
110-5220-461020-0	PARK AREAS CLOTHING ALLOWANCE	1,000.00	1,000.00
110-5220-462031-0	PARK AREAS PARKS UTILITIES	25,000.00	25,000.00
110-5220-462600-0	PARK AREAS PETROLEUM	7,500.00	8,500.00
	TOTAL:	58,500.00	59,500.00
	PROPERTY & EQUIPMENT		
110-5220-474030-0	PARK AREAS OPERATING EQUIPMENT	2,500.00	10,000.00
110-5220-474080-0	PARK AREAS VEHICLE MAINTENANCE	15,000.00	15,000.00
	TOTAL:	17,500.00	25,000.00
	OTHER EXPENSES		
110-5220-480071-0	PARK AREAS FINE ARTS FIESTA	1,000.00	1,000.00
110-5220-480072-0	PARK AREAS JULY 4TH OPERATIONS	23,000.00	23,000.00
110-5220-480073-0	PARK AREAS CHERRY BLOSSOM	3,500.00	3,500.00
110-5220-480074-0	PARK AREAS FARMERS MARKET	5,000.00	5,000.00
110-5220-480077-0	PARK AREAS ST. PATRICK'S DAY	12,500.00	12,500.00
110-5220-480078-0	PARK AREAS VETERAN'S DAY	1,000.00	1,000.00
110-5220-480079-0	PARK AREAS CHRISTMAS	2,500.00	2,500.00
110-5220-480081-0	PARK AREAS OLD FASHIONED HOLIDAY MKT	2,000.00	2,000.00
110-5220-480082-0	PARK AREAS MULTICULTURAL PARADE/FESTIVAL	2,000.00	2,000.00
110-5220-480083-0	PARK AREAS HALLOWEEN	1,500.00	1,500.00
110-5220-480085-0	PARK AREAS OKTOBERFEST	0.00	10,000.00
	TOTAL:	54,000.00	64,000.00
	DEBT SERVICES		
	TOTAL PARKS AREAS	739,361.00	806,626.00
	TOTAL PARKS AND RECREATION	1,062,747.00	808,976.00
		, ,	,

## URBAN REDEVELOPMENT & HOUSING



	CITY OF WILKES-BARRE	2021	2022
GL Number	Budget Item	Budget Amount	Budget Amount
	URBAN REDEVELOPMENT & HOUSING URBAN REDEVELOPMENT AND HOUSING ADMINISTRATION SALARIES		
	BENEFITS		
110-6310-434048-0	PURCHASED PROFESSIONAL & TECHNICAL SERVICES URBAN REDEVELOPMENT SERVICE OFFICE EQUIP TOTAL:	3,500.00 <b>3,500.00</b>	3,500.00 <b>3,500.00</b>
110-6310-442000-0	PURCHASED PROPERTY SERVICES URBAN REDEVELOPMENT & HOUSING DEMOLITION SERVICES TOTAL:	15,000.00 <b>15,000.00</b>	15,000.00 <b>15,000.00</b>
	OTHER SERVICES		
	SUPPLIES & UTILITIES		
	PROPERTY & EQUIPMENT		
	OTHER EXPENSES		
	TOTAL HOUSING ADMINSTRATION	18,500.00	18,500.00
	URBAN REDEVELOPMENT		
110-6320-410101-0 110-6320-410190-0 110-6320-412040-0 110-6320-413020-0	SALARIES  URBAN REDEVELOPMENT SALARIES NON UNIFORMED  URBAN REDEVELOPMENT ANNUAL SICK LEAVE  URBAN REDEVELOPMENT TEMPORARY  URBAN REDEVELOPMENT OVERTIME  TOTAL:	173,895.00 1,750.00 1,500.00 250.00 <b>177,395.00</b>	179,113.00 1,750.00 1,500.00 250.00 <b>182,613.00</b>
110-6320-421001-0 110-6320-421050-0 110-6320-422001-0	BENEFITS  URBAN REDEVELOPMENT MEDICAL INSURANCE  URBAN REDEVELOPMENT LIFE INSURANCE  URBAN REDEVELOPMENT FICA EXPENSES  TOTAL:	85,414.00 631.00 13,571.00 <b>99,616.00</b>	86,551.00 486.00 13,970.00 <b>101,007.00</b>
110-6320-431010-0	PURCHASED PROFESSIONAL & TECHNICAL SERVICES URBAN REDEVELOPMENT CONTRACT SERVICES TOTAL:	3,000.00 <b>3,000.00</b>	3,000.00 <b>3,000.00</b>
110-6320-450015-0 110-6320-454000-0 110-6320-458001-0	OTHER SERVICES URBAN REDEVELOPMENT PUBLICATIONS URBAN REDEVELOPMENT ADVERTISING URBAN REDEVELOPMENT TRAVEL EXPENSES TOTAL:	200.00 75,000.00 2,000.00 <b>77,200.00</b>	200.00 7,500.00 2,000.00 <b>9,700.00</b>
110-6320-460020-0 110-6320-461016-0	SUPPLIES & UTILITIES URBAN REDEVELOPMENT EXPENDABLE SUPPLIES URBAN REDEVELOPMENT FEDERAL EXPRESS TOTAL:	1,000.00 200.00 <b>1,200.00</b>	1,000.00 200.00 <b>1,200.00</b>
110-6320-474330-0	PROPERTY & EQUIPMENT URBAN REDEVELOPMENT OFFICE EQUIPMENT TOTAL:	500.00 <b>500.00</b>	500.00 <b>500.00</b>
	OTHER EXPENSES		
	TOTAL REDEVELOPMENT	358,911.00	298,020.00
	ECONOMIC DEVELOPMENT AND ASSISTANCE ADMINISTRATION		
110-6510-410101-0 110-6510-410190-0	SALARIES ECON DEV & ASSIST ADMIN SALARIES NON UNIFORMED ECON DEV & ASSIST ADMIN ANNUAL SICK LEAVE TOTAL:	68,691.00 2,250.00 <b>70,941.00</b>	70,752.00 2,250.00 <b>73,002.00</b>

GL	Budget	2021 Budget	2022 Budget
Number	Item  DENIERIES	Amount	Amount
110-6510-421001-0	<b>BENEFITS</b> ECON DEV & ASSIST ADMIN MEDICAL INSURANCE	26,983.00	29,704.00
110-6510-421050-0	ECON DEV & ASSIST ADMIN MEDICAL INSURANCE	210.00	162.00
110-6510-422001-0	ECON DEV & ASSIST ADMIN FICA EXPENSES	5,427.00	5,585.00
	TOTAL:	32,620.00	35,451.00
	PURCHASED PROFESSIONAL & TECHNICAL SERVICES		
110-6510-431010-0	ECON DEV & ASSIST CONTRACT SERVICES	500.00	500.00
110-6510-432010-0	ECON DEV & ASSIST ADMIN TRAINING	200.00	200.00
110-6510-433067-0	ECON DEV & ASSIST ADMIN APPRAISALS	3,000.00	3,000.00
	TOTAL:	3,700.00	3,700.00
	OTHER SERVICES		
110-6510-454000-0	ECON DEV & ASSIST ADMIN ADVERTISING	200.00	200.00
110-6510-458010-0	ECON DEV & ASSIST ADMIN TRAVEL EXPENSES	200.00	200.00
	TOTAL:	400.00	400.00
	SUPPLIES & UTILITIES		
110-6510-461010-0	ECON DEV & ASSIST ADMIN OPERATING SUPPLIES	500.00	500.00
	TOTAL:	500.00	500.00
	PROPERTY & EQUIPMENT		
	TOTAL ECONOMIC DEVELOPMENT & ASSISTANCE	108,161.00	113,053.00
	COMMUNITY ACTION PROGRAMS		
	SALARIES		
110-6630-410101-0	COMMUNITY ACTION PROGRAMS SALARIES NON UNIFORMED	87,013.00	89,624.00
110-6630-410190-0	COMMUNITY ACTION PROGRAMS ANNUAL SICK LEAVE BUYOUT	1,500.00	2,000.00
	TOTAL:	88,513.00	91,624.00
	BENEFITS		
110-6630-421001-0	COMMUNITY ACTION PROGRAMS MEDICAL INSURANCE	56,516.00	56,847.00
110-6630-421050-0	COMMUNITY ACTION PROGRAMS LIFE INSURANCE	420.00	324.00
110-6630-422001-0	COMMUNITY ACTION PROGRAMS FICA EXPENSES TOTAL:	6,771.00 <b>63,707.00</b>	7,009.00 <b>64,180.00</b>
		03,707.00	04,100.00
110 ((20 421010 0	PURCHASED PROFESSIONAL & TECHNICAL SERVICES	2 000 00	2 000 00
110-6630-431010-0	COMMUNITY ACTION PROGRAMS CONTRACT SERVICES	2,000.00	2,000.00
	TOTAL:	2,000.00	2,000.00
110 ((20 452025 0	OTHER PURCHASED SERVICES	27.5	277.00
110-6630-452035-0 110-6630-454000-0	COMMUNITY ACTION PROGRAMS SURETY BONDS	275.00	275.00
110-6630-458010-0	COMMUNITY ACTION PROGRAMS ADVERTISING COMMUNITY ACTION PROGRAMS TRAVEL EXPENSES	1,000.00 200.00	1,000.00 200.00
110-0030-438010-0	TOTAL:	1,475.00	1,475.00
	SUPPLIES & UTILITIES		
110-6630-460010-0	COMMUNITY ACTION PROGRAMS OPERATING EXPENSES	1,500.00	1,500.00
110-0030-400010-0	TOTAL:	1,500.00	1,500.00
	OTHER EXPENSES		
110-6630-480007-0	COMMUNITY ACTION PROGRAMS COMMUNITY CALENDAR	10,000.00	10,000.00
	TOTAL:	10,000.00	10,000.00
	PROPERTY & EQUIPMENT		
110-6630-474330-0	COMMUNITY ACTION PROGRAM EQUIPMENT	500.00	500.00
	TOTAL:	500.00	500.00
	TOTAL COMMUNITY ACTION PROGRAMS	167,695.00	171,279.00
	TOTAL URBAN REDEVELOPMENT & HOUSING	653,267.00	600,852.00
	TOTAL UNDAN REDEVELOTIVENT & HOUSING	055,207.00	000,052.00

# DEBT SERVICES & OPERATING TRANSFERS

	CITY OF WILKES-BARRE		
GL	Budget	2021 Budget	2022 Budget
Number	Item	Amount	Amount
	DEBT SERVICES		
	SHORT-TERM BORROWINGS		
110-7000-490010-0	DEBT SERVICE TAX & REVENUE NOTE	3,000,000.00	3,000,000.00
110-7000-490011-0	DEBT SERVICE TAX & REVENUE NOTE INT	60,000.00	60,000.00
110-7000-490012-0	DEBT SERVICE TAX & REVENUE NOTE CLOSING COSTS	6,500.00	6,500.00
	TOTAL:	3,066,500.00	3,066,500.00
	LONG-TERM BORROWINGS		
110-7110-490026-0	DEBT SERVICE SERIES B OF 2006 - STREETLIGHT	321,309.00	321,309.00
110-7110-490041-0	DEBT SERVICE 2008 ENERGY LEASE	213,600.00	213,600.00
110-7110-490054-0	DEBT SERVICE SERIES B OF 2015	50,550.00	47,700.00
110-7110-490055-0	DEBT SERVICE SERIES C OF 2015	133,918.00	803,918.00
110-7110-490058-0	DEBT SERVICE SERIES A OF 2017	396,218.00	395,718.00
110-7110-490059-0	DEBT SERVICE SERIES B OF 2017	1,641,787.00	1,641,336.00
110-7110-490060-0	DEBT SERVICE SERIES C OF 2017	24,882.00	24,649.00
110-7110-490061-0	DEBT SERVICE SERIES A OF 2020	273,405.00	272,625.00
110-7110-490062-0	DEBT SERVICE SERIES B OF 2020	1,885,601.00	1,962,250.00
	TOTAL:	4,941,270.00	5,683,105.00
	DEBT SERVICES		
	INTERFUND TRANSFERS		
	INTERFUND TRANSFERS		
110-9100-490206-0	INTERFUND TRANFERS OUT - KIRBY PARK	30,000.00	0.00
	TOTAL:	30,000.00	0.00
		•	
	TOTAL EXPENSES:	53,242,367.00	54,396,554.00

### 2022 Debt Statement

ELECTORATE DEBT \$

COUNCILMANIC DEBT:

BONDED & UNBONDED DEBT 1/1/22 \$ 65,796,311.45 BONDED & UNBONDED DEBT 12/31/22 \$ 62,827,683.93

DEBT BALANCE	YEAR OF ISSUANCE	MATURITY DATE OF BOND TYPE	SERIES	PRINCIPAL MATURITY	INTEREST PAYMENT	,	TOTAL DEBT SERVICE	PAYMENT DATE
\$ 48,101.06	2006	11/01/26 C	COMMONWEALTH FINANCE AUTHORITY - SEWER PROJ.	\$ 11,689.63	\$ 1,089.05	\$	12,778.68	MONTHLY
\$ 1,189,726.86	2006	10/14/26 C	STREETLIGHT PURCHASE	\$ 262,975.22	\$ 58,333.66	\$	321,308.88	MONTHLY
\$ 207,856.01	2008	10/01/23 C	ENERGY PROJECT	\$ 198,962.67	\$ 14,637.05	\$	213,599.72	QUARTERLY
\$ 1,817,000.00	2015	11/15/26 VAR	SERIES B OF 2015	\$ -	\$ 10,674.88	\$	10,674.88	2/15/2022
\$ 1,817,000.00	2015	11/15/26 VAR	SERIES B OF 2015	\$ -	\$ 10,674.88	\$	10,674.88	5/15/2022
\$ 1,817,000.00	2015	11/15/26 VAR	SERIES B OF 2015	\$ -	\$ 10,674.88	\$	10,674.88	8/15/2022
\$ 1,812,000.00	2015	11/15/26 VAR	SERIES B OF 2015	\$ 5,000.00	\$ 10,674.88	\$	15,674.88	11/15/2022
\$ 3,555,000.00	2015	11/15/27 C	SERIES C OF 2015	\$ -	\$ 66,568.90	\$	66,568.90	5/15/2022
\$ 2,885,000.00	2015	11/15/27 C	SERIES C OF 2015	\$ 670,000.00	\$ 66,568.90	\$	736,568.90	11/15/2022
\$ 9,285,000.00	2017	11/15/38 C	SERIES A OF 2017	\$ -	\$ 192,468.75	\$	192,468.75	5/15/2022
\$ 9,275,000.00	2017	11/15/38 C	SERIES A OF 2017	\$ 10,000.00	\$ 192,468.75	\$	202,468.75	11/15/2022
\$ 31,500,000.00	2017	11/15/38 C	SERIES B OF 2017	\$ -	\$ 815,278.00	\$	815,278.00	5/15/2022
\$ 31,490,000.00	2017	11/15/38 C	SERIES B OF 2017	\$ 10,000.00	\$ 815,278.00	\$	825,278.00	11/15/2022
\$ 405,000.00	2017	11/15/29 C	SERIES C OF 2017	\$ -	\$ 9,434.48	\$	9,434.48	5/15/2022
\$ 400,000.00	2017	11/15/29 C	SERIES C OF 2017	\$ 5,000.00	\$ 9,434.48	\$	14,434.48	11/15/2022
\$ 9,480,000.00	2020	11/15/36 C	SERIES A OF 2020	\$ -	\$ 136,312.50	\$	136,312.50	5/15/2022
\$ 9,480,000.00	2020	11/15/36 C	SERIES A OF 2020	\$ -	\$ 136,312.50	\$	136,312.50	11/15/2022
\$ 7,835,000.00	2020	11/15/25 C	SERIES B OF 2020	\$ -	\$ 83,624.90	\$	83,624.90	5/15/2022
\$ 6,040,000.00	2020	11/15/25 C	SERIES B OF 2020	\$ 1,795,000.00	\$ 83,624.90	\$	1,878,624.90	11/15/2022
			2022 TOTALS:	\$ 2,968,627.52	\$ 2,724,134.32	\$	5,692,761.84	

POSITION TITLE	#	RATE-2022		TOTAL
GENERAL GOVERNMENT				
Legislative Branch				
Government Body				
Council Chairman	1	\$14,699	\$	14,699
City Council	1	\$11,879	\$	11,879
City Council	3	\$11,079	\$	39,597
SUBTOTAL		\$13,199		
SUBTUTAL	5		\$	66,175
Clerk of Council				
City Clerk	1	\$79,310	\$	79,310
Assistant City Clerk	<u>1</u>	\$46,350	\$	46,350
SUBTOTAL	2		\$	125,660
TOTAL LEGISLATIVE	7		\$	191,835
Executive				
Mayor				
Mayor	1	\$60,000	\$	60,000
SUBTOTAL	1	ΨΟΟ,ΟΟΟ	\$	60,000
SUBTUTAL	I I		Φ	00,000
City Administrator				
City Administrator	1	\$70,000	\$	70,000
Administrative Assistant	1	\$59,834	\$	59,834
Assistant to the Mayor	1	\$46,483	\$	46,483
SUBTOTAL	3	ψ 10, 100	\$	176,317
TOTAL EXECUTIVE	4		\$	236,317
TOTAL EXECUTIVE	4		<b>\$</b>	230,317
Financial Administration				
<u>Finance</u>				
Finance Officer	1	\$88,245	\$	88,245
Deputy Finance Officer	1	\$63,966	\$	63,966
Accounts Payable Coordinator	1	\$52,500	\$	52,500
SUBTOTAL	3		\$	204,71
Tou Administration				
Tax Administration	1	¢Ε7.070	ф.	F7.07′
Accounting Coordinator	1	\$57,973	\$	57,973
Revenue Clerk II	1	\$44,927	\$	44,927
Clerical Assistant	<u>1</u>	\$59,542	\$	59,542
SUBTOTAL	3		\$	162,442
Purchasing				
Purchasing Agent	1	\$65,770	\$	65,770
SUBTOTAL	1		\$	65,770
City Controller				
	1	¢00 20E	¢.	00 200
Deputy Controller	1	\$80,385	\$	80,385
Auditor / Computer Clerk	1	\$59,781	\$	59,781
Controller	1	\$55,549	\$	55,549
SUBTOTAL	3		\$	195,715
TOTAL FINANCIAL ADMINISTRATION	10		\$	628,638

Law				
Law				
Assistant City Attorney	1	\$45,088	\$	45,08
City Attorney	1	\$82,220	\$	82,22
Paralegal	<u>1</u>	\$64,404	\$	64,40
SUBTOTAL	3		\$	191,71
TOTAL LAW	3		\$	191,71
Personnel Administration				
Personnel Administration				
Director of Human Resources	1	\$78,405	\$	78,40
Deputy Director of Human Resources	1	\$60,896	\$	60,89
HR Coodinator	1	\$51,500	\$	51,50
SUBTOTAL	3	ψ51,300	\$	190,80
TOTAL PERSONNEL ADMINISTRATION	3		\$	190,8
OTHER GENERAL GOVERNMENT Planning and Zoning				
Planning And Zoning Planning / Zoning Officer	1	\$89,920	\$	89,9
SUBTOTAL	1	ψ07,720	\$	89,9
<u>Data Processing</u> IT Director	1	\$70,683	\$	70,6
IT Support Technician	1	\$63,071	\$	63,0
SUBTOTAL	2	ψ03,071	\$	133,7
Other General Government	1	<b>#2477</b>	¢	24.4
Custodian Worker-City Hall SUBTOTAL	<u>1</u> 1	\$34,663	\$	34,6 34,6
	'			
TOTAL OTHER GENERAL GOVERNMENT	4		\$	258,3
TOTAL GENERAL GOVERNMENT	31		\$	1,697,6
PUBLIC SAFETY				
<u>Police</u>				
Police Administration				
Chief	1	\$105,347	\$	105,3
Captain	1	\$83,430	\$	83,4
Secretary	<u>1</u>	\$52,604	\$	52,6
SUBTOTAL	3		\$	241,3
Criminal Investigation				
Detective	9	\$78,406	\$	705,6
Patrolman A	<u>2</u>	\$75,321	\$	150,6
SUBTOTAL	11		\$	856,2
Community Services				
Patrolman A	<u>1</u>	\$75,321	\$	75,3
SUBTOTAL	1		\$	75,3

	Patrol Division			
	Lieutenant	4	\$81,555	\$ 326,220
	Sergeant	7	\$78,406	\$ 548,842
	Patrolman A	49	\$75,321	\$ 3,690,729
	Patrolman C	8	\$71,556	\$ 572,448
	SUBTOTAL	68	711,722	\$ 5,138,239
	Police Operations			
	Sergeant	1	\$78,406	\$ 78,406
	Police Information Specialist	1	\$59,542	\$ 59,542
	Civilian Clerk II	1	\$31,642	\$ 31,642
	Civilian Clerk II	1	\$37,228	\$ 37,228
	SUBTOTAL	4		\$ 206,818
	Traffic Control			
	Foreman	1	\$35,702	\$ 35,702
	Parking Enforcement Officer	2	\$31,033	\$ 62,066
-	Parking Enforcement Officer	<u>2</u>	\$27,403	\$ 54,806
	SUBTOTAL	5	Ψ27,403	\$ 152,574
	70711 701107			
	TOTAL POLICE	92		\$ 6,670,629
	Fire / EMS			
	Fire Administration			
	Chief	1	\$105,491	\$ 105,491
	Deputy Chief	1	\$88,347	\$ 88,347
	Fire Inspector	1	\$75,641	\$ 75,641
	Office Manager	<u>1</u>	\$54,075	\$ 54,075
	SUBTOTAL	4		\$ 323,554
	Fire Fighting			
	Assistant Chief	1	\$90,674	\$ 90,674
	Assistant Chief	3	\$86,124	\$ 258,372
	Captain	11	\$75,641	\$ 832,051
	Fire Fighter A	31	\$72,137	\$ 2,236,247
	Fire Fighter B	8	\$64,924	\$ 519,392
	Fire Fighter D	1	\$54,103	\$ 54,103
	SUBTOTAL	55	<b>401/100</b>	\$ 3,990,839
	Medical Services			
	Fire Fighter B	5	\$64,924	\$ 324,620
	Fire Fighter D	3	\$54,103	\$ 162,309
	Paramedic	6	\$64,588	\$ 387,528
	Paramedic	1	\$75,708	\$ 75,708
	Chief Paramedic	1	\$80,445	\$ 80,445
	SUBTOTAL	16	\$60,443	\$ 1,030,610
	T0711 FIDE (F110			
	TOTAL FIRE / EMS	75		\$ 5,345,003

Protective Inspection				
Building Inspection				
DPW Director / Deputy Administrator	1	\$102,870	\$	102,870
Master Electrician	1	\$84,004	\$	84,004
Property Foreman	1	\$64,298	\$	64,298
Building Code Official / Sr. Rental Inspector	1	\$71,439	\$	71,43
Rental Inspector	1	\$42,177	\$	42,17
Code Enforcement Clerk	<u>1</u>	\$33,372	\$	33,37
SUBTOTAL	6		\$	398,16
TOTAL PROTECTIVE INSPECTION	6		\$	398,16
TOTAL PUBLIC SAFETY	173		\$	12,413,79
HIGHWAYS, STREETS & SANITATION				
Waste Collection				
Driver	15	\$45,191	\$	677,86
Laborer	15	\$40,797	\$	611,95
CDL Driver / Laborer	6	\$45,191	\$	271,14
Dispatcher / Rec Manager	1	\$50,343	\$	50,34
Heavy Equipment Operater	1	\$69,482	\$	69,48
Heavy Equipment Operater	1	\$52,235	\$	52,23
Mechanic	1	\$47,636	\$	47,63
Lead Operator	1	\$71,620	\$	71,62
·			\$	54,06
Sign Shop Tech / Driver	1	\$54,064		
SUBTOTAL	42		\$	1,906,34
TOTAL HIGHWAYS, STREETS & SANITATION	42		\$	1,906,34
HEALTH & WELFARE				
Health				
Public Health Administration				
Office Manager / Rental Inspector	1	\$54,190	\$	54,19
Social Vulnerability Specialist	1	\$49,440	\$	49,44
Public Health Preparedness Coordinator	1	\$62,554	\$	62,55
Physician	1	\$24,000	\$	24,00
Health Director	1	\$86,804	\$	86,80
SUBTOTAL	5	\$00,004	\$	276,98
Dogulation and Inspection				
Regulation and Inspection  Revitalization Coordinator	1	\$66,428	\$	66,42
Animal Control Officer	1			
Health Inspector	1	\$36,430	\$	36,43
Health inspector	•	\$50,619	\$ \$	50,6 <sup>2</sup> 90,6 <sup>2</sup>
	2		V	Un 6/
Health Inspector	2	\$45,320		
Health Inspector Rental Inspector / Lead Paint Assessor	<u>1</u>	\$45,320 \$43,171	\$	43,17
Health Inspector				43,17
Health Inspector  Rental Inspector / Lead Paint Assessor  SUBTOTAL  Communicable Disease Control	<u>1</u> 6	\$43,171	\$	43,17 287,28
Health Inspector Rental Inspector / Lead Paint Assessor SUBTOTAL  Communicable Disease Control Assoc. Director for Prev Health	1 6	\$43,171 \$72,246	\$	43,17 287,28 72,2 <sup>2</sup>
Health Inspector Rental Inspector / Lead Paint Assessor SUBTOTAL  Communicable Disease Control Assoc. Director for Prev Health Community Health Nurse / Lead Case Manager	1 6 1 1	\$43,171 \$72,246 \$54,102	\$ \$	43,17 287,28 72,24 54,10
Health Inspector  Rental Inspector / Lead Paint Assessor  SUBTOTAL  Communicable Disease Control  Assoc. Director for Prev Health  Community Health Nurse / Lead Case Manager  Community Health Nurse / Opioid Awareness Coordinator	1 1 1 1	\$43,171 \$72,246	\$	72,24 54,10 55,48
Health Inspector Rental Inspector / Lead Paint Assessor SUBTOTAL  Communicable Disease Control Assoc. Director for Prev Health Community Health Nurse / Lead Case Manager	1 6 1 1	\$43,171 \$72,246 \$54,102	\$ \$	72,24 54,10
Health Inspector  Rental Inspector / Lead Paint Assessor  SUBTOTAL  Communicable Disease Control  Assoc. Director for Prev Health  Community Health Nurse / Lead Case Manager  Community Health Nurse / Opioid Awareness Coordinator	1 1 1 1	\$43,171 \$72,246 \$54,102	\$ \$ \$ \$ \$	72,24 54,10 55,41
Health Inspector  Rental Inspector / Lead Paint Assessor  SUBTOTAL  Communicable Disease Control  Assoc. Director for Prev Health  Community Health Nurse / Lead Case Manager  Community Health Nurse / Opioid Awareness Coordinator	1 1 1 1	\$43,171 \$72,246 \$54,102	\$ \$ \$ \$ \$	72,24 54,10 55,41

Maternal and Child Health Services				
Health Educator	1	\$39,759	\$	39,759
Health Educator	<u>1</u>	\$35,409	\$	35,409
SUBTOTAL	2		\$	75,168
TOTAL HEALTH & WELFARE	16		\$	821,251
PARKS & RECREATION				
<u>Parks</u>				
Park Areas				
Driver	1	\$53,150	\$	53,150
Driver	1	\$45,191	\$	45,191
Laborer	1	\$47,638	\$	47,638
Laborer	1	\$40,797	\$	40,797
SUBTOTAL	4		\$	186,776
TOTAL PARKS & RECRATION	4		\$	186,776
URBAN REDEVELOPMENT AND HOUSING				
Urban Redevelopment and Housing				
<u>Urban Redevelopment</u>				
OCD Director	1	\$70,683	\$	70,683
Program Manager	1	\$55,886	\$	55,886
Rehabilitation Specialist	<u>1</u>	\$52,544	<u>\$</u>	52,544
SUBTOTAL	3		\$	179,113
Economic Development Assistance				
Economic Development and Assistance Administration				70.750
Grant Coordinator	1	\$70,752	\$	70,752
SUBTOTAL	1		\$	70,752
Community Action Programs				
Special Events Coordinator / Licensing	1	\$38,082	\$	38,082
Community Support Director	<u>1</u>	\$51,542	\$	51,542
SUBTOTAL	2		\$	89,624
TOTAL URBAN REDEVELOPMENT AND HOUSING	6		\$	339,489
GRAND TOTAL	272		\$	17,365,294

### CITY OF WILKES-BARRE LIQUID FUELS

REVENUE           203-3121-334024-0         PAVED STS ACT 655 - LF GRANT         \$ 1,060,515         \$ 1,100,000           203-3121-361010-0         INTEREST ON TIME DEPOSITS         2,500         500           203-3122-334024-0         SNOW ICE REMOVAL GRANT         60,000         60,000           203-3202-330024-0         STREET CLEANING GRANT         3,500         -           203-3000-253000-0         FUND BALANCE         -         142,000           TOTAL REVENUE           EXPENSES           STREET S           STREETS           203-3121-433057-0         PAVED STS PRINTING - SIGNS         10,000         10,000           203-3121-455015-0         PAVED STS PRINTING - SIGNS         10,000         25,000           203-3121-473001-0         PAVED STS PAVING MATERIAL         25,000         25,000           203-3121-473001-0         PAVED STS MAINTENANCE         30,000         30,000           203-3121-474000-0         PAVED STS MAINTENANCE         30,000         30,000           203-3121-47000-0         PAVED STS MAINTENANCE         30,000         30,000           203-3121-47000-0         PAVED STS TRANSFER TO GENERAL FUND         475,000         400,000           TOTAL	Account Number	Budget Item	2021 Budget	2022 Budget
203-3121-34024-0   PAVED STS ACT 655 - LF GRANT   \$ 1,060,515   \$ 1,100,000   203-3121-361010-0   INTEREST ON TIME DEPOSITS   2,500   50				
203-3121-361010-0   INTEREST ON TIME DEPOSITS   2,500   6,000   203-3125-334024-0   STREET CLEANING GRANT   6,000	REVENUE			
203-3125-334024-0   SNOW ICE REMOVAL GRANT   3,000   -0	203-3121-334024-0	PAVED STS ACT 655 - LF GRANT	\$ 1,060,515	\$ 1,100,000
	203-3121-361010-0	INTEREST ON TIME DEPOSITS	2,500	500
TOTAL REVENUE   FUND BALANCE   142,000   170	203-3125-334024-0	SNOW ICE REMOVAL GRANT	60,000	60,000
	203-3220-334024-0	STREET CLEANING GRANT	3,500	-
EXPENSES  \$TREETS  203-3121-433057-0 PAVED STS ENGINEERING SERVICES \$ 50,000 \$ 25,000 203-3121-455015-0 PAVED STS PRINTING - SIGNS 10,000 10,000 203-3121-455015-0 PAVED STS PAVING MATERIAL 25,000 25,000 203-3121-473001-0 PAVED STS PAVING 25,000 25,000 203-3121-473001-0 PAVED STS PAVING 25,000 25,000 203-3121-473006-0 PAVED STS MAINTENANCE 30,000 30,000 203-3121-474000-0 PAVED STS MAINTENANCE 30,000 10,000 203-3121-49005-0 PAVED STS MAINTENANCE 10,000 10,000 203-3121-49010-0 PAVED STS MAINTENANCE 146,720 200,000 203-3121-490110-0 PAVED STS TRANSFER TO GENERAL FUND 475,000 400,000  **TOTAL STREETS**  **SNOW REMOVAL** 203-3125-461019-0 SNOW ICE REMOVAL CONTROL PRODUCTS 241,150 277,500 203-3125-472000-0 SNOW ICE REMOVAL BUILDINGS - 250,000 203-3125-474080-0 SNOW ICE REMOVAL VEHICLE MAINTENANCE - 20,000 **TOTAL SNOW REMOVAL**  **BRIDGES** 203-3130-433057-0 BRIDGES - ENGINEERING SERVICES - 20,000 **TOTAL BRIDGES**  **STREET CLEANING** 203-3220-474080-0 STREET CLEANING VEHICLE MAINTENANCE - 10,000 **TOTAL STREET CLEANING**  203-3220-474080-0 STREET CLEANING VEHICLE MAINTENANCE - 10,000 **TOTAL STREET CLEANING**  203-3120-43005-0 STREET CLEANING VEHICLE MAINTENANCE - 10,000 **TOTAL STREET CLEANING**  203-3120-43005-0 STREET CLEANING VEHICLE MAINTENANCE - 10,000 **TOTAL STREET CLEANING**  203-3120-474080-0 STREET CLEANING VEHICLE MAINTENANCE - 10,000 **TOTAL STREET CLEANING**  203-3120-474080-0 STREET CLEANING VEHICLE MAINTENANCE - 10,000 **TOTAL STREET CLEANING**  203-3120-474080-0 STREET CLEANING VEHICLE MAINTENANCE - 10,000 **TOTAL STREET CLEANING**  203-3120-474080-0 STREET CLEANING VEHICLE MAINTENANCE - 10,000 **TOTAL STREET CLEANING**  203-3120-474080-0 STREET CLEANING VEHICLE MAINTENANCE - 10,000 **TOTAL STREET CLEANING**  203-3120-474080-0 STREET CLEANING VEHICLE MAINTENANCE - 10,000 **TOTAL STREET CLEANING**  203-3120-474080-0 STREET CLEANING VEHICLE MAINTENANCE - 10,000 **TOTAL STREET CLEANING**  203-3120-474080-0 STREET CLEANING VEHICLE MAINTENANCE - 10,000 **TOTAL STREET CLEANING**  203-3120-474080-0 STREET	203-0000-253000-0	FUND BALANCE		
STREETS   203-3121-433057-0   PAVED STS ENGINEERING SERVICES   \$ 50,000   \$ 25,000   203-3121-455015-0   PAVED STS PRINTING - SIGNS   10,000   10,000   203-3121-461021-0   PAVED STS PRINTING - SIGNS   25,000   25,000   203-3121-473001-0   PAVED STS PAVING   25,000   25,000   203-3121-473001-0   PAVED STS MACHINERY & EQUIPMENT   10,000   30,000   203-3121-47000-0   PAVED STS MACHINERY & EQUIPMENT   10,000   10,000   203-3121-49005-0   PAVED STS MACHINERY & EQUIPMENT   146,720   200,000   203-3121-490010-0   PAVED STS TRANSFER TO GENERAL FUND   475,000   400,000   TOTAL STREETS   771,720   725,000   725,000   771,720   725,000   772,000   777,720   7725,000   7725,000   777,720   7725,000   7725,000   7725,000   7725,000   7725,000   7725,000   7725,000   7725,000   7725,000   7725,000   7725,000   7725,000   7725,000   7725,000   7725,000   7725,000   7725,	TOTAL REVENUE		\$ 1,126,515	\$ 1,302,500
203-3121-433057-0	EXPENSES			
203-3121-455015-0	STREETS			
203-3121-461021-0	203-3121-433057-0	PAVED STS ENGINEERING SERVICES	\$ 50,000	\$ 25,000
203-3121-473001-0	203-3121-455015-0	PAVED STS PRINTING - SIGNS	10,000	10,000
203-3121-473006-0	203-3121-461021-0	PAVED STS PAVING MATERIAL	25,000	25,000
203-3121-474000-0	203-3121-473001-0	PAVED STS PAVING	25,000	25,000
203-3121-490050-0   PAVED STS LEASE PAYMENTS   146,720   200,000	203-3121-473006-0	PAVED STS MAINTENANCE	30,000	30,000
203-3121-490110-0	203-3121-474000-0	PAVED STS MACHINERY & EQUIPMENT	10,000	10,000
SNOW REMOVAL         771,720         725,000           203-3125-461019-0         SNOW ICE REMOVAL CONTROL PRODUCTS         241,150         277,500           203-3125-472000-0         SNOW ICE REMOVAL BUILDINGS         -         250,000           203-3125-474080-0         SNOW ICE REMOVAL VEHICLE MAINTENANCE         -         20,000           TOTAL SNOW REMOVAL         241,150         547,500           BRIDGES         203-3130-433057-0         BRIDGES - ENGINEERING SERVICES         -         20,000           TOTAL BRIDGES         -         20,000           STREET CLEANING         -         20,000           TOTAL STREET CLEANING         -         10,000           OTHER FINANCING USES         -         10,000           COTHER FINANCING USES         -         -         113,645         -           TOTAL OTHER FINANCING USES         -         -         -         -         -	203-3121-490050-0	PAVED STS LEASE PAYMENTS	146,720	200,000
SNOW REMOVAL         203-3125-461019-0       SNOW ICE REMOVAL CONTROL PRODUCTS       241,150       277,500         203-3125-472000-0       SNOW ICE REMOVAL BUILDINGS       -       250,000         203-3125-474080-0       SNOW ICE REMOVAL VEHICLE MAINTENANCE       -       20,000         TOTAL SNOW REMOVAL         BRIDGES         203-3130-433057-0       BRIDGES - ENGINEERING SERVICES       -       20,000         TOTAL BRIDGES       -       20,000         STREET CLEANING         203-3220-474080-0       STREET CLEANING VEHICLE MAINTENANCE       -       10,000         OTHER FINANCING USES         203-7110-490043-0       SERIES 2010 - PENNSYLVANIA INFRASTRUCTURE BANK       113,645       -         TOTAL OTHER FINANCING USES       -       113,645       -	203-3121-490110-0	PAVED STS TRANSFER TO GENERAL FUND	475,000	400,000
203-3125-461019-0       SNOW ICE REMOVAL CONTROL PRODUCTS       241,150       277,500         203-3125-472000-0       SNOW ICE REMOVAL BUILDINGS       -       250,000         203-3125-474080-0       SNOW ICE REMOVAL VEHICLE MAINTENANCE       -       20,000         TOTAL SNOW REMOVAL       241,150       547,500         BRIDGES       -       20,000         TOTAL BRIDGES       -       20,000         STREET CLEANING       -       20,000         STREET CLEANING       -       10,000         TOTAL STREET CLEANING       -       10,000         OTHER FINANCING USES       -       10,000         203-7110-490043-0       SERIES 2010 - PENNSYLVANIA INFRASTRUCTURE BANK       113,645       -         TOTAL OTHER FINANCING USES       -       113,645       -	TOTAL STREETS		771,720	725,000
203-3125-472000-0   SNOW ICE REMOVAL BUILDINGS   -   250,000	SNOW REMOVAL			
203-3125-474080-0   SNOW ICE REMOVAL VEHICLE MAINTENANCE   -   20,000	203-3125-461019-0	SNOW ICE REMOVAL CONTROL PRODUCTS	241,150	277,500
BRIDGES         203-3130-433057-0         BRIDGES - ENGINEERING SERVICES         -         20,000           TOTAL BRIDGES         -         20,000           STREET CLEANING         -         20,000           203-3220-474080-0         STREET CLEANING VEHICLE MAINTENANCE         -         10,000           TOTAL STREET CLEANING         -         10,000           OTHER FINANCING USES         203-7110-490043-0         SERIES 2010 - PENNSYLVANIA INFRASTRUCTURE BANK         113,645         -           TOTAL OTHER FINANCING USES         113,645         -	203-3125-472000-0	SNOW ICE REMOVAL BUILDINGS	-	250,000
BRIDGES           203-3130-433057-0         BRIDGES - ENGINEERING SERVICES         -         20,000           TOTAL BRIDGES         -         20,000           STREET CLEANING           203-3220-474080-0         STREET CLEANING VEHICLE MAINTENANCE         -         10,000           TOTAL STREET CLEANING         -         10,000           OTHER FINANCING USES           203-7110-490043-0         SERIES 2010 - PENNSYLVANIA INFRASTRUCTURE BANK         113,645         -           TOTAL OTHER FINANCING USES         113,645         -	203-3125-474080-0	SNOW ICE REMOVAL VEHICLE MAINTENANCE	-	20,000
203-3130-433057-0       BRIDGES - ENGINEERING SERVICES       -       20,000         STREET CLEANING         203-3220-474080-0       STREET CLEANING VEHICLE MAINTENANCE       -       10,000         TOTAL STREET CLEANING       -       10,000         OTHER FINANCING USES         203-7110-490043-0       SERIES 2010 - PENNSYLVANIA INFRASTRUCTURE BANK       113,645       -         TOTAL OTHER FINANCING USES       113,645       -	TOTAL SNOW REMOVAL		241,150	547,500
TOTAL BRIDGES         -         20,000           STREET CLEANING         -         10,000           203-3220-474080-0         STREET CLEANING VEHICLE MAINTENANCE         -         10,000           TOTAL STREET CLEANING         -         10,000           OTHER FINANCING USES         203-7110-490043-0         SERIES 2010 - PENNSYLVANIA INFRASTRUCTURE BANK         113,645         -           TOTAL OTHER FINANCING USES         113,645         -         -	BRIDGES			
TOTAL BRIDGES         -         20,000           STREET CLEANING         -         10,000           203-3220-474080-0         STREET CLEANING VEHICLE MAINTENANCE         -         10,000           TOTAL STREET CLEANING         -         10,000           OTHER FINANCING USES         203-7110-490043-0         SERIES 2010 - PENNSYLVANIA INFRASTRUCTURE BANK         113,645         -           TOTAL OTHER FINANCING USES         113,645         -         -	203-3130-433057-0	BRIDGES - ENGINEERING SERVICES	-	20,000
203-3220-474080-0         STREET CLEANING VEHICLE MAINTENANCE         -         10,000           TOTAL STREET CLEANING         -         10,000           OTHER FINANCING USES         -         2           203-7110-490043-0         SERIES 2010 - PENNSYLVANIA INFRASTRUCTURE BANK         113,645         -           TOTAL OTHER FINANCING USES         113,645         -	TOTAL BRIDGES			
203-3220-474080-0         STREET CLEANING VEHICLE MAINTENANCE         -         10,000           TOTAL STREET CLEANING         -         10,000           OTHER FINANCING USES         -         2           203-7110-490043-0         SERIES 2010 - PENNSYLVANIA INFRASTRUCTURE BANK         113,645         -           TOTAL OTHER FINANCING USES         113,645         -	STREET CLEANING			
TOTAL STREET CLEANING  OTHER FINANCING USES 203-7110-490043-0 SERIES 2010 - PENNSYLVANIA INFRASTRUCTURE BANK 113,645 - TOTAL OTHER FINANCING USES  113,645 -		STREET CLEANING VEHICLE MAINTENANCE	_	10.000
203-7110-490043-0       SERIES 2010 - PENNSYLVANIA INFRASTRUCTURE BANK       113,645       -         TOTAL OTHER FINANCING USES       113,645       -				
TOTAL OTHER FINANCING USES 113,645 -	OTHER FINANCING USES			
	203-7110-490043-0	SERIES 2010 - PENNSYLVANIA INFRASTRUCTURE BANK	113,645	-
TOTAL EXPENSES \$ 1,126,515 \$ 1,302,500	TOTAL OTHER FINANCING USES		113,645	
	TOTAL EXPENSES		\$ 1,126,515	\$ 1,302,500

### CITY OF WILKES-BARRE KIRBY PARK

Account Number	Budget Item	2021 Budget	<b>2022 Budget</b>
REVENUE			
206-5220-361010-0	KIRBY PARK INTEREST EARNINGS	\$ 250	\$ 100
206-5220-364006-0	KIRBY TRUST DONATION	68,000	84,000
206-5220-391110-0	TRANSFER FROM GENERAL FUND	30,000	-
206-0000-253000-0	FUND BALANCE	=	30,000
TOTAL REVENUE		\$ 98,250	\$ 114,100
EXPENSES			
PROFESSIONAL SERVICES			
206-5220-431010-0	KIRBY PARK CONTRACT SERVICES	\$ 20,000	\$ 20,000
TOTAL PROFESSIONAL SERVICES		20,000	20,000
PROPERTY SERVICES			
206-5220-442001-0	KIRBY PARK CLEANING SERVICES	3,000	3,000
206-5220-443000-0	KIRBY PARK REPAIR & MAINTENANCE SVCS	45,000	60,000
TOTAL PROPERTY SERVICES		48,000	63,000
OTHER PURCHASED SERVICES			
206-5220-453000-0	KIRBY PARK COMMUNICATIONS	500	500
TOTAL OTHER PURCHASED SERVICES		500	500
SUPPLIES & UTILITIES			
206-5220-460010-0	KIRBY PARK OPERATING EXPENSES	10,000	10,000
206-5220-462010-0	KIRBY PARK BUILDING UTILITIES	14,000	14,000
206-5220-462030-0	KIRBY PARK SEWER UTILITIES	750	1,600
206-5220-462031-0	KIRBY PARK PARKS UTILITIES	5,000	5,000
TOTAL SUPPLIES & UTILITIES		29,750	30,600
TOTAL EVERNICES		ć 09.350	Ć 114 100
TOTAL EXPENSES		\$ 98,250	\$ 114,100